

Clinical Anatomy and Operative Procedures as Applied to Head, Neck and Limbs

Taught by surgeons, this highly interactive event featured focus-group workshops and individual demonstrations complemented by an overview of essential theoretical information on surgical anatomy. Delegates were taught the anatomy encountered in common procedures, the placement of incisions and the essential principles of surgery.

The sessions also included the anatomical basis in the assessment and management of patients who had been involved in a variety of major and minor trauma situations. Some examples of the topics covered include: Head and facial injuries, stab / gunshot wounds to the neck, central line insertion, emergency cricothyroidotomy, burns, nerve injuries (including brachial plexus), tendon injuries, fractures of long bones and compartment syndrome.

The workshops used imaginative artwork in identifying important surface anatomy landmarks and the underlying structures on live human models.

Operative anatomy pertinent to the following specialties will be covered:

- Ear, Nose and Throat Surgery
- Head and Neck Surgery
- Maxillofacial Surgery
- Trauma and Orthopaedics
- Plastic Surgery
- Hand Surgery



Course Information

Course date: 12th March 2016

Venue: Chancellor's Building

University of Edinburgh

Attendance: 43 Delegates

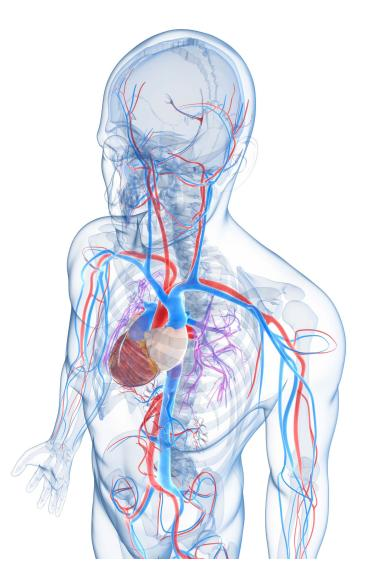
Aimed at: Medical Students

Foundation Year Doctors

Faculty: Surgeons

Course fee: Student £8.50

Doctors £13.50

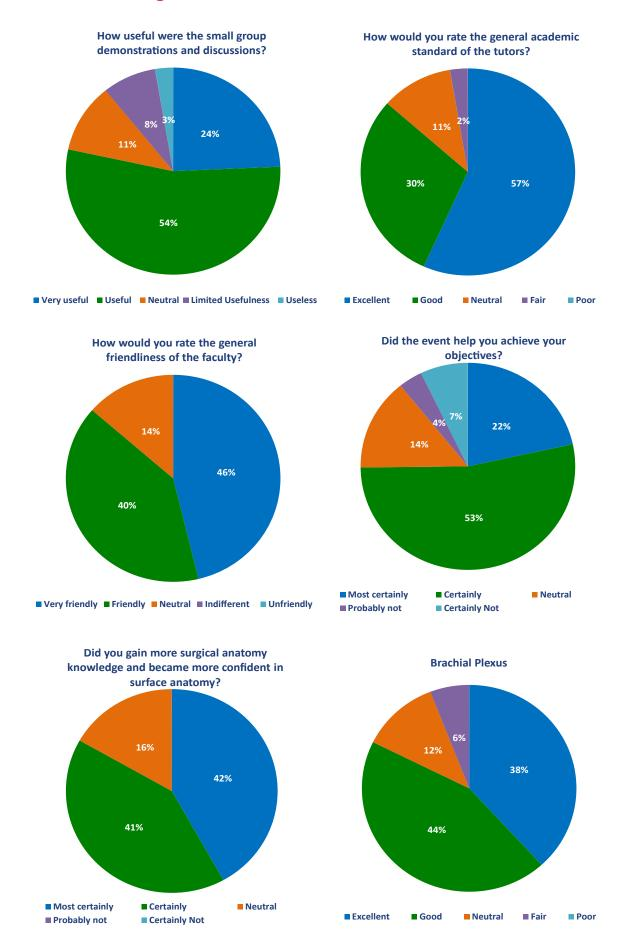


Course Programme

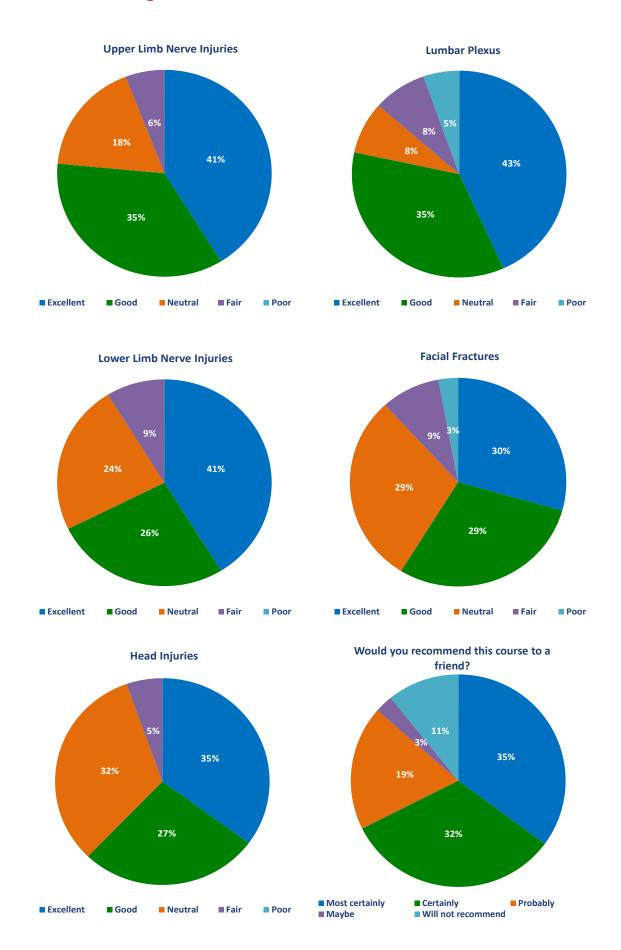
1345 - 1400	Registration
1400 - 1415	Welcome and Introduction
1415 - 1500	Session 1:
	Orthopaedic Surgery
	• Lower Limb
	• Upper Limb
	• Spine
1500 - 1530	Session 2:
	Trauma
	• Lower Limb including Fracture Neck of Femur
	• Upper Limb
	• Pelvis
	Head Injuries

1530 - 1545	Break for refreshments
1545 - 1645	Session 3:
	Plastic Surgery
	Hand Surgery
	Burns
1645 - 1730	Session 4:
	Ear, Nose and Throat Surgery
	Head and Neck Surgery
	Maxillofacial Surgery
1730 - 1745	Summary, Feedback and End of Course

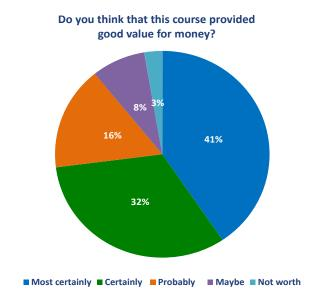
Overall Teaching Feedback



Overall Teaching Feedback



Overall Teaching Feedback



Individual Comments

Well worth my time and absolutely useful in refreshing some important anatomy knowledge.
YM University of Aberdeen, UM
Very good tutorial.
JQ Southern General Hospital, Glasgow, UK
Well organised.
MV Dumfries and Galloway Royal Infirmary, Dumfries, UK
The course was fantastic. I would argue that a lot of course material was covered and this made some parts less organised as it was difficult to keep to time. Otherwise this was great revision and a great way to learn. Thank you.
FF University of Dundee, UP
Good course.
KE University of Edinburgh, Ur
I really enjoyed the course. It was a useful revision, overall, I would rate it as highly successful.
AE University of Dundee, UP
Tutors with great knowledge.
Ninewells Hospital, Dundee, Uk It was a great course.
AT University of Dundee, UP
Excellent teaching. Clear visualisation of anatomy.
KY University of Dundee, Uk

Individual Comments

Teachers were very good. Very knowledgeable and friendly. ML University of Edinburgh, UK Fun and insightful session. JY University of Glasgow, UK The course was definitely worth my time. GJ University of Dundee, UK It was very useful **KV** University of Dundee, UK The course seemed to be well run and packed with content. The small group discussions were worth it. FK University of Dundee, UK Overall an excellent course which I would definitely recommend to my peers. SM University of Edinburgh, UK Definitely worth my time, was good going over several aspects of the body. Good revision for exams. **ES** University of Dundee, UK The tutors were very helpful and knowledgeable when asked question/when they were explaining. CM University of Edinburgh, UK I thought the organisation of the event throughout the course was well-planned and any unforeseen circumstances were handled flexibly. Overall it's pretty good.

Well organised.

FL Southern General Hospital, Glasgow, UK

University of Dundee, UK

CC

Individual Comments Great day! CR University of Edinburgh, UK A very well organised. **HP** University of Dundee, UK Knowledgeable and friendly tutors. Teaching content is relevant and appropriate for current level of knowledge. MA University of Dundee, UK Overall very good. FJ University of Edinburgh, UK The organisation of the course was good and the tutors clearly had very good knowledge. The exam session at the end was beneficial. KK University of Edinburgh, UK Good course. **RB** Darlington Memorial Hospital, Darlington, UK Excellent tutor knowledge and interactive teaching sessions!

JR

University of Edinburgh, UK

The course was well structured and useful. The attempts made to accommodate students who had not done MSK (particularly in the afternoon session) were particularly appreciated.

AX

University of Dundee, UK

It was obvious that the course tutors were very knowledgeable and I do think that the knowledge you tried to impart onto us was relevant and useful.

AP

University of Edinburgh, UK

Individual Comments

It was a good taster session for first years.

RA

Wythenshawe Hospital, Manchester, UK



Doctors Academy is a UK-based International Non-Profit Organisation comprising of doctors, dentists and scientists that undertakes a diverse range of educational activities globally. The aim of the Academy is to disseminate information and exchange medical knowledge between professionals from diverse backgrounds working in a variety of healthcare settings. This is achieved by the provision of a number of attendance courses, publishing house, online resources and international events/ competitions.

Courses (a selection):

Undergraduate:

- Final Year Medicine and Surgical Revision Courses
- Training the Clinical Anatomy Trainer
- Clinical Anatomy as Applied to Trauma and Emergency Medicine
- Surgical Anatomy of Important Operative Procedures
- Future Surgeons: Key Skills (RCSEd delivered)
- Structured Introduction to Surgical Skills

Postgraduate:

- MRCS Part A
- MRCEM Part A
- MRCS Part B OSCE
- DOHNS: Intensive Revision & OSCE
- Intercollegiate Basic Surgical Skills (RCSEd delivered)
- MRCP PACES Part 2
- FRCS (General Surgery) Exit Exam
- Cadaveric Ultrasound-Guided Musculoskeletal Intervention Course
- Ultrasound-Assisted Botulinum Toxin Injection for Neuromuscular Disorders
- Live Advanced Laparoscopic Colorectal Course



Forthcoming key events:

- International Medical Summer School Manchester, 31st July to 4th August 2017
- International Academic and Research Conference Manchester, 5th August 2017
- World University Anatomy Challenge Manchester, 4th August 2017

Publications



publications.doctorsacademy.org

World Journal of Medical Education & Research

Peer-reviewed academic journal with ISSN.

No fee to view, read and download articles No subscription charges No submission fees No manuscript processing fee No publishing fee No cost to read, write or publish!

wjmer.co.uk

Online Revision Resources

DoctorExams consists of 1000s of questions with detailed explanations in MCQ, EMQ, SBA and SAQ formats. Questions are written by the Doctors Academy group of experienced clinicians and clinical academics, with mock exams and feedback on performance included to aid a candidate's focused revision of topics. Based on past exams, these questions are carefully crafted to suit the requirements of undergraduate students & postgraduate trainees undertaking relevant speciality exams.

Resources for:

- Medical Students

- General Surgery Exams

- Dental Students

- Plastic Surgery Exams

- International Entrance Exams

- DOHNS Exams

- MRCS Exams

www.doctorexams.co.uk

www.doctorsacademy.org