

Extended Focused Assessment by Sonography for Trauma (e-FAST) Course (MUSEC)

Feedback - August 2017

www.doctorsacademy.org

Extended Focused Assessment by Sonography for Trauma (e-FAST) Course (MUSEC)

This practical 'hands-on' course was intended for all healthcare professionals involved in the management of patients in an acute care, emergency and trauma setting. There was a high tutor-to-delegate ratio, enabling attendees to gain full benefit. This highly interactive half-day course consisted of modules and simulated cases, with two thirds of the time spent training on simulated patients, as well as a preliminary theoretical part on an e-learning platform. Evaluation includes e-learning modules, hands-on assessment and MCQs.

The course was aimed specifically at junior doctors who are interested in trauma, emergency medicine, surgery or anaesthetics, and who play an integral part in trauma calls. It is envisaged that this course will teach trainees how to use the specific ultrasound machines and probes, and provide practical exposure to the use of ultrasound as a diagnostic tool in the acute emergency setting.

Attendees received theoretical pre-course material on the e-learning platform that explains the background theory and physics of the ultrasound machine. The pre-course material amounted to a total of 2 hours. The practical workshop included identification of free fluid in the abdomen, pneumothorax, haemothorax, and pericardial effusion with the use of ultrasonography.

Course InformationCourse date:5th august 2017Venue:University Place,
University of Manchester,
University of Manchester,
United KingdomAttendance:19 DelegatesCourse fee:£100.00

Aim of Course:


Provide delegates with an understanding of the use of ultrasound as a diagnostic and decision making tool.

Help attendees to identify acute pathology, such as free fluid in the abdomen, pneumothorax, haemothorax, and pericardial effusion.

Empower delegates working in the emergency care setting to familiarise themselves with the ultrasound machine, to achieve good views, and to aid diagnosis.

Target Audience:

Specialist Registrars in General Surgery Specialist Registrars in Trauma Surgery Specialist Registrars in Emergency Medicine Core Trainees in any of the Surgical Disciplines Foundation Doctors (Year 1 and Year 2)



Course Programme

1300 - 1315	Registration
1315 - 1330	Welcome and Presentation
1330 - 1345	Case Scenario
1345 - 1405	Revision of Knobology & Image Orientation
1405 - 1435	E-FAST
1435 - 1450	Case Scenarios
1450 - 1505	Break
1505 - 1730	Hands-On Session. Practical session for delegates to familiarise themselves with the ultrasound machine and achieve good views to make a diagnosis
1730 - 1745	Test
1745	Revision of the Test & Closing Remarks

Faculty

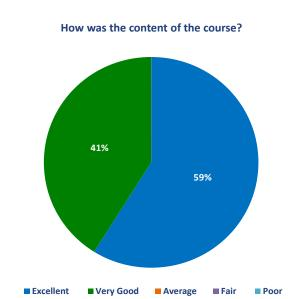
Mr Alan Biloslavo, MD, FACS General Surgery Department Cattinara Hospital, Trieste, Italy

Mr Luca Ponchietti, FEBS, EBSQ-C Consultant General Surgeon Emergency Surgery Lead Milton Keynes Hospital NHS Foundation Trust

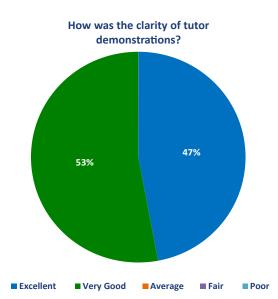
Mr Mauro Zago, HonFEBS, EmSurg Head of Minimally Invasive Surgery Unit Policlinico San Pietro, Ponte San Pietro (BG), Italy

Mr Mihai Paduraru, PhD, MSc Consultant General Surgeon Emergency Surgery Milton Keynes Hospital NHS Foundation Trust

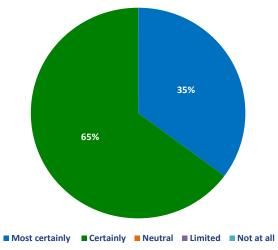
Miss Yan Mei Goh, MBChB, PGCE Dip Clin Ed, MRCS Speciality Registrar in General Surgery Milton Keynes University Hospital Oxford Deanery



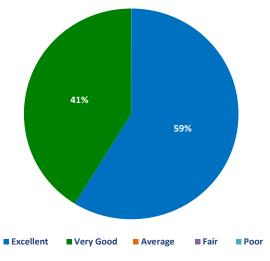
Overall Teaching Feedback

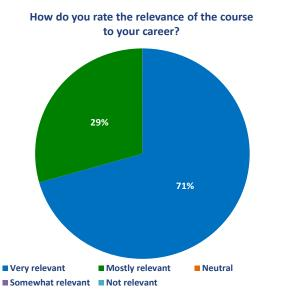


Did you get sufficient opportunity to practice on the volunteer using ultrasound?

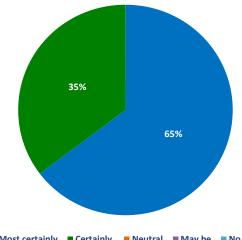


How would you rate the general academic standard of the tutors?





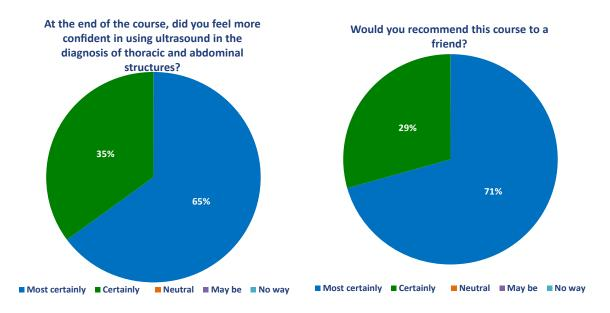
Did the course meet your objectives?



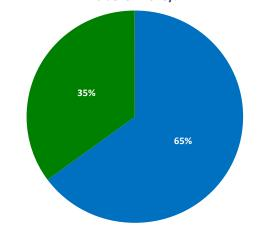
Most certainly Certainly Neutral May be No way

www.doctorsacademy.org





Do you think this course provided good value for money?



[■] Most certainly ■ Certainly ■ Neutral ■ Yes, I think so ■ No way

Individual Comments

Everything was great, fun and educational.

IG Charles University Prague

Good emphasis on practical, hands on experience with ultrasound and the volunteers in the course.

MR Friarage Hospital, Northallerton

Great course!

L K Medical University of Vienna

The doctors teaching the course were always available to clarify any query we might have had. They explained the contents of the course in a clear and organized manner. The final test is a good evaluator of the knowledge obtained during the session. Overall, I think the eFAST ultrasound course is essential to every doctor in most specializations.

MC Masaryk University, Czech Republic

The tutors explained everything clearly, and we had several opportunities to test our skill. Thank you!

TS Masaryk University, Czech Republic

Very good organisation.

AO Darent Valley Hospital, Dartford

Perfect workshop, enough tutors.

J H Ghent University

Great course, great demonstrations.

T B Royal Preston Hospital, Preston

It was a very good value for money. A very useful course.

M H Trust Grade Doctor

6

Individual Comments

Good.

M Y Milton Keynes General Hospital, Milton Keynes

It was very useful both theoretical and practical. It was a wonderful opportunity to try to use Eco FAST.

A P University of Turin

A wonderful experience overall.

S M University of Exeter



Doctors Academy is a UK-based International Non-Profit Organisation comprising of doctors, dentists and scientists that undertakes a diverse range of educational activities globally. The aim of the Academy is to disseminate information and exchange medical knowledge between professionals from diverse backgrounds working in a variety of healthcare settings. This is achieved by the provision of a number of attendance courses, publishing house, online resources and international events/ competitions.

Courses (a selection):

Undergraduate:

- Final Year Medicine and Surgical Revision Courses
- Training the Clinical Anatomy Trainer
- Clinical Anatomy as Applied to Trauma and Emergency Medicine
- Surgical Anatomy of Important Operative Procedures
- Future Surgeons: Key Skills (RCSEd delivered)
- Structured Introduction to Surgical Skills

Postgraduate:

- MRCS Part A
- MRCEM Part A
- MRCS Part B OSCE
- DOHNS: Intensive Revision & OSCE
- Intercollegiate Basic Surgical Skills (RCSEd delivered)
- MRCP PACES Part 2
- FRCS (General Surgery) Exit Exam
- Cadaveric Ultrasound-Guided Musculoskeletal Intervention Course
- Ultrasound-Assisted Botulinum Toxin Injection for Neuromuscular Disorders
- Live Advanced Laparoscopic Colorectal Course



Forthcoming key events:

- International Medical Summer School Manchester, 6th to 10th August 2018
- International Academic and Research Conference Manchester, 11th August 2018
- World University Anatomy Challenge Manchester, 9th and 10th August 2018

Publications





publications.doctorsacademy.org

World Journal of Medical Education & Research



Peer-reviewed academic journal with ISSN.

No fee to view, read and download articles No subscription charges No submission fees No manuscript processing fee No publishing fee No cost to read, write or publish!

wjmer.co.uk

Online Revision Resources

DoctorExams consists of 1000s of questions with detailed explanations in MCQ, EMQ, SBA and SAQ formats. Questions are written by the Doctors Academy group of experienced clinicians and clinical academics, with mock exams and feedback on performance included to aid a candidate's focused revision of topics. Based on past exams, these questions are carefully crafted to suit the requirements of undergraduate students & postgraduate trainees undertaking relevant speciality exams.

Resources for:

- General Surgery Exams
- Dental Students

- Medical Students

- Plastic Surgery Exams
 DOHNS Exams
- International Entrance Exams
- MRCS Exams

www.doctorexams.co.uk

www.doctorsacademy.org