



West-Midlands Suturing Skills
Course and Competition for
Undergraduate Medical Students



Feedback - March 2017

West - Midlands Suturing Skills Course and Competition for Undergraduate Medical Students

This one-day course was specifically aimed at providing medical students in their pre-clinical and clinical years with a structured programme to learn basic surgical skills that are common to all surgical practices.

The course used animal tissue to teach participants the basic suturing skills expected at the level of an undergraduate medical student.

Course Information

Course date: 25th March 2017

Venue: Keele University School of

Nursing & Midwifery, Keele University

Attendance: 39 Delegates

Aimed at: Medical Students

Course fee: £10.00

Features & Highlights:

- o Tutored and supervised by Consultant Surgeons and trainees from various disciplines.
- o Practical course with a high tutor-to-participant ratio.
- o Delivered using a series of tutor demonstrations and hands-on sessions where participants worked on animal tissue.
- o An ideal course for students intending to learn new skills or improve their existing skills.
- o Participants received a certificate upon completion of the course.



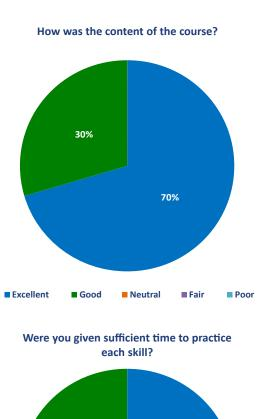
Course Programme

1000 - 1015	Arrival - registration
1015 - 1030	Introduction to the day and Suturing Tips - Mr. Rajagopalan (Consultant vascular
	surgeon, Honorary Vice-President of Keele Surgical Society)
1035 - 1130	Introduction to suturing-safe handling of suturing materials; simple interrupted suture
1140 - 1230	Vertical and Horizontal mattress sutures + continuous

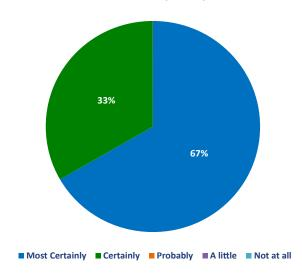
1230 - 1315	Lunch
1315 - 1400	Practice of all techniques
1400 - 1415	Introduction to the competition – Professor Kirby (UHNM Dean, President Elect -
	British Association of Surgical Oncologists)
1415 - 1530	Competition (To include: interrupted, continuous, mattress sutures and a knot tying
	station

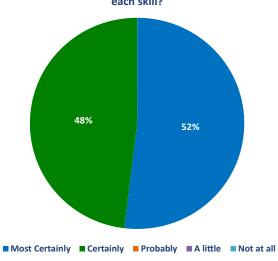
1530 - 1600	Break (Judging)
1600 - 1615	Presentation of prizes, and closing

Overall Course Feedback

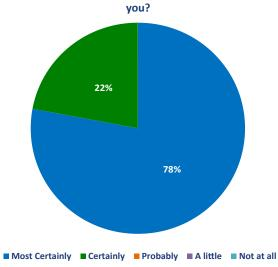




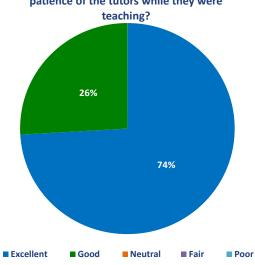




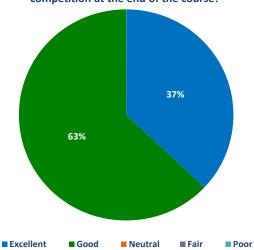
Were there sufficient tutors to supervise



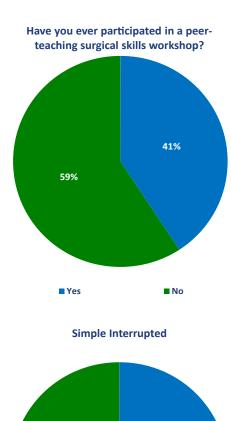
How would you rate the enthusiasm and patience of the tutors while they were

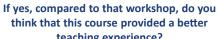


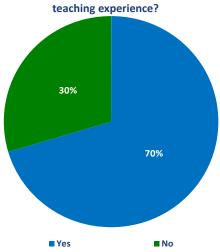
How did you find the usefulness of the competition at the end of the course?

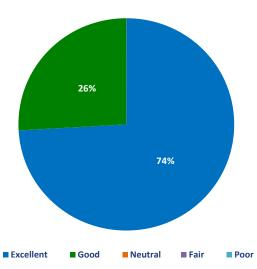


Overall Course Feedback

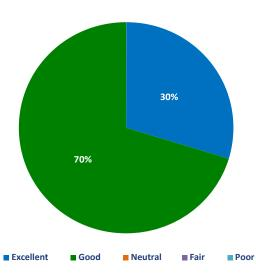




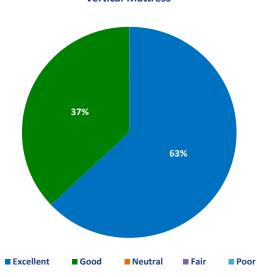




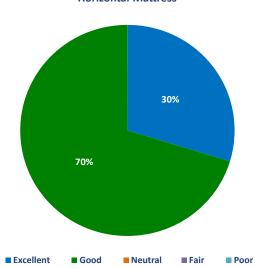
Simple Continuous



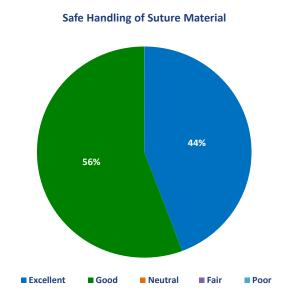
Vertical Mattress

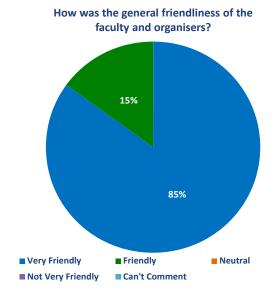


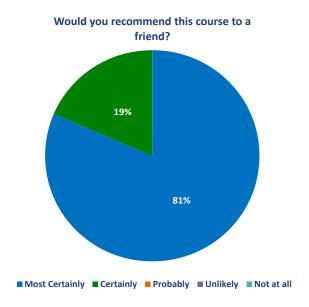
Horizontal Mattress

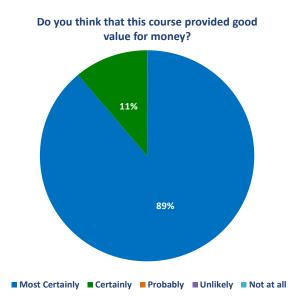


Overall Course Feedback









Individual Comments

Very good, useful and concise.	
	VE Keele University
Very good.	
	LM Keele University
Very good.	
	ZJ Keele University
The course was great with individual guidance and the opportunity to practice at our over	wn pace.
	MM Keele University
Very well run, good teaching.	
	GW Keele University
Very well organised. Idea of feedback forms for students was great.	
	MH Keele University
Teaching was very good.	
	KH Keele University
Great organisation, brilliant teaching, fun course.	
	MR Keele University
It was organised to a very high level and gave a great impression of the surgical societ	ty.
	EV Keele University
The course was very well organised, the instructors were supportive, the venue was very	ery comfortable.
	MV

Keele University

Individual Comments

Polite, efficient, organised.	
	SM Keele University
I liked that we went straight into the skills and practical sessions.	
	EM Keele University
Good organisation with a high level of professional teaching.	
	AM Keele University
Very good.	
	KO Keele University
Very professional and well organised.	
	SB Keele University
Very well organised and worthwhile course. Trotter however was more like real skin a practice on.	and thus useful to
	MS Keele University
I thought the day was well organised and all staff were very enthusiastic	
	AM Keele University
Very friendly and you could tell a lot of time and effort was put into the day.	
	VB Keele University
I thought that overall the organisation and teaching was outstanding and of a very high	n standard.
	CP Keele University

Individual Comments

Well organised.	
Keel	CM e <i>University</i>
It was all very good.	
Keel	RE e University
Very well organised.	
Keel	JA e <i>University</i>
I thought it was very enjoyable. It was nice to be together with a group of like-minded enthus. The competition aspect of it made it competitive and gave everybody motivation to learn.	iastic peers.
Keel	JS e University
The day was good value for money. I learnt a lot and it was great to talk to surgeons and the	eir career.
Keel	MP e <i>University</i>



Doctors Academy is a UK-based International Non-Profit Organisation comprising of doctors, dentists and scientists that undertakes a diverse range of educational activities globally. The aim of the Academy is to disseminate information and exchange medical knowledge between professionals from diverse backgrounds working in a variety of healthcare settings. This is achieved by the provision of a number of attendance courses, publishing house, online resources and international events/ competitions.

Courses (a selection):

Undergraduate:

- Final Year Medicine and Surgical Revision Courses
- Training the Clinical Anatomy Trainer
- Clinical Anatomy as Applied to Trauma and Emergency Medicine
- Surgical Anatomy of Important Operative Procedures
- Future Surgeons: Key Skills (RCSEd delivered)
- Structured Introduction to Surgical Skills

Postgraduate:

- MRCS Part A
- MRCEM Part A
- MRCS Part B OSCE
- DOHNS: Intensive Revision & OSCE
- Intercollegiate Basic Surgical Skills (RCSEd delivered)
- MRCP PACES Part 2
- FRCS (General Surgery) Exit Exam
- Cadaveric Ultrasound-Guided Musculoskeletal Intervention Course
- Ultrasound-Assisted Botulinum Toxin Injection for Neuromuscular Disorders
- Live Advanced Laparoscopic Colorectal Course



Forthcoming key events:

- International Medical Summer School Manchester, 31st July to 4th August 2017
- International Academic and Research Conference Manchester, 5th August 2017
- World University Anatomy Challenge Manchester, 4th August 2017

Publications



publications.doctorsacademy.org

World Journal of Medical Education & Research

Peer-reviewed academic journal with ISSN.

No fee to view, read and download articles No subscription charges No submission fees No manuscript processing fee No publishing fee No cost to read, write or publish!

wjmer.co.uk

Online Revision Resources

DoctorExams consists of 1000s of questions with detailed explanations in MCQ, EMQ, SBA and SAQ formats. Questions are written by the Doctors Academy group of experienced clinicians and clinical academics, with mock exams and feedback on performance included to aid a candidate's focused revision of topics. Based on past exams, these questions are carefully crafted to suit the requirements of undergraduate students & postgraduate trainees undertaking relevant speciality exams.

Resources for:

- Medical Students

- General Surgery Exams

- Dental Students

- Plastic Surgery Exams

- International Entrance Exams

- DOHNS Exams

- MRCS Exams

www.doctorexams.co.uk

www.doctorsacademy.org