



Cardiff Cadaveric Ultrasound-Guided Musculoskeletal Intervention Course (CCUMIC)

This unique two-day 'hands-on' course allows participants to perform ultrasound-guided musculoskeletal interventional procedures on unembalmed freeze-preserved cadavers whilst under the direct supervision of Consultant Musculoskeletal Interventional Radiologists.

With a high tutor-to-participant ratio, this practical course was delivered in small groups using a series of tutor demonstrations whereby participants undertake various interventional procedures on cadavers to simulate clinical practice.

Practical sessions included injection of joints and surrounding soft tissue structures, and techniques such as dry needling and biopsies. The indications and contraindications for musculoskeletal interventions, and the role of pertinent drugs including potential complications was also discussed. Use of a simulated patient was used to convey pertinent anatomy with emphasis on 'positioning of the patient' when undertaking various interventional procedures. A following workshop at the end of the course then provided participants with an opportunity to consolidate on their particular area of interest and freely interact with tutors to gain further insight.

Course Information

Course date: 11th and 12th June 2013

Venue: Welsh Centre For Anatomical Education, University of Cardiff

Attendance: 9 Delegates

Aimed at: - Consultants

Speciality TraineesRegistrar Level DoctorsSpecialist Allied Health

Professionals

(Radiology / Orthopaedics / Rheumatology)

Course fee: £695.00

Attendance entitles participants to:

13 CPD points from the Royal College of Radiologists.

1.5 credits from the European Society of Musculoskeletal Radiologists (ESSR) and is accredited towards the ESSR diploma.

Objectives of Course:

- Understand the basic principles of ultrasound-guided musculoskeletal procedures.
- Understand the indications, contraindications and potential risks of interventional procedures.
- Practice various ultrasound-guided interventional procedures on unembalmed freeze-preserved cadavers.



Course Programme - Day One

1700 - 1715

0900 - 0930	Registration & Welcome	
0930 - 1000	Introduction to MSK Intervention	
	 Ultrasound interventional techniques Indications & contraindications for interventional procedures Consent 	
1000 - 1300	Cadaveric Workshop - Ultrasound-guided intervention, practical sessions	
Group A	Shoulder - Part 1 (Anterior approach glena-humeral joint injection, Barbotage, Subacromial, Biceps tendon sheath & ACJ injections)	
Group B	Foot & Ankle - Part 1 (Intra articular ankle & small joint injections, Morton's Neuroma, Plantar fascia, Tendon sheath & Sinus tarsi injection)	
1130 - 1150	Break for Refreshments	
1150 - 1300	Cadaveric Workshop - Ultrasound-guided intervention, practical sessions	
Group A	Shoulder - Part 2 (Anterior approach glena-humeral joint injection, Barbotage, Subacromial, Biceps tendon sheath & ACJ injections)	
Group B	Foot & Ankle - Part 2 (Intra articular ankle & small joint injections, Morton's Neuroma, Plantar fascia, Tendon sheath & Sinus tarsi injection)	
1300 - 1400	Lunch	
1400 - 1700	Cadaveric Workshop - Ultrasound-guided intervention, practical sessions	
Group A	Elbow, Wrist & Hand - Session 1 (Intra-articular & tendon sheath injections, Injection & dry needling for medial & lateral epicondylitis)	
Group B	Groin, Hip & Knee - Session 1 (Intra-articular injections, Pubic symphysis, Adductor origin, Trochanteric & psoas bursa injection, Dry needling & Patellar Tendon)	
1530 - 1550	Break for Refreshments	
1530 - 1700	Prone Scanning; Posterior approach GHJ Injection, Ischial tuberosity injection, Achilles tendon hydrodissection (with swabbing between groups)	

Summary & End of Day One

Course Programme - Day Two

0815 - 0830	Registration & Coffee
0830 - 0900	Discussion on
	- Drugs, its indication & potential complications
0900 - 1200	Cadaveric Workshop - Ultrasound-guided intervention, practical sessions
Group A	Foot & Ankle - Part 1 (Intra articular ankle & small joint injections, Morton's Neuroma, Plantar fascia, Tendon sheath & Sinus tarsi injection)
Group B	Shoulder - Part 1 (Anterior approach glena-humeral joint injection, Barbotage, Subacromial, Biceps tendon sheath & ACJ injections)

1030 - 1050	Break for refreshments
1050 - 1210	Cadaveric Workshop - Ultrasound-guided intervention, practical sessions
Group A	Foot & Ankle - Part 2 (Intra articular ankle & small joint injections, Morton's Neuroma, Plantar fascia, Tendon sheath & Sinus tarsi injection)
Group B	Shoulder - Part 2 (Anterior approach glena-humeral joint injection, Barbotage, Subacromial, Biceps tendon sheath & ACJ injections)

1210 - 1245	Lunch
1240 - 1500	Cadaveric Workshop - Ultrasound-guided intervention, practical sessions
Group A	Groin, Hip & Knee - Session 2 (Intra-articular injections, Pubic symphysis, Adductor origin, Trochanteric & psoas bursa injection, Dry needling & Patellar Tendon)
Group B	Elbow, Wrist & Hand - Session 2 (Intra-articular & tendon sheath injections, Injection & dry needling for medial & lateral epicondylitis)
1430 - 1500	Biopsy
1500 - 1530	Patient positioning

Faculty List

Dr Ramakrishna Kishore, MBBS, MRCS, FRCR

Course Director
Consultant Musculoskeletal Radiologist
University Hospital of Wales, Cardiff

Dr Peter Mullaney, BMed Sci, BMBS, MRCS, FRCR

Consultant Musculoskeletal Radiologist University Hospital of Wales, Cardiff

Dr Vineet Bhat, MBBS, MRCS, FRCR

Consultant Musculoskeletal Radiologist University Hospital of Wales, Cardiff

Dr Sridhar Kamath, MBBS, MD, MRCP, FRCR

Consultant Musculoskeletal Radiologist University Hospital of Wales, Cardiff

Dr Kausik Mukherjee, MBBS, FRCS, FRCR

Consultant Musculoskeletal Radiologist University Hospital of Wales, Cardiff

Dr Ramy M Mansour, MB ChB, MSc FRCR

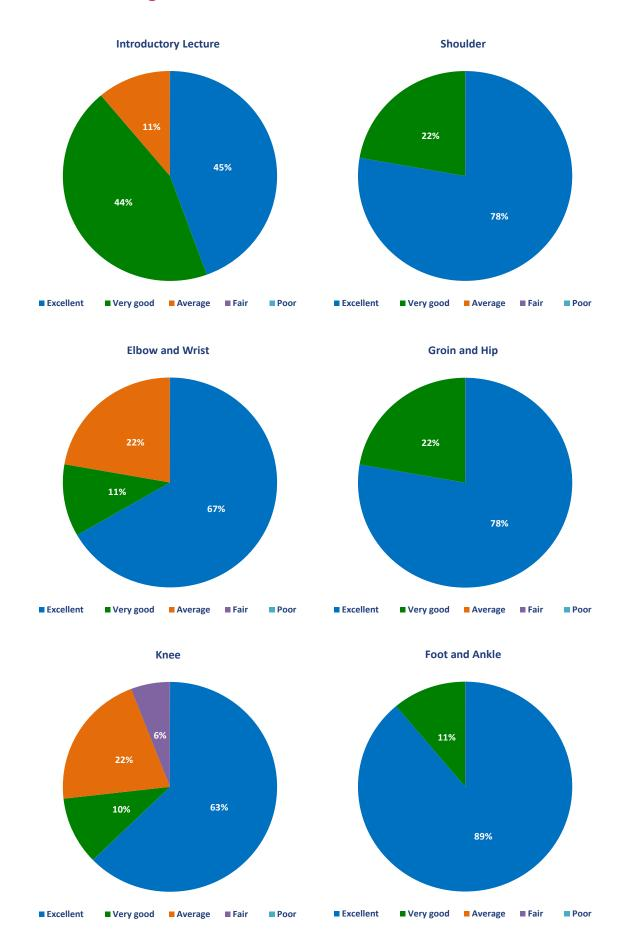
Consultant Musculoskeletal Radiologist Nuffield Orthopaedic Centre Oxford University Hospital NHS Trust

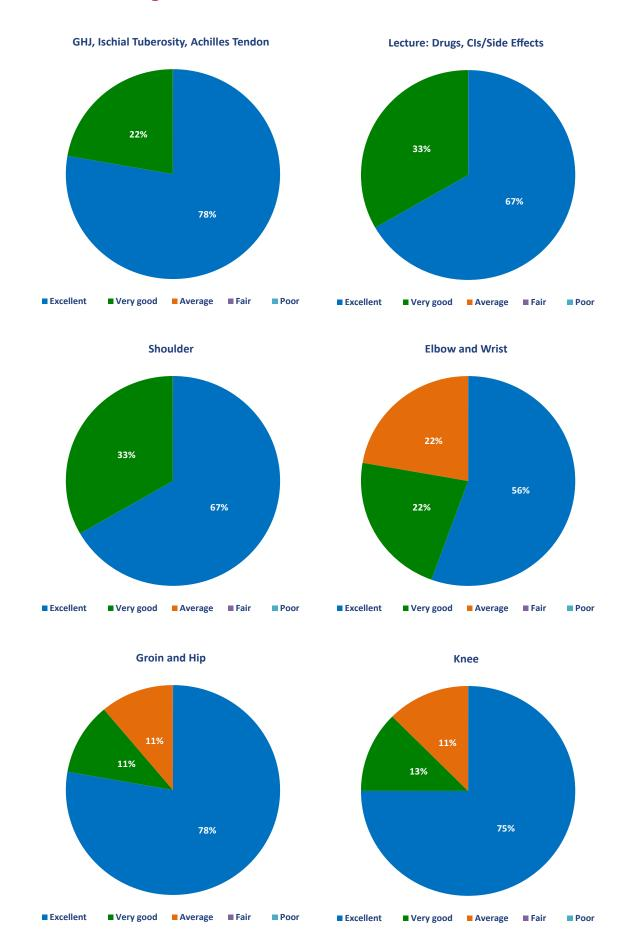
Dr Kathleen Lyons, MB BCh, BAO, FRCR

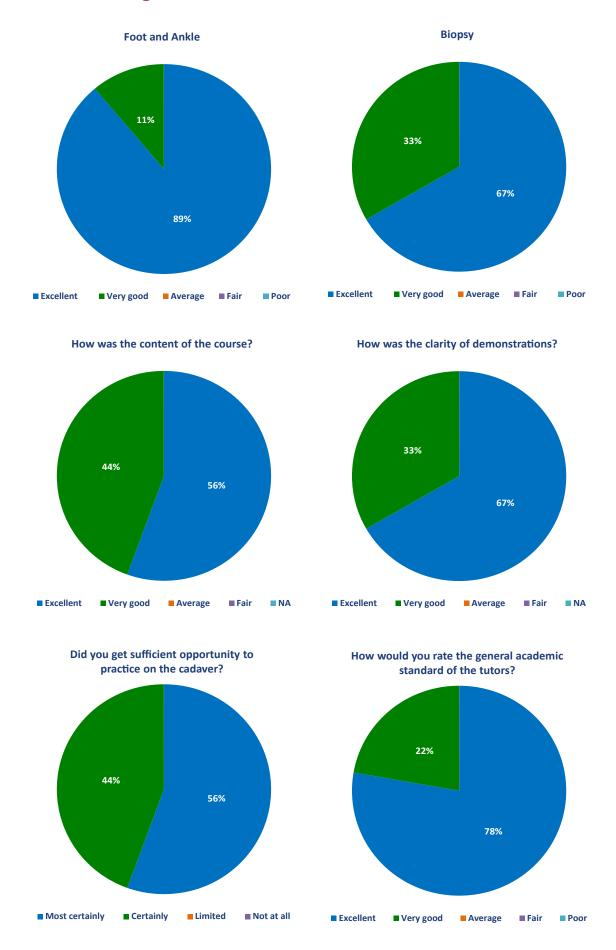
Consultant Musculoskeletal Radiologist University Hospital of Wales, Cardiff

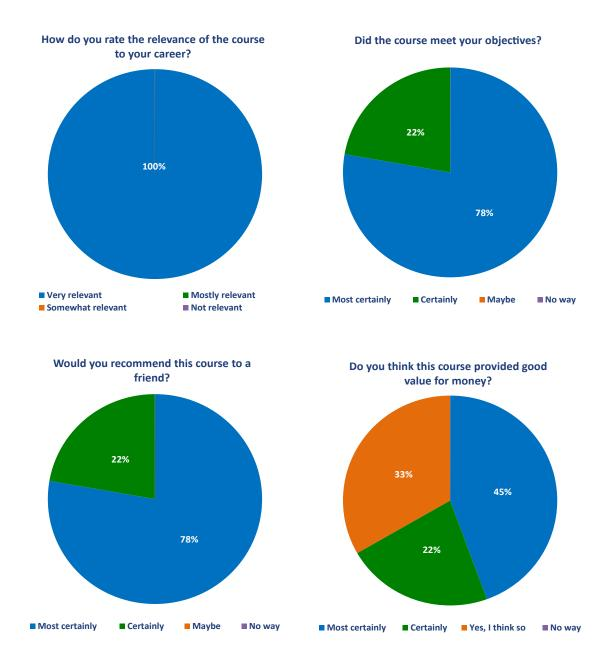












Individual Comments

Excellent course, very proffesional, informative and well organised. Small groups allowed opportunity to get hands on experience and discuss different teaching with the tutor and other members, lecture on drugs side effects was also excellent and would may be benefit from being a bit longer.

Exceptionally well organised. Very good facilitators. Small group of facilitate ratio was very useful for hands-on-course. Should try to advertise the course better. Will however definitely recommend the course to other trainees.

MJ

James Cook University Hospital, Middlesbrough

Very good course. Great faculty. Will recomment to other.

Feedback: Email with details should be sent earlier. Map would have been helpful.

Well organised. As new to real practice as you can set Cadaver still a little frozen on first day timing. (Not sure if course dinner is mentioned on the website prior to the final invoice)

Good first course. Covered a lot and given me confidence and a good foundation to build on. Course went to time, lectures minimal and relevant. Good food. Atleast one additional Cadaver for the group memebrs we had would be excellent. A consensus list of injection doses and volumes to take home.

HI

Royal Blackburn Hospital, Blackburn

Very talented and productive/instructive tutors. Generally satisfied with the course. I would like to have an assessment feedback.

On hand Cadaveric experience in a small group was amazing. Distance(can help as cardiff is off centered) was only little criticism.



Doctors Academy is an UK-based International Non-Profit Organisation comprising of doctors, dentists and scientists that undertakes a diverse range of educational activities globally. The aim of the Academy is to disseminate information and exchange medical knowledge between professionals from diverse backgrounds working in a variety of healthcare settings. This is achieved by the provision of a number of attendance courses, publishing house, online resources and international events/ competitions.

Courses (a selection):

Undergraduate:

- Final Year Medicine and Surgical Revision Courses
- Training the Clinical Anatomy Trainer
- Clinical Anatomy as Applied to Trauma and Emergency Medicine
- Surgical Anatomy of Important Operative Procedures
- Future Surgeons: Key Skills (RCSEd delivered)
- Structured Introduction to Surgical Skills

Postgraduate:

- MRCS Part A
- MRCEM Part A
- MRCS Part B OSCE
- DOHNS: Intensive Revision & OSCE
- Intercollegiate Basic Surgical Skills (RCSEd delivered)
- MRCP PACES Part 2
- FRCS (General Surgery) Exit Exam
- Cadaveric Ultrasound-Guided Musculoskeletal Intervention Course
- Ultrasound-Assisted Botulinum Toxin Injection for Neuromuscular Disorders
- Live Advanced Laparoscopic Colorectal Course



Forthcoming key events:

- International Medical Summer School Manchester, 1st - 5th August 2016
- International Academic and Research Conference Manchester, 6th August 2016
- World University Anatomy Challenge Manchester, 5th August 2016

Publications



publications.doctorsacademy.org

World Journal of Medical Education & Research

Peer-reviewed academic journal with ISSN.

No fee to view, read and download articles No subscription charges No submission fees No manuscript processing fee No publishing fee No cost to read, write or publish!

wjmer.co.uk

Online Revision Resources

DoctorExams consists of 1000s of questions with detailed explanations in MCQ, EMQ, SBA and SAQ formats. Questions are written by the Doctors Academy group of experienced clinicians and clinical academics, with mock exams and feedback on performance included to aid a candidate's focused revision of topics. Based on past exams, these questions are carefully crafted to suit the requirements of undergraduate students & postgraduate trainees undertaking relevant speciality exams.

Resources for:

- Medical Students

- General Surgery Exams

- Dental Students

- Plastic Surgery Exams

- International Entrance Exams

- DOHNS Exams

- MRCS Exams

www.doctorexams.co.uk

www.doctorsacademy.org