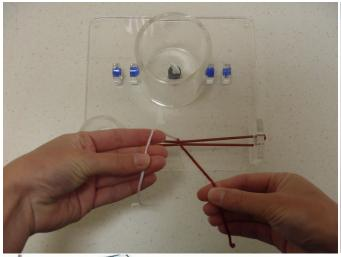




Cardiff MRCS OSCE course: Clinical and Procedural skills

24th April 2014

Multi Professional Education Centre, Princess of Wales Hospital, Bridgend, Wales







FEEDBACK

We are pleased to acknowledge the support of the following groups/institutions:





Cardiff MRCS OSCE course: Clinical and Procedural skills

24th April 2014

Multi Professional Education Centre, Princess of Wales Hospital, Bridgend, Wales

In the MRCS OSCE, the 'Clinical and Procedural Skills' component, that makes up about 15-20% of the total marks, tests the candidate's capacity to apply sound basic science/clinical knowledge in a practical context. The candidate's ability to perform practical tasks related to surgery that requires manual dexterity, hand-eye coordination and visual/spatial awareness will be assessed.

This intensive hands-on practical skills course taught the candidates all the important procedures that are likely to be tested in the exam and allowed them to practice in realistic exam conditions. They were provided with structured feedback and performance scores to help further development.

A total of 20 candidates attended the course. Their feedback is summarised in the subsequent pages.

Topics Covered:

- . Surgical scrubbing
- . Safe use of local anaesthesia
- . Suturing techniques
- . Knots and tying at depth
- . Surgical excision of a cutaneous lesion
- . Urinary catheterisation
- . Consent and Capacity
- . Cannulation and venepuncture of high-risk patients
- . Epidural technique
- . Lumbar puncture
- . Organising a theatre list
- . Performing an FNA
- . Insertion of a chest drain





Course Programme

08.30 to 09.00 Registration and Coffee (Seminar room 8)

09.00 to 09.10 Exam Structure and Preparation lecture (Lecture Room 1)

09.10 Rotation 1 (Skills lab 1 and Skills lab 2)

- 1. Debridement
- 2. Male Urinary catheterisation
- 3. Venepuncture of High risk patient
- 4. Surgical excision of a naevus
- 5. Epidural anaesthesia, Lumbar Puncture

10.55 Break (Seminar room 8)

11.15 Rotation 2 (Skills lab 1 and Skills lab 2)

- 1. Fine Needle Aspiration Cytology
- 2. Suture a wound & safe use of local anaesthetics
- 3. Hand tying, advanced suturing
- 4. Arterial Blood Sampling & Interpretation
- 5. Chest Drain Insertion

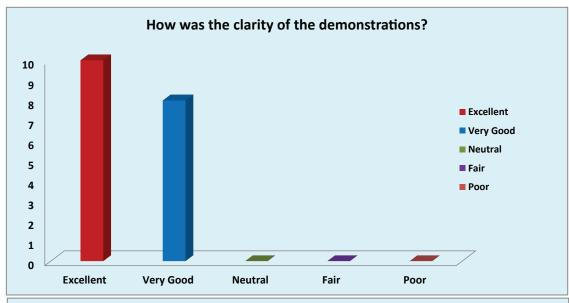
13.10 Lunch (Seminar room 8)

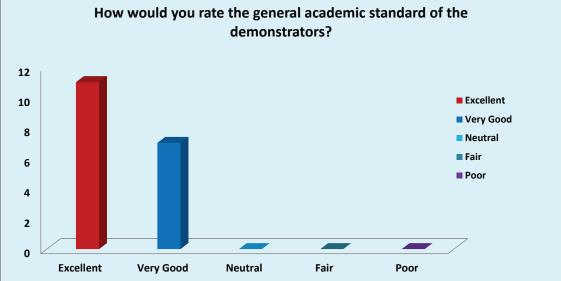
13.45 Mock Exams and lectures

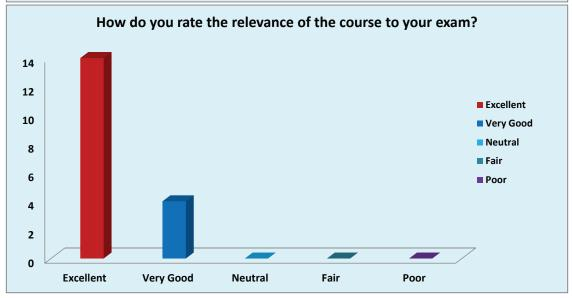
13.45 Groups A&B: Mock Exam (Skills lab 1, Skills lab 2, Lecture room 2); Group C&D: Lectures (Lecture Room 1)

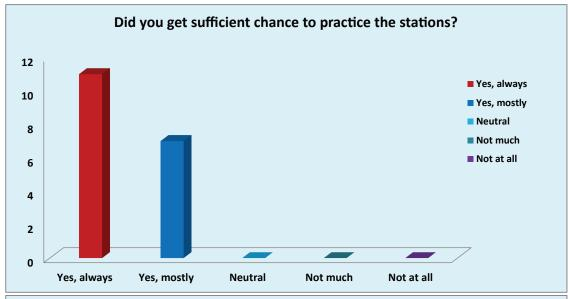
15.15 Groups C&D: Lectures (Lecture Room 1); Group A&B: Mock Exam (Skills lab 1, Skills lab 2 Lecture room 2)

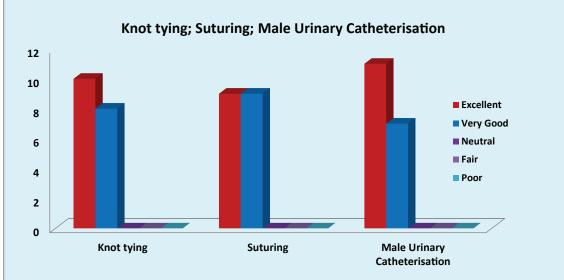
17.15 Feedback session and Closure (Lecture Room 1)

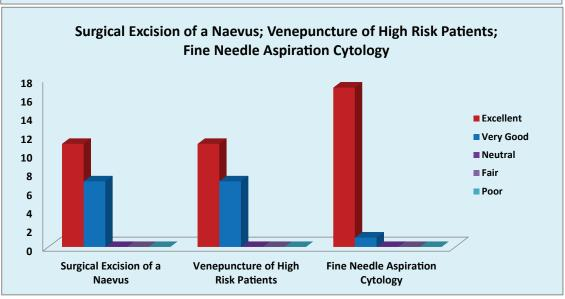


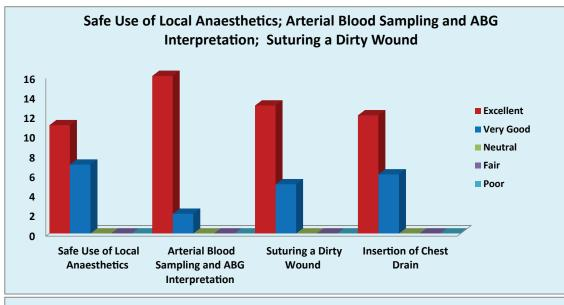


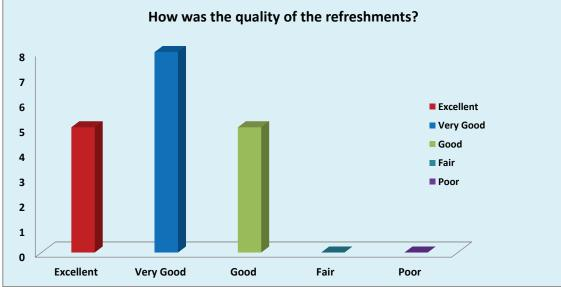


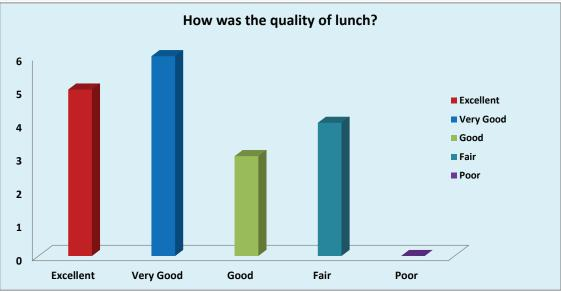


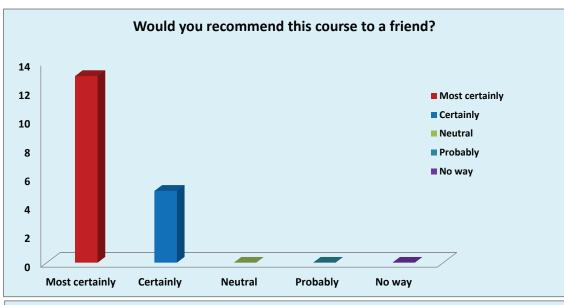


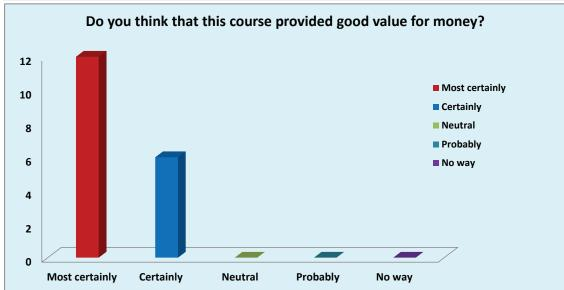















Comments

Excellent course for MRCS

Dr Mohammed El Hadi Warwick Hospital, Warwick

Excellent course providing good opportunity to learn and practice skills. OSCE format was ideal to build my confidence prior to the exam.

Mr Tom Combellack University Hospital of Wales, Cardiff

Excellent impression. Not aware of another MRCS preparation course in the UK which focuses on practical skills component. Gave me a lot of confidence when faced with FNA and wound suturing in the exam.

Mr Euan Harris Bristol Royal Infirmary, Bristol

Well organized.

Mr Darpan Mehta Weston General Hospital, Weston-super-Mare

Very good course!

Ms Say Ayala Soriano Great Ormond Street Hospital for Children, London

Great course. Fantastic catering

Mr Joshua Brown Birmingham University - current anatomy demonstrator

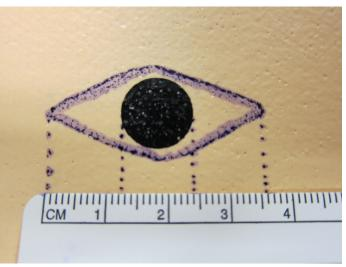
Very good course - very useful

Mr Yiannis Philippou Croydon University Hospital, Croydon

Useful course.

Mr Blund Jalal Royal Brompton Hospital, London





Comments

Excellent.

Mr Mohamed Abdulla Queen Elizabeth Medical Centre, Birmingham

Excellent. Very grateful for making additional spaces on the course so that I could attend.

Mr Leela Sayed Leicester Royal Infirmary, Leicester

Good demonstration.

Mr Feras al jaafari Northampton General Hospital, Northampton

Excellent course.

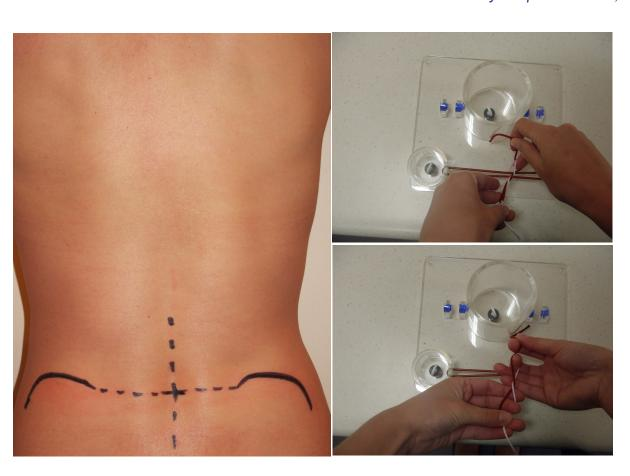
Mr Kin tong chung Cumberland Infirmary, Carlisle

Good.

Ahmad K. Abou-foul John Radcliffe Hospital, Oxford

An excellent course, highly relevant to the MRCS Part B examination.

Ms Charlotte Brown University Hospital of Wales, Cardiff







Cardiff MRCS OSCE course: Clinical and Procedural skills

24th April 2014 Multi Professional Education Centre, Princess of Wales Hospital, Bridgend, Wales



We are pleased to acknowledge the support of the following groups/institutions:



