

Intensive Revision Course for MRCS Part A Exam

Feedback - March 2016

Intensive Revision Course for MRCS Part A Exam

Delivered by faculty from the highly acclaimed and reputed Cardiff MRCS OSCE courses, this course was suitable for candidates appearing for the Intercollegiate MRCS Part A Examination with one of the Royal College of Surgeons of Great Britain and Ireland.

In the MRCS Part A exam, candidates are expected to demonstrate sufficient knowledge and a sound understanding of the application of key basic sciences in surgery. This intensive, one-day revision course provided the delegates with an overview of essential applied clinical anatomy, principles basic physiological principles, of surgery, and the rationale behind requesting investigations and instituting management for common surgical conditions and emergencies. In addition to interactive lectures and small group teaching, demonstrations of topographic anatomy were performed in order to emphasise functional and clinical anatomy as tested in the exam. The course naturally took into consideration the recent changes to the curriculum.

Course Information Course date: 19th March 2016

Venue:	School of Bioscienes Cardiff University Cardiff
Attendance:	9 Delegates
Aimed at:	FY1 FY2 CT1 CT2
Course fee:	£145

Delegates that attended this course also received FREE online access to MRCS Part A practice exam questions for a six month period at:

www.doctorexams.co.uk

Online access provided immediately upon confirmation of a place.



Course Programme

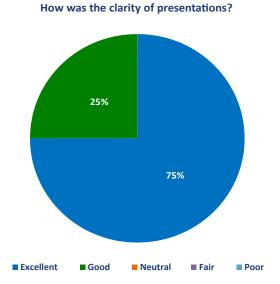
0830 - 0840	Registration
0840 - 0845	Introduction
0845 - 0915	Pre-Course Assessment
0920 - 0950	Brachial Plexus, Arm, Shoulder, Scapula, Back, Rotator Cuff and Cubital Fossa
0950 - 1005	Forearm, Flexor Retinaculum and Hand
1005 - 1035	Thorax, Mediastinum, Heart and Lungs
1035 - 1040	Diaphragm
1040 - 1045	Break for Refreshments
1100 - 1140	Cardiovascular Physiology
1140 - 1220	Spinal Cord and Neurophysiology
1220 - 1250	Endocrine Physiology
1250 - 1304	Burns
1305 - 1335	Lunch Break
1340 - 1410	Renal Physiology
1410 - 1440	Respiratory Physiology
1440 - 1500	Critical Care Physiology
1450 - 1520	HPB Pathologies and Upper GI Surgery
1520 - 1530	Sutures and Diathermy
1530 - 1545	Break for Refreshments

Course Programme

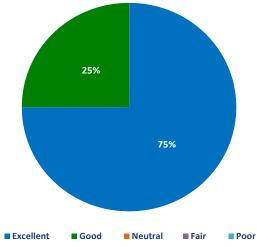
1545 - 1615	Anatomy of Head, Neck and Scalp
1615 - 1635	IBD and Lower GI Pathologies
1635 - 1645	Stoma
1645 - 1715	Anatomy of Abdomen, Inguinal Region and Pelvis
1715 - 1745	Lower Limb Anatomy
1745 - 1750	Local Anaesthetics
1750 - 1800	Skin Cancers
1800 - 1820	Vascular Surgery
1820 - 1830	Lower Leg Ulcers
1830 - 1840	Thyroid Pathologies
1840 - 1850	Breast Pathologies
1850 - 1920	Orthopaedics and Trauma
1920	Summary and Close

How was the content of the course?

Excellent Good Neutral Fair Poor









100%

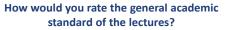
Neutral

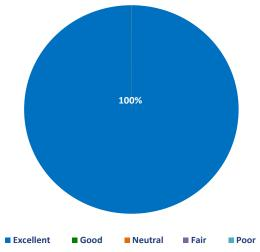
Fair

Poor

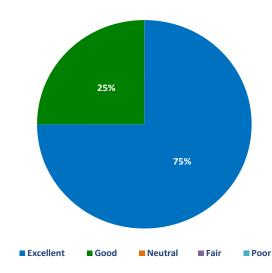
Good

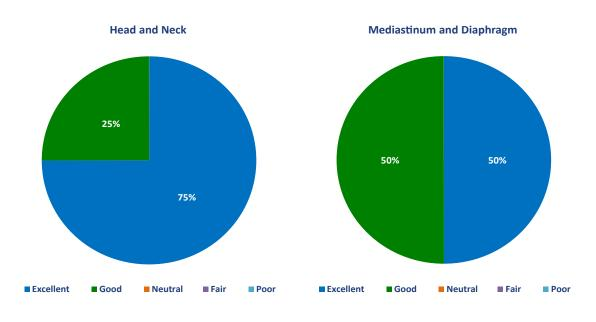
Excellent



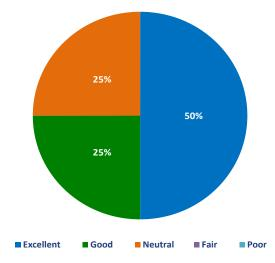




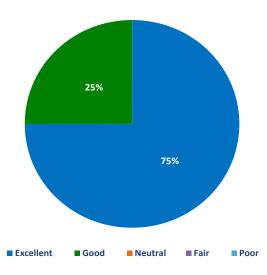




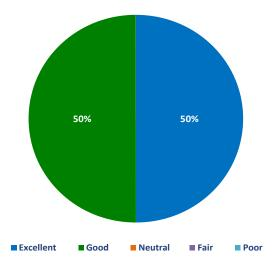
Vascular Anatomy



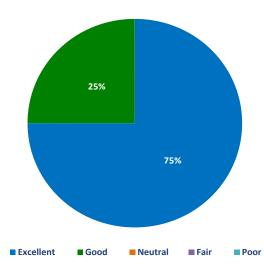




Anterior Abdominal Wall



Lumbar and Lumbosacral Plexus





Excellent

Good

Neutral

Fair

Poor

www.doctorsacademy.org

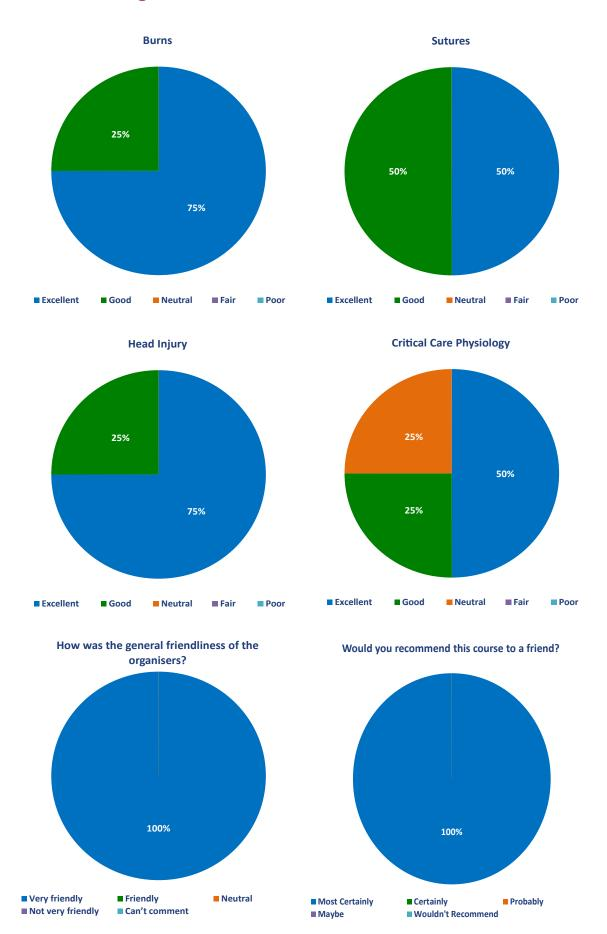
Excellent

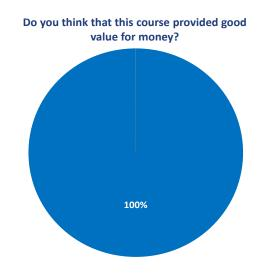
Good

Neutral

Fair

Poor





■ Most Certainly ■ Certainly ■ Probably ■ Maybe ■ Not worth it

Individual Comments

Well organised and very informative.

SK North Middlesex University Hospital, London, UK

Excellent course.

NA James Paget Hospital, Great Yarmouth, UK

Great course. Many thanks again.

LT Arrowe Park Hospital, Wirral, UK

Overall a great course for doctors wishing to prepare for MRCS PART A.

IA Aberdeen Royal Infirmary, Aberdeen, UK



Doctors Academy is an UK-based International Non-Profit Organisation comprising of doctors, dentists and scientists that undertakes a diverse range of educational activities globally. The aim of the Academy is to disseminate information and exchange medical knowledge between professionals from diverse backgrounds working in a variety of healthcare settings. This is achieved by the provision of a number of attendance courses, publishing house, online resources and international events/ competitions.

Courses (a selection):

Undergraduate:

- Final Year Medicine and Surgical Revision Courses
- Training the Clinical Anatomy Trainer
- Clinical Anatomy as Applied to Trauma and Emergency Medicine
- Surgical Anatomy of Important Operative Procedures
- Future Surgeons: Key Skills (RCSEd delivered)
- Structured Introduction to Surgical Skills

Postgraduate:

- MRCS Part A
- MRCEM Part A
- MRCS Part B OSCE
- DOHNS: Intensive Revision & OSCE
- Intercollegiate Basic Surgical Skills (RCSEd delivered)
- MRCP PACES Part 2
- FRCS (General Surgery) Exit Exam
- Cadaveric Ultrasound-Guided Musculoskeletal Intervention Course
- Ultrasound-Assisted Botulinum Toxin Injection for Neuromuscular Disorders
- Live Advanced Laparoscopic Colorectal Course



Forthcoming key events:

- International Medical Summer School Manchester, 1st - 5th August 2016
- International Academic and Research Conference Manchester, 6th August 2016
- World University Anatomy Challenge Manchester, 5th August 2016

Publications





publications.doctorsacademy.org

World Journal of Medical Education & Research



Peer-reviewed academic journal with ISSN.

No fee to view, read and download articles No subscription charges No submission fees No manuscript processing fee No publishing fee No cost to read, write or publish!

wjmer.co.uk

Online Revision Resources

DoctorExams consists of 1000s of questions with detailed explanations in MCQ, EMQ, SBA and SAQ formats. Questions are written by the Doctors Academy group of experienced clinicians and clinical academics, with mock exams and feedback on performance included to aid a candidate's focused revision of topics. Based on past exams, these questions are carefully crafted to suit the requirements of undergraduate students & postgraduate trainees undertaking relevant speciality exams.

Resources for:

- General Surgery Exams
- Dental Students

- Medical Students

- Plastic Surgery Exams

- DOHNS Exams

- International Entrance Exams
- MRCS Exams

www.doctorexams.co.uk