



8th Cardiff Cadaveric Ultrasoundguided Musculoskeletal Intervention Course (MSK Course) - CCUMIC

This unique, two-day, 'hands-on' course allowed participants to perform ultrasound-guided musculoskeletal interventional procedures on unembalmed freeze-preserved cadavers whilst under the direct supervision of Consultant Musculoskeletal Interventional Radiologists.

With a high tutor-to-participant ratio, this practical course was delivered in small groups using a series of tutor demonstrations. Participants were given the opportunity to undertake various interventional procedures on cadavers in order to simulate clinical practice.

Practical sessions included injection of joints and surrounding soft tissue structures, and techniques including dry needling and biopsies. The indications and contraindications for musculoskeletal interventions, as well as the role of pertinent drugs, including potential complications, were also discussed. A simulated patient was used in order to convey pertinent anatomy, with emphasis placed on 'positioning the patient' when undertaking various interventional procedures. A workshop at the end of the course provided participants with an opportunity to consolidate their particular area of interest and to freely interact with tutors in order to gain a further insight.

Course Information

Course date: 16th and 17th February 2018

Venue: Welsh Centre For Anatomical Education, University of Cardiff

Education, Oniversity of

Attendance: 15 Delegates

Aimed at: - Consultants

- Speciality Trainees

Registrar Level DoctorsSpecialist Allied Health

Professionals

(Radiology / Orthopaedics / Rheumatology)

Course fee: £695.00

Attendance entitles participants to:

13 CPD points from the Royal College of Radiologists.

1.5 credits from the European Society of Musculoskeletal Radiologists (ESSR) and is accredited towards the ESSR diploma.

Objectives of Course:

- Understand the basic principles of ultrasound-guided musculoskeletal procedures.
- Understand the indications, contraindications and potential risks of interventional procedures.
- Practice various ultrasound-guided interventional procedures on unembalmed freeze-preserved cadavers.



Course Programme - Day One

0900 - 0930	Registration & Welcome
0930 - 1000	Introduction to MSK Intervention
	 Ultrasound interventional techniques Indications & contraindications for interventional procedures Consent
1000 - 1300	Cadaveric Workshop - Ultrasound-guided intervention, practical sessions
1000 - 1130 Group A	Shoulder - Part 1 (Anterior approach glena-humeral joint injection, Barbotage, Subacromial, Biceps tendon sheath & ACJ injections)
Group B	Foot & Ankle - Part 1 (Intra articular ankle & small joint injections, Morton's Neuroma, Plantar fascia, Tendon sheath & Sinus tarsi injection)
1130 - 1150	Break for Refreshments
1150 - 1300	
Group A	Shoulder - Part 2 (Anterior approach glena-humeral joint injection, Barbotage, Subacromial, Biceps tendon sheath & ACJ injections)
Group B	Foot & Ankle - Part 2 (Intra articular ankle & small joint injections, Morton's Neuroma, Plantar fascia, Tendon sheath & Sinus tarsi injection)
1300 - 1400	Lunch
1400 - 1700	Cadaveric Workshop - Ultrasound-guided intervention, practical sessions
1400 - 1530 <i>Group A</i>	Elbow, Wrist and Hand (Intra articular and tendon sheath injections, Injection and dry needling for medial and lateral epicondylitis)
Group B	Groin, Hip and Knee (Intra-articular injections, pubic symphysis, adductor origin, trochanteric and psoas bursa injections, Dry needling of patellar tendon)
1530 - 1550	Break for Refreshments
1530 - 1700	Prone Scanning; Posterior approach GHJ Injection, Ischial tuberosity injection, Achilles tendon hydrodissection (with swabbing between groups)
1700 - 1715	Summary & End of Day One
1900 - 2200	Complimentary Course Dinner

Course Programme - Day Two

0845 - 0900	Registration & Coffee
0900 - 0930	Discussion on - Drugs, its indication & potential complications
0930 - 1230 0930 - 1100	Cadaveric Workshop - Ultrasound-guided intervention, practical sessions
Group A	Foot & Ankle - Part 1 (Intra articular ankle & small joint injections, Morton's Neuroma, Plantar fascia, Tendon sheath & Sinus tarsi injection)
Group B	Shoulder - Part 1 (Anterior approach glena-humeral joint injection, Barbotage, Subacromial, Biceps tendon sheath & ACJ injections)
1100 - 1120	Break for refreshments
1120 - 1230	
Group A	Foot & Ankle - Part 2 (Intra articular ankle & small joint injections, Morton's Neuroma, Plantar fascia, Tendon sheath & Sinus tarsi injection)
Group B	Shoulder - Part 2 (Anterior approach glena-humeral joint injection, Barbotage, Subacromial, Biceps tendon sheath & ACJ injections)
1230 - 1330	Lunch
1330 - 1500	Cadaveric Workshop - Ultrasound-guided intervention, practical sessions (Lower Limb)
1330 - 1500	Groin, Hip and Knee (Intra-articular injections, pubic symphysis, adductor
Group A	origin, trochanteric and psoas bursa injections, Dry needling of patellar tendon)
Group B	Elbow, Wrist and Hand (Intra articular and tendon sheaths injections, Injection and dry needling for medial and lateral epicondylitis)
1500 - 1600	Biopsy
1600 - 1615	Summary, feedback and end of course.

Faculty List

Dr Ramakrishna Kishore, MBBS, MRCS, FRCR

Course Director
Consultant Musculoskeletal Radiologist
University Hospital of Wales, Cardiff

Dr Peter Mullaney, BMed Sci, BMBS, MRCS, FRCR

Consultant Musculoskeletal Radiologist University Hospital of Wales, Cardiff

Dr Vineet Bhat, MBBS, MRCS, FRCR

Consultant Musculoskeletal Radiologist University Hospital of Wales, Cardiff

Dr Sridhar Kamath, MBBS, MD, MRCP, FRCR

Consultant Musculoskeletal Radiologist University Hospital of Wales, Cardiff

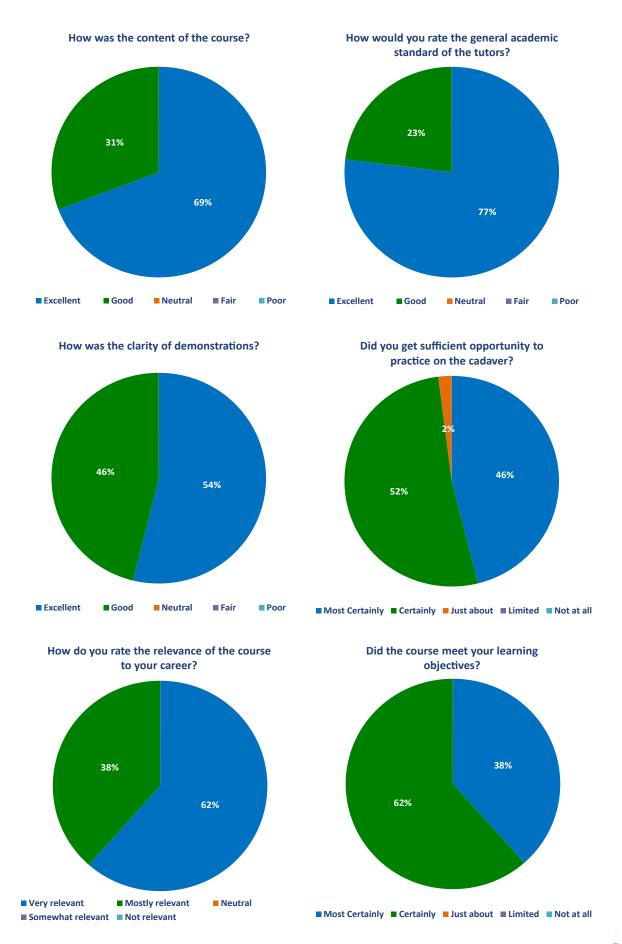
Dr Kausik Mukherjee, MBBS, FRCS, FRCR

Consultant Musculoskeletal Radiologist University Hospital of Wales, Cardiff

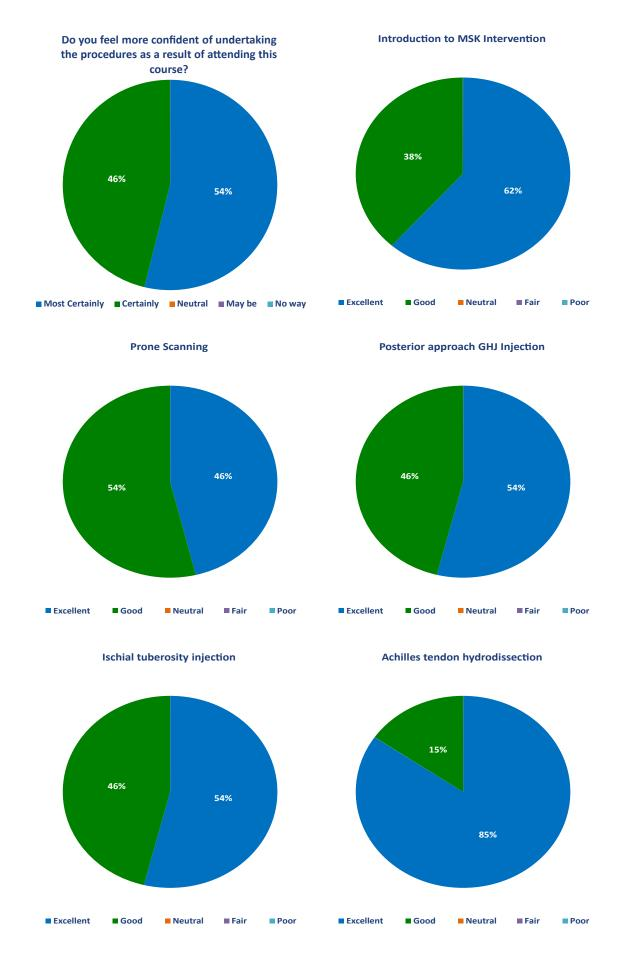




Overall Course Feedback to the Questions:



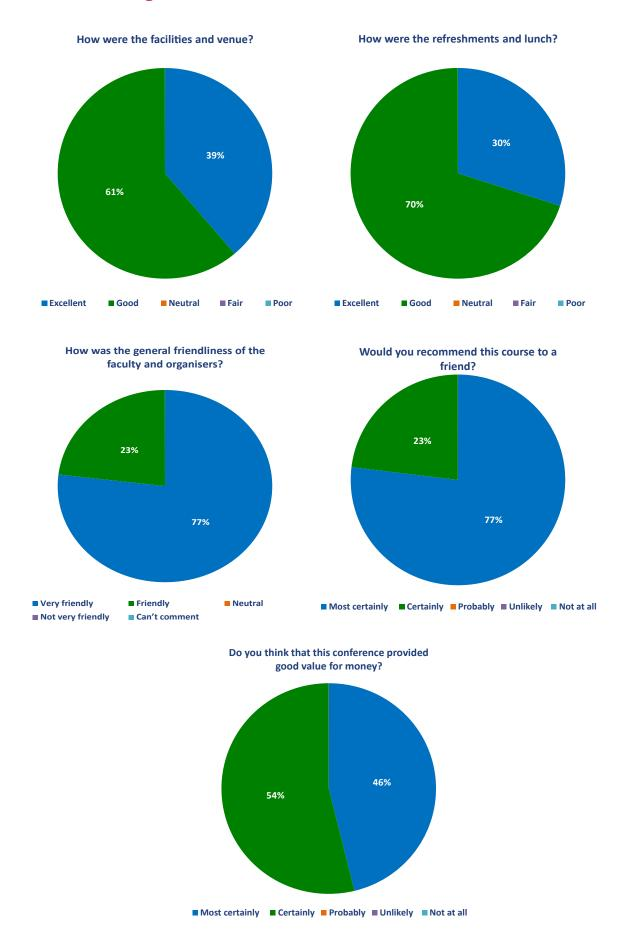
Overall Course Feedback to the Questions:



Overall Teaching Feedback for the Area of:



Overall Teaching Feedback for the Area of:



Individual Comments

AY
Clinique St Jaques, Montauban
It is excellent.

Sports Surgery Clinic Santry

Excellent focus on practical skills. I feel confident in performing these procedures right away. Excellent faculty who were very welcoming and accommodating. The course dinner was a particular highlight.

JH
University Hospital of Wales, Cardiff
I will be starting some procedures in daily practice.

CS

sint-vincentius hospital - deinze - belgium



Doctors Academy is a UK-based International Non-Profit Organisation comprising of doctors, dentists and scientists that undertakes a diverse range of educational activities globally. The aim of the Academy is to disseminate information and exchange medical knowledge between professionals from diverse backgrounds working in a variety of healthcare settings. This is achieved by the provision of a number of attendance courses, publishing house, online resources and international events/ competitions.

Courses (a selection):

Undergraduate:

- Final Year Medicine and Surgical Revision Courses
- Training the Clinical Anatomy Trainer
- Clinical Anatomy as Applied to Trauma and Emergency Medicine
- Surgical Anatomy of Important Operative Procedures
- Future Surgeons: Key Skills (RCSEd delivered)
- Structured Introduction to Surgical Skills

Postgraduate:

- MRCS Part A
- MRCEM Part A
- MRCS Part B OSCE
- DOHNS: Intensive Revision & OSCE
- Intercollegiate Basic Surgical Skills (RCSEd delivered)
- MRCP PACES Part 2
- FRCS (General Surgery) Exit Exam
- Cadaveric Ultrasound-Guided Musculoskeletal Intervention Course
- Ultrasound-Assisted Botulinum Toxin Injection for Neuromuscular Disorders
- Live Advanced Laparoscopic Colorectal Course



Forthcoming key events:

- International Medical Summer School Manchester, 6th to 10th August 2018
- International Academic and Research Conference Manchester, 11th August 2018
- World University Anatomy Challenge Manchester, 9th and10th August 2018

Publications



publications.doctorsacademy.org

World Journal of Medical Education & Research

Peer-reviewed academic journal with ISSN.

No fee to view, read and download articles No subscription charges No submission fees No manuscript processing fee No publishing fee No cost to read, write or publish!

wjmer.co.uk

Online Revision Resources

DoctorExams consists of 1000s of questions with detailed explanations in MCQ, EMQ, SBA and SAQ formats. Questions are written by the Doctors Academy group of experienced clinicians and clinical academics, with mock exams and feedback on performance included to aid a candidate's focused revision of topics. Based on past exams, these questions are carefully crafted to suit the requirements of undergraduate students & postgraduate trainees undertaking relevant speciality exams.

Resources for:

- Medical Students

- General Surgery Exams

- Dental Students

- Plastic Surgery Exams

- International Entrance Exams

- DOHNS Exams

- MRCS Exams

www.doctorexams.co.uk

www.doctorsacademy.org