

Affiliated to:







www.doctorsacademy.org

Cardiff MRCS OSCE: Surgical Anatomy & Surgical Pathology

Taught by clinical anatomists & consultant surgeons, this intensive two-day revision course was intended to help surgical trainees prepare for the final (OSCE) part of the MRCS exam. The sessions predominantly delivered by small group demonstrations and tutorials using anatomical prosections, relevant pathology, osteology and surface anatomy

This course takes the changes introduced in February 2013 into consideration, and was structured to: consolidate the candidate's core and applied surgical knowledge in anatomy; provide a focused revision of pertinent exam topics in this area, and; aid the candidate's aptitude to answer OSCE stations/viva questions in a systematic yet concise manner.

Interactive lectures in surgical pathology were used in combination with demonstrations on surface anatomy models. The OSCE and mock vivas, are in addition to surgical anatomy (prosections, osteology and the surface anatomy), surgical pathology, critical care and applied physiology, with relevant aspects of radiology also covered. The feedback received from this course was resoundingly positive as usual, with a detailed breakdown provided in this document.

Course Information

Course date: 17th & 18th April 2015

Venue: Department of Anatomy

Cardiff University

Cardiff, UK

Attendance: 38 Delegates

Aimed at: Delegates looking to take

their membership to the Royal College of Surgeons

Part B exam.

Course fee: £385.00

Teaching format used:

- Demonstrations using anatomical prosections & cross-sections.
- Small group tutorials in osteology, topographic & surface anatomy.
- Interactive lecture in surgical pathology.
- Surface anatomy demonstration on live volunteer.
- Twenty mock OSCE stations.



Surgical trainees can apply to be sponsored by ASIT to receive a bursary to attend this course.



Day One

0810 - 0825	Registration - Room E1.03
0825 - 0835	Introduction to the Format of the Course - Anatomy Lecture Theatre, Mr S Enoch
0835 - 0910	Overview of Anatomy Relevant to MRCS OSCE - Anatomy Lecture Theatre, Mr S Enoch
0910 - 0915	Aprons and Formation of Groups
0915 - 1250	Small group demonstration (30 minutes per station) - Dissection Room (Includes a 20 minute refreshment break from: 1100 - 1120, Room E1.03)
	Station 1: Osteology of Base of Skull, Part 1 - Mr S Enoch
	Station 2: Surgical Anatomy of the Pelvis & Kidneys - Mr Matthew Jefferies / Mr Adam Bennett
	Station 3: Thoracic Skeleton Including Osteology of Ribs & Mediastinum except Heart & Lung) - Mr Joe Thekkudan / Mr Tom Combellack
Topo graphic al & surf ace	e anatomy will also be demonstrated. Appropriate radiographs & other imaging will be used as aids.
	Station 4: Anterior Abdominal Wall, Abdominal Incisions, Inguinal Region & External Genitalia - Ms Lucy Satherley

Station 5: Surgical Anatomy of the Scapula, Clavicle, Humerus, Brachial Plexus & Shoulder - Mr Alan Watson

Station 6: Anatomy of the Hollow Viscera: Small & Large Bowel - Mr K Conway

Topographical & surface anatomy will also be demonstrated. Appropriate radiographs & other imaging will be used as aids.

1250 - 1340	Lunch Break - Room E1.03
1340 - 1700	Small group demonstration (30 minutes per station) - Dissection Room (Includes a 20 minute break for refreshments from: 1510 - 1530, Room E1.03)
	Station 1: Osteology of Base of Skull, Part 2 - Mr S Enoch
	Station 2: Surgical Anatomy of the Reproductive Organs (Male & Female) - Mr Matthew Jefferies / Mr Adam Bennett
	Station 3: Heart & Lungs - Mr Joe Thekkudan / Mr Tom Combellack
	Station 4: Upper GI Organs & Surgery - Ms Lucy Satherley
	Station 5: Pelvic Bone, Hip Joint, Gluteal Region & Thigh - Mr R Tandon
	Station 6: Vascular Anatomy (all body) - Mr K Conway
Relevant osteology, to will be used as aids.	opographic and surface anatomy will also be demonstrated. Appropriate radiographs and other imag
1715 - 1815	Surgical Pathology - Mr S Enoch, Room C0.12
1815 - 1900	Consolidation - Mr S Enoch, Room C0.12
1900	End of Day One

Day Two

0745 - 0900	Introduction to the format of the course - Anatomy Lecture Theatre, Mr S Enoch
0900 - 1250	Small group demonstration (30 minutes per station) - Dissection Room (Includes a 20 minute refreshment break from: 1040 - 1100, Room C0.12)
	Station 1: Face & Neck - Mr S Enoch
	Station 2: Retroperitoneum, Posterior Abdominal Wall & Structures - Mr Mike Rees / Mr Hussan Adwan
	Station 3: Anatomy of Back & Applied Anatomy of Trauma - Mr Johnny Matthews
	Station 4: Forearm & Hand - Mr Rhys Morris
	Station 5: Solid Organs - Liver, Gall Bladder, Pancreas & Spleen - Ms Zaynab Jawad / Ms A Lopez
	Station 6: Anatomy of the Knee, Knee Joint, Ankle, Ankle Joint & Foot - Mr R Tandon

Relevant osteology, topographic and surface anatomy will also be demonstrated. Appropriate radiographs and other imaging will be used as aids.

1250 - 1330	Lunch - Room C0.12
1330 - 1800	Mock Test & Viva/OSCE - Dissection Room & C0.12
	(Includes a 15 minute refreshment break from: 1545 - 1600, Room C0.12)

OSCE Stations

- Head & Neck - Surface Anatomy

- Spine - Osteology

- Thorax - Surgical Pathology

- Upper Limb - Critical Care

- Abdomen - Applied Physiology

- Pelvis - Radiology

1800 - 1815 Summary & General Feedback

Faculty List

Mr Stuart Enoch, MB, PhD, MRCS (Eng & Edin)

Programme Director

Doctors Academy Group

Mr Joyce Thekkudan, MBBS, FRCSEd

Senior Registrar in Cardiothoracic Surgery Birmingham Heartlands Hospital

Mr Tom Combellack, MB BCh, MEng

Cardiothoracic Surgery ST2 University Hospital of Wales

Ms Lucy Satherley, BSc, MB BCh, MRCS

Speciality Registrar in General Surgery University Hospital of Wales, Cardiff

Mr Kevin Conway, MB BCh, MRCSEd, AFRCS (I), FRCS (Gen Surg), MD

Consultant General/Vascular Surgeion Royal Glamorgan Hospital, Llantrisant

Mr Roop Tandon, MBBS, FRCS, MB BS

Course Convenor Retired Consultant Orthopaedic Surgeon, Wolverhampton Hospital Surgical Tutor - RCS Edinburgh

Mr Mike Rees, MB BCh, MRCS

Speciality Trainee in Surgery Royal Gwent Hospital, Newport

Mr Hussam Adwan, MBBS, FRCS (Ire), MRCS (Eng), MSc(UCL), PgCertClinEd (NCU), FHEA University Hospital of Wales

Ms Zaynab Jawad, MB BCh, MRCS

Speciality Registrar in General Surgery
All-Wales Higher Surgical Training Programme

Mr Rhys Morris, MB BS, BSc, MSc, MRCS

Clinical Lecturer in Trauma Surgery Swansea University/ Morriston Hospital

Faculty List

Ms Zaynab Jawad, MS (Cantab), MB BS, MRCS

SpR in General Surgery All Wales Higher Surgical Training Programme

Ms Ana Lopez-Marco

SpR Cardiothoracic Surgery Wales Deanery

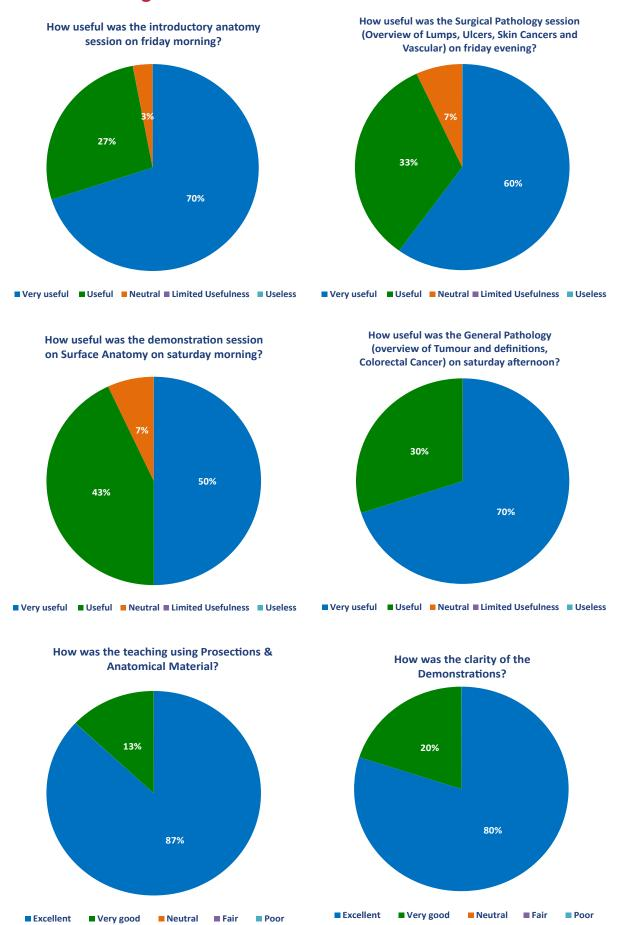
Mr Matthew Jefferies

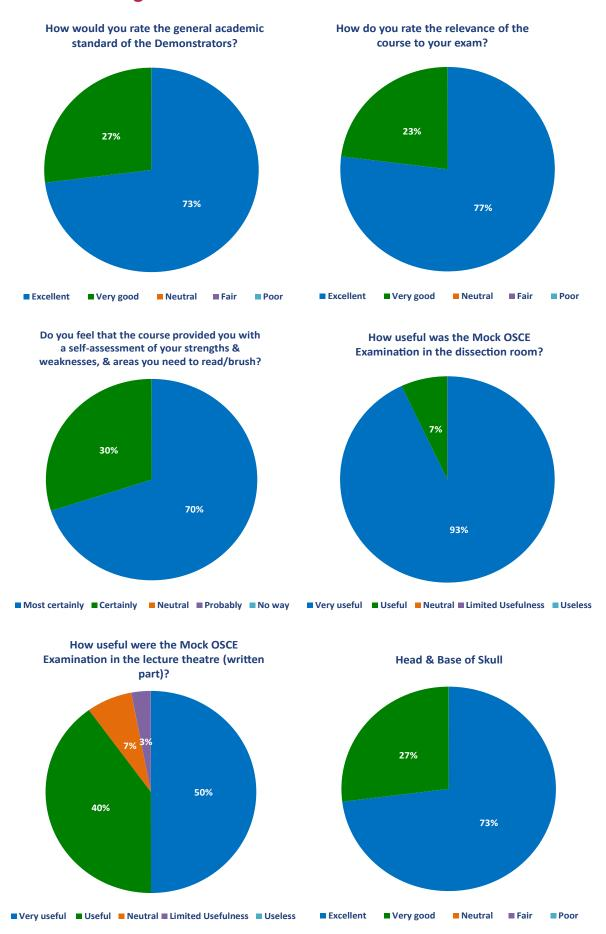
Mr Adam Bennett

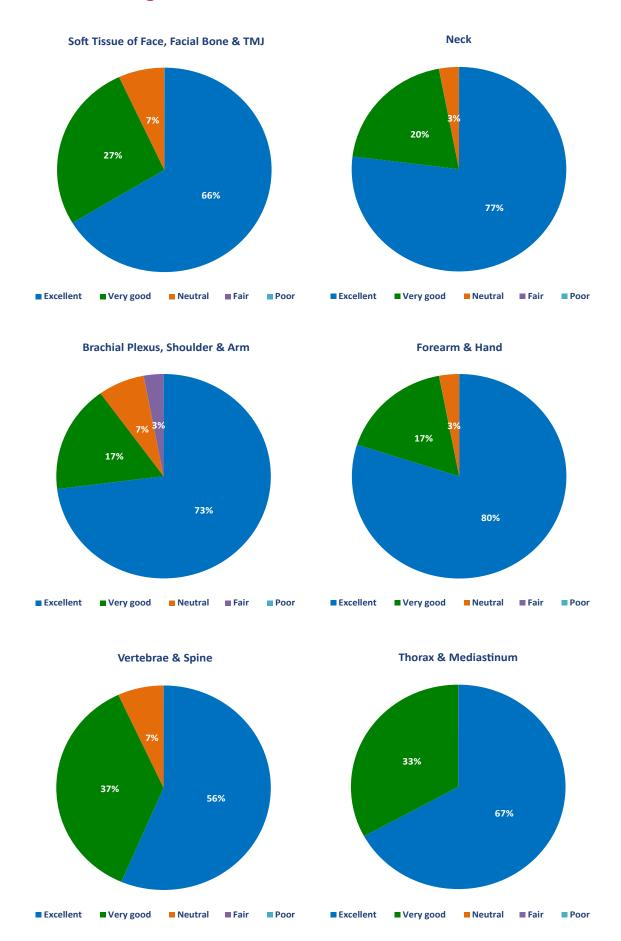
N Mopuri

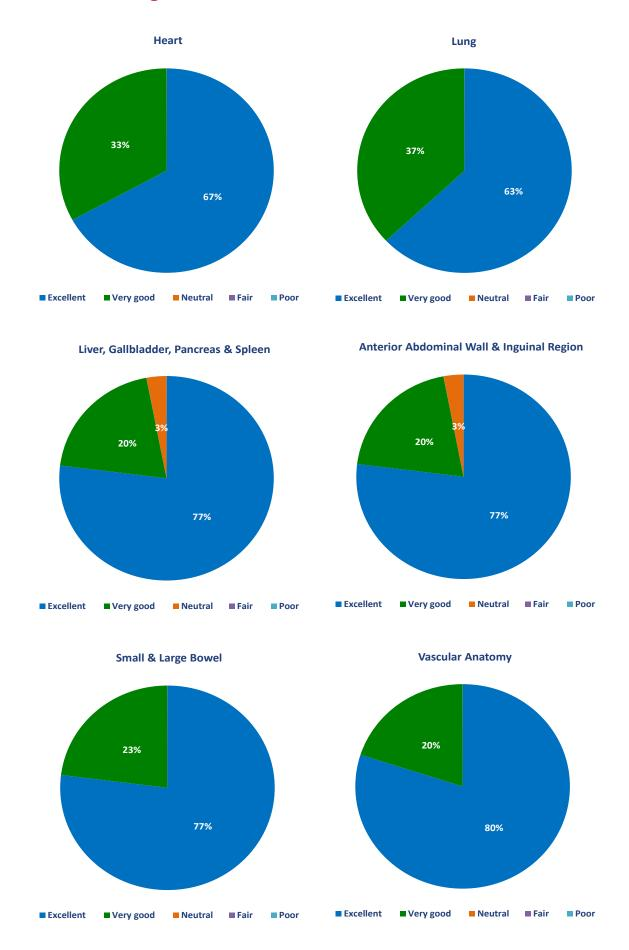
Mr Alan Watson

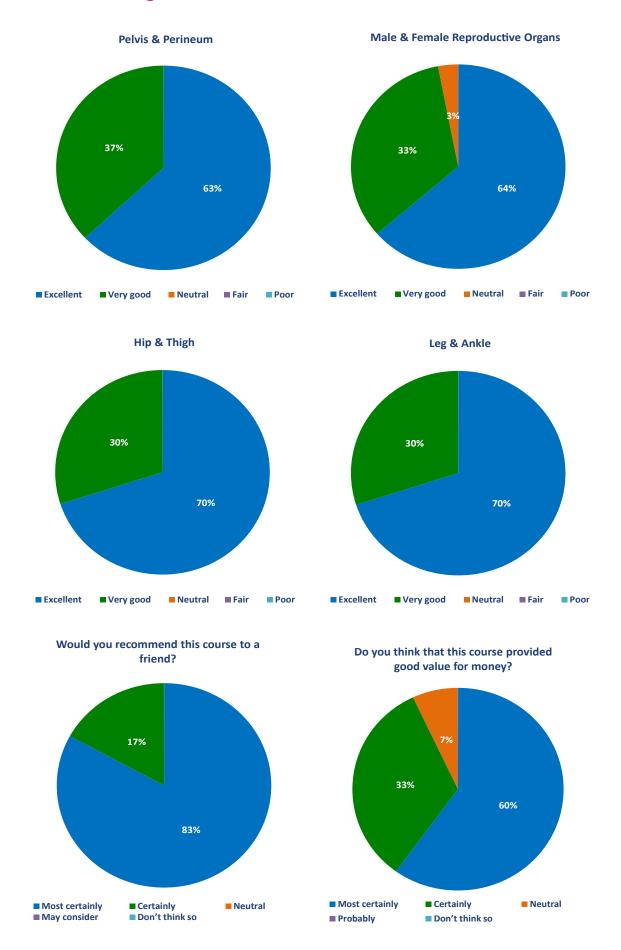
Mr Johnny Matthews











Individual Comments

Overall a well run course that did exactly what I was expected and needed. Perfect value for money. Excellent duration on both days (appreciate everyone staying late).

DM

University Hospital of Wales, Cardiff, UK

Excellent course, I feel much more confident about the exam in general and which areas to work on in the last few weeks. Really approachable faculty who invite questions but set the scene so everyone gets involved. Would highly recommend this course to anyone sitting their part B who are worried about anatomy. Thank you!

OM

University College Hospital, London, UK

Excellent course, very helpful in identifying weaknesses.

JM

Royal Preston Hospital, Preston, UK

Very useful.

DL

Prince Charles Hospital, Merthyr Tydfil, UK

Excellently organised. Time keeping precise without feeling rushed. Covered a lot of ground. All relevant. Thank you!

CA

Great Western Hospital, Swindon, UK

Very good, thank you to the demontrators!

LG

Southend Hospital, Westcliff-on-Sea, UK

Excellent course. Definitely needed before exam.

GS

Wythenshawe Hospital, Manchester, UK

The structure of 3 stations then break was brilliant! Keeps you refreshed and focused. The course was well worth it in all respects.

CC

National Hospital for Neurology & Neurosurgery, London, UK

Individual Comments

Excellent teaching.
IK St George's Hospital, London, UK
Excellent! I passed the examination. Thanks!
MT
Well organised and useful course for MRCS part B.
Ysbyty Gwynedd, Bangor, UK
Excellent!
Aberdeen Royal Infirmary, Aberdeen, UK
Very good course. OL
Morriston Hospital, Swansea, UK
Excellent.
Manchester Royal Infirmary, Manchester, UK
Absolutely excellent. If I fail the part B, i'll definitely be back again for the next course!!!
University Hospital of Wales, Cardiff, UK
Intense two days but hugely beneficial and showed me where I need to focus my revision.
James Cook University Hospital, Middlesbrough, UK
An excellent course. Would thoroughly recommend it.
Ysbyty Gwynedd, Bangor, UK
Very pleased, nice friendly atmosphere and good quality teaching.
Withybush General Hospital, Haverfordwest, UK

Individual Comments

Very organised. Exceptional faculty. Really helped my revision. KO Manchester Royal Infirmary, Manchester, UK Very good. CG Queen Elizabeth Medical Centre, Birmingham, UK Very good. Should have attended the whole week. AJ Great Western Hospital, Swindon, UK Excellent course! NG Sunderland Royal Hospital, Sunderland, UK Very good course. Mr Enoch organises very well and the team are very dedicated. KL Derriford Hospital, Plymouth, UK Very well organised and obviously very established course. Set at an appropriate level for the exam and very thorough coverage of the anatomy required. Definitely worthwhile attending. JA Manchester Royal Infirmary, Manchester, UK Overall a very impressive course and the organisers are right in warning attendees of the intense nature. LJ James Cook University Hospital, Middlesbrough, UK Well organised, excellent course, value for money. HA Mock exam very useful as well. Very well organised and included all topics. MP Derriford Hospital, Plymouth, UK 100% worthwhile and a must!

WA

University Hospital of Wales, Cardiff, UK



Doctors Academy is an UK-based International Non-Profit Organisation comprising of doctors, dentists and scientists that undertakes a diverse range of educational activities globally. The aim of the Academy is to disseminate information and exchange medical knowledge between professionals from diverse backgrounds working in a variety of healthcare settings. This is achieved by the provision of a number of attendance courses, publishing house, online resources and international events/ competitions.

Courses (a selection):

Undergraduate:

- Final Year Medicine and Surgical Revision Courses
- Training the Clinical Anatomy Trainer
- Clinical Anatomy as Applied to Trauma and Emergency Medicine
- Surgical Anatomy of Important Operative Procedures
- Future Surgeons: Key Skills (RCSEd delivered)
- Structured Introduction to Surgical Skills

Postgraduate:

- MRCS Part A
- MRCEM Part A
- MRCS Part B OSCE
- DOHNS: Intensive Revision & OSCE
- Intercollegiate Basic Surgical Skills (RCSEd delivered)
- MRCP PACES Part 2
- FRCS (General Surgery) Exit Exam
- Cadaveric Ultrasound-Guided Musculoskeletal Intervention Course
- Ultrasound-Assisted Botulinum Toxin Injection for Neuromuscular Disorders
- Live Advanced Laparoscopic Colorectal Course



Forthcoming key events:

- International Medical Summer School Manchester, 1st - 5th August 2016
- International Academic and Research Conference Manchester, 6th August 2016
- World University Anatomy Challenge Manchester, 5th August 2016

Publications



publications.doctorsacademy.org

World Journal of Medical Education & Research

Peer-reviewed academic journal with ISSN.

No fee to view, read and download articles No subscription charges No submission fees No manuscript processing fee No publishing fee No cost to read, write or publish!

wjmer.co.uk

Online Revision Resources

DoctorExams consists of 1000s of questions with detailed explanations in MCQ, EMQ, SBA and SAQ formats. Questions are written by the Doctors Academy group of experienced clinicians and clinical academics, with mock exams and feedback on performance included to aid a candidate's focused revision of topics. Based on past exams, these questions are carefully crafted to suit the requirements of undergraduate students & postgraduate trainees undertaking relevant speciality exams.

Resources for:

- Medical Students

- General Surgery Exams

- Dental Students

- Plastic Surgery Exams

- International Entrance Exams

- DOHNS Exams

- MRCS Exams

www.doctorexams.co.uk

www.doctorsacademy.org