

111





6-0

888

Feedback - April 2015

www.doctorsacademy.org

Manchester Clinical & Procedural Skills for MRCS OSCE Course

This intensive one-day revision course covered the clinical and procedural skills components of the MRCS Part B exam.

In the Intercollegiate MRCS OSCE Exam, the 'Clinical and Procedural Skills' component, makes up about 15-20% of the total marks. It will test the candidate's capacity to apply sound basic science/clinical knowledge in a practical context, as well as the candidate's ability to perform practical tasks related to surgery that require: manual dexterity, hand-eye coordination and visual/spatial awareness. In addition, it also tests aspects such as capacity, consent, theatre safety, the WHO checklist and general principles of safe surgery.

This intensive hands-on practical skills course took candidates through all the procedures that have been examined in recent years. With practice in realistic exam conditions and structured feedback provided to further their development. Candidates were all provided with their scores following the event and received the opportunity to discuss specific practical aspects with both examiners and recent successful candidates.

	Course date:	25 th April 2015
	Venue:	Christie Hospital, Manchester
	Attendance:	18 Delegates
	Aimed at:	Delegates looking to take their membership to the Royal College of Surgeons Part B exam.
	Course fee:	£185.00
The Association of Surgeons in Training www.asit.org		
		can apply to be sponsored by a bursary to attend this course.

Course Information



Highlights:

- · Practical course with high tutor-to-participant ratio.
- Hands-on sessions with scenarios simulating the real exam, along with individual feedback and scores.

Topics included:

- · Surgical scrubbing.
- · Safe use of local anaesthesia.
- Suturing techniques.
- Knot and tying at depth.
- Surgical excision of a cutaneous lesion.
- Urinary catheterisation.
- · Consent and Capacity.
- · Cannulation and venepuncture of high-risk patients.
- · Epidural technique.
- · Lumbar puncture.
- Organising a theatre list.
- Appropriate radiology requesting.
- Discharge letter.
- Transfer documentation.
- · Performing an FNA.
- Insertion of a chest drain.

Course Programme

0830 - 0900	Registration
0900 - 0910	Exam Structure and Preparation lecture
0915	Rotation 1
	1. Cannulation of a High Risk Patient
	2. Male Catheterisation
	3. Simple Suturing
	4. Arterial Blood Gas and Local Anaesthetics

5. Excision of Lesion and Diathermy

1055	Break
1115	Rotation 2 1. Lumbar Puncture 2. Chest Drain 3. Debridement of a Wound 4. Knot Tying/ Advanced Suturing 5. Fine Needle Aspiration Cytology
1310	Lunch

1345	Mock exams, lectures and scrubbing
1345	Groups A&B: Mock Exam; Group C&D: Lectures and Scrubbing
1530	Groups C&D: Lectures and Scrubbing ; Group A&B: Mock Exam

1730 Feedback session and closure

Faculty

Mr Mazen Soufi, MBBS, MRCS Clinical Research Fellow Manchester Royal Infirmary

Mr Panagiotis Christopoulos, MD, FRCS

Locum Consultant Urological Surgeon Christie Hospital, Manchester

Mr Charef Raslan, MRCS Trust Doctor in Surgery Stepping Hill Hospital, Stockport

Miss Yan Li Goh, MB ChB, MRCS

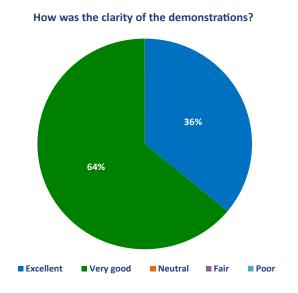
Research Registrar, Department of Upper GI Surgery Wirral University Hospitals NHS Trust

Mr Bayam Levent, MRCS(Ed), MCh (T&O), PGDip, MPhil Associate Specialist in Orthopaedic Surgery Central Manchester University Hospitals

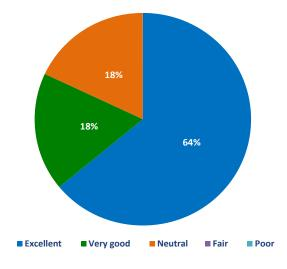
Ms Emma Blower, MBChB, MRCS

Specialist Registrar in General Surgery Royal Liverpool University Hospital

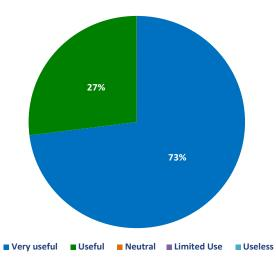
Overall Teaching Feedback

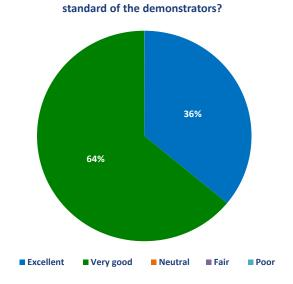






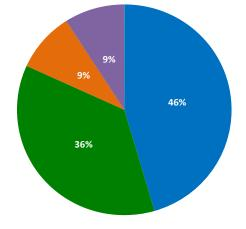




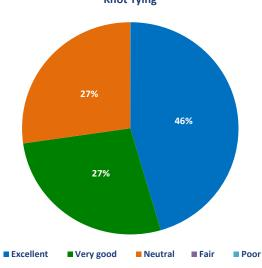


How would you rate the General academic



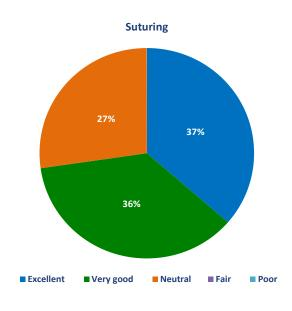




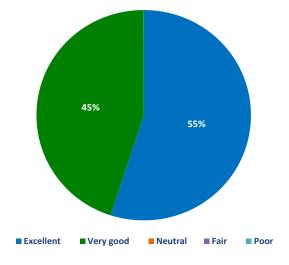


Knot Tying

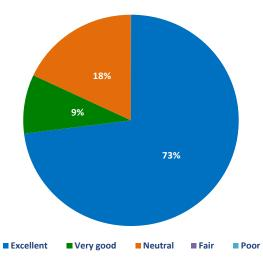
Overall Teaching Feedback



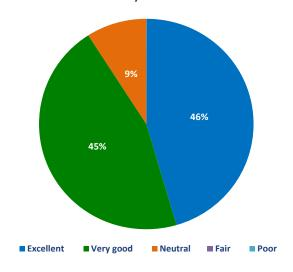
Surgical Excision of a Naevus



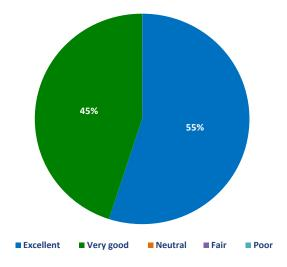




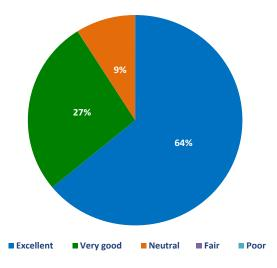
Male Urinary Catheterisation



Venepuncture/Cannulation

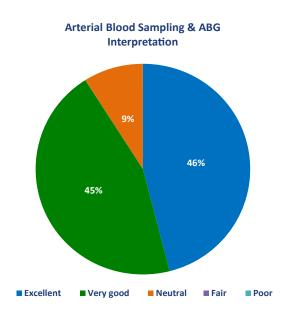




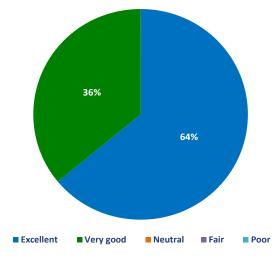


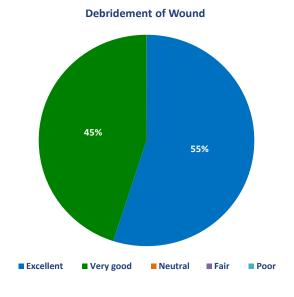
www.doctorsacademy.org

Overall Teaching Feedback

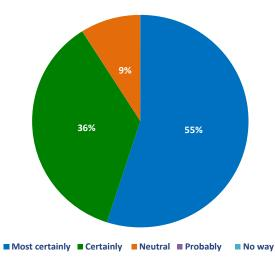


Insertion of Chest Drain

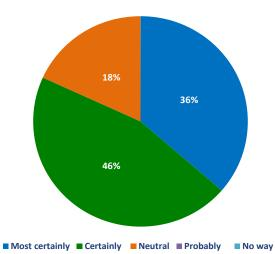




Would you recommend this course to a friend?



Do you think that this course provided good value for money?



www.doctorsacademy.org

Individual Comments

Very informative course.

It was good.

Leicester General Hospital, Leicester

AJ

ML Nottingham City Hospital, Nottingham

Very organised and amazing standard.

MF Norfolk and Norwich University Hospital, Norwich

There should be food for vagetarian/ halal.

WK Medical City, Baghdad, Iraq

Excellent course, very useful not only for the exam point of view but in general I have learn a lot.

MO John Radcliffe Hospital, Oxford

Excellent.

CC National Hospital for Neurology & Neurosurgery, London

Excellent.

JM Royal Preston Hospital, Preston

Overall a well organised and constructed course.

WS Ysbyty Gwynedd, Bangor

Very useful course.Would definitely recommend to others.Best part was the MOCK exam to test yourself.

GS Wythenshawe Hospital, Manchester



The Christie School of Oncology



Manchester Clinical & Procedural Skills for MRCS OSCE Course

Feedback - April 2015

www.doctorsacademy.org