

Surgical Revision Course & Mock Exam for Final Year Medical Students

Feedback - November 2015

Surgical Revision Course & Mock Exam for Final Year Medical Students

This intensive one day revision course is specifically tailored to assist final year medical students prepare for the surgical component of their final exam.

Taught by practicing surgeons, the course aimed to consolidate a student's knowledge whilst addressing any weaknesses, provide a focused revision of pertinent surgical topics, and aid the candidate's ability to perform clinical examinations (OSCE) slickly & present the findings to the examiner in a systematic yet concise manner.

In addition to a series of interactive lectures, there was a 75-minute mock exam at the end of the course that covers the written component of the exam (progress test, SBA, data interpretation, patient management problems and OSCE).



Co	ourse Information
Course date:	29 th November 2015
Venue:	Education Centre,
	Christie Hospital,
	Manchester
Attendance:	36 Delegates
Aimed at:	Delegates looking to take
	/prepare for Medical School
	final year examinations.
Course fee:	£40.00

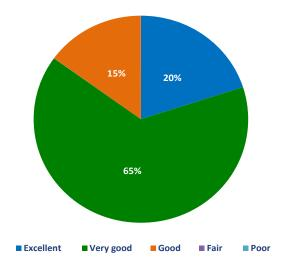
The course, amongst others, will cover the following areas:

- Acute abdomen and abdominal emergencies
- Colorectal malignancies and inflammatory bowel diseases
- Hernias, scrotal and groin swellings
- Peripheral arterial disease
- Peripheral venous disease (varicose veins)
- Leg ulcers
- Neck lumps
- Thyroid disorders
- Breast disorders and malignancies
- Pertinent obstetric and gynaecological conditions
- Surgical principles of pre-, peri- and postoperative care
- Data interpretation and interpretation of Xrays, CTs, angiograms and other radiological investigations
- Overview of joint replacement procedures

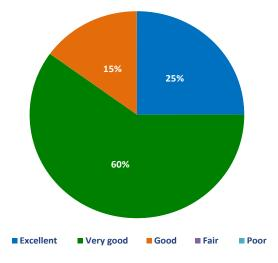
Course Programme

0800 - 0830	Registration
0830 - 0835	Introduction to course
0835 - 0905	Pre-op assessment and management
0905 - 0930	Rectal bleeding
0930 - 1015	Lower GI Surgery and Stoma
1015 - 1045	Inguinal region, scrotal swellings and hernia
1045 - 1100	Break
1100 - 1200	Radiology for Finals
1200 - 1300	Upper GI Surgery
1300 - 1345	Lunch Break
1345 - 1445	Surgical Emergencies and Management of Surgical Complications
1445 - 1500	Overview of Cancer Pathology
	overview of cancer r athology
1500 - 1540	Trauma and Orthopaedics (including head injuries)
1500 - 1540 1540 - 1600	
	Trauma and Orthopaedics (including head injuries)
1540 - 1600	Trauma and Orthopaedics (including head injuries) Break

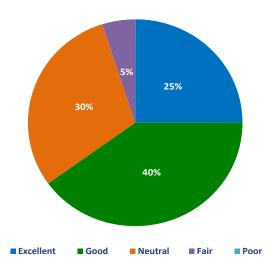
How was the clarity of the lectures?



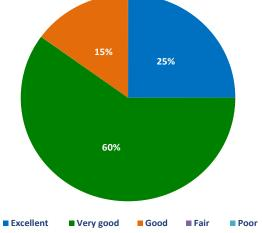




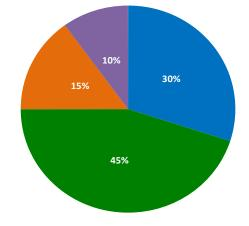
Pre-operative Assessment



How would you rate the general academic standard of the lecturers?



Do you feel that the course provided you with a self-assessment of your strengths & weaknesses & areas you need to read/brush?

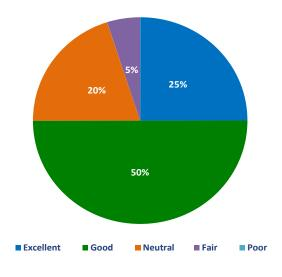




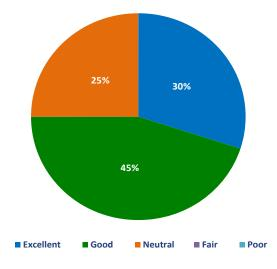
Rectal Bleeding

Excellent Good Neutral Fair Poor

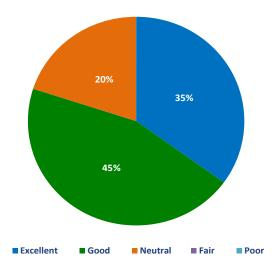
Lower Gastrointestinal Surgery



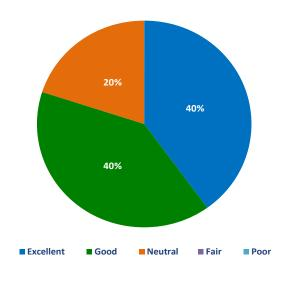
Jaundice and Upper GI Surgery



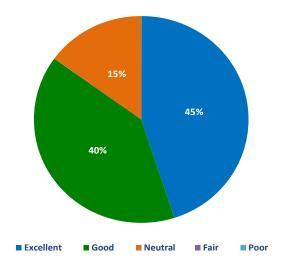




Inguinal Region and Hernia

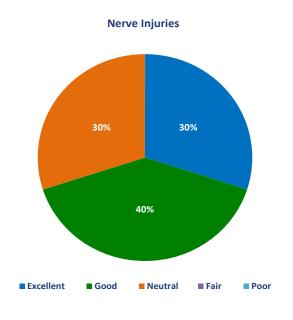


Radiology

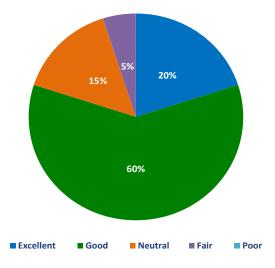


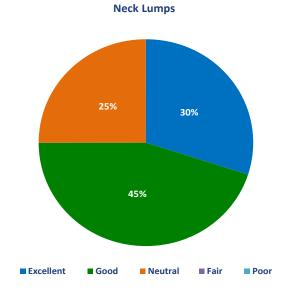
Post-operative Complications



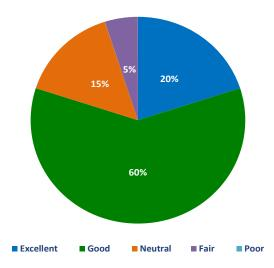




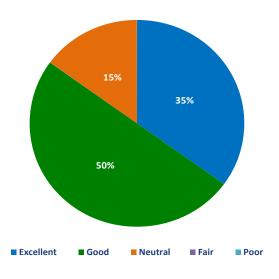




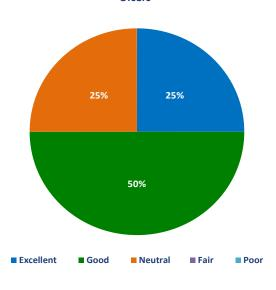
Vascular Surgery

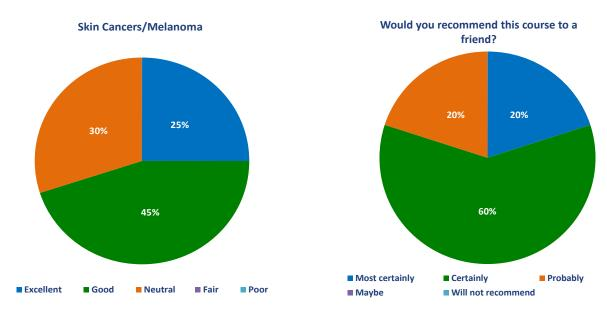




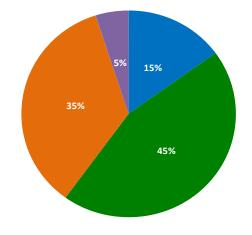








Do you think that this course provided good value for money?



■ Most certainly ■ Certainly ■ Probably ■ Maybe ■ Not worth

Individual Comments

I felt like the course was good overall, with some lecturers being more engaging than others. I enjoyed going through cases which helps lead the lecture theme, but also discuss DDx.

ME Hull York Medical School, United Kingdom

The content was excellent in that it was very exam focused rather than focusing on unimportant details. After 5 years of medicine I finally understand hernias - thank you so much!

SM

Hull York Medical School, United Kingdom

It was really good and helped me to understand a lot of basic stuff. It was a really useful consolidation tool. This is not really provided at Liverpool, so it was really appreciated.

JM

University of Liverpool, United Kingdom

Good organisation, teaching and presentation. Relevant for OSCE. It was worth my time. I thought the level of knowledge required from students was pitched perfectly. I would recommend this course to my peers. Definitely the go-to course for finals prep!

WC

University of Manchester, United Kingdom

Provided good structure and scope for revision. Allowed us to understand the depth of knowledge required for finals.

JS

University of Edinburgh, United Kingdom

In general the course was well organised and at a fair price. I was pleasantly surprised by the standard of the lunch. Thank you.

LX University of Manchester, United Kingdom

Very good speakers, particularly enjoyed the variation of teaching styles on the medicine day as it broke up a long day more. Very good course material available. Good having a smaller group size as allowed more interaction and good having tables to work on.

> FH University of Manchester, United Kingdom

Good course for less money than other similar courses.

RO University of Sheffield, United Kingdom



Doctors Academy is an international non-profit organisation that comprises of doctors, dentists and scientists that undertake a diverse range of educational activities globally. The aim of the Academy is to disseminate information and exchange medical knowledge between professionals from diverse backgrounds that work in a variety of healthcare settings to help improve medical education globally.

Courses (a selection):

- MRCS Part A
- MRCS Part B OSCE
- DOHNS: Intensive Revision & OSCE
- Structured Introduction to Surgical Skills
- Future Surgeons: Key Skills (RCSEd delivered)
- Intercollegiate Basic Surgical Skills (RCSEd delivered)
- MRCP PACES Part 2
- MCEM Part A
- FRCS (General Surgery) Exit Exam
- Intensive Surgical Anatomy Revision
- Training the Clinical Anatomy Trainer Level 1
- Training the Clinical Anatomy Trainer Level 2
- Surgical Anatomy of Important Operative Procedures
- Surgical Revision Course for Final Year Medical Students
- Medical Revision Course for Final Year Medical Students
- Clinical Anatomy as Applied to Trauma and Emergency Medicine
- Cadaveric Ultrasound-guided Musculoskeletal Intervention Course
- Ultrasound-Assisted Botulinum Toxin Injection for Neuromuscular Disorders in Limbs
- Live Advanced Laparoscopic Colorectal Course

Publications

Education materials are developed predominately by the core and associate members of Doctors Academy . With contributions from external authors also welcome. The majority of materials are priced at a cost-neutral rate with any surplus income used to further develop the publication division and support authors.

For details see... publications.doctorsacademy.org

World Journal of Medical Education & Research



Online Academic Journal

- No fees
- No subscription charges

For details see... wjmer.co.uk



Key Events:

- International Medical Summer School
- International Academic Research Conference
- World University Anatomy Competition

Online Revision Resources

DoctorExams consists of 1000s of medical questions with detailed explanations in MCQ, EMQ, SBA and SAQ formats. Questions are written by the Doctors Academy group of experienced clinicians and clinical academics, with mock exams and feedback on performance included to aid a candidates focused revision of topics. Based on past exams these questions are carefully crafted to suit the requirements of undergraduate medical and dental students, doctors taking international medical entrance and licensing exams, and postgraduate trainees undertaking relevant speciality exams.

Resources for:

- Medical Students
- Dental Students
- International Entrance Exams
- MRCS Exams

For details see... www.doctorexams.co.uk

- General Surgery Exams

- Plastic Surgery Exams

- DOHNS Exams