





Training the Clinical Anatomy Trainer — Level 1 (Certified Course)

3RD NOVEMBER 2013

BARTS AND THE LONDON SCHOOL OF MEDICINE AND DENTISTRY, WHITECHAPEL, LONDON



TRAINING THE CLINICAL ANATOMY TRAINER — LEVEL 1 (CERTIFIED COURSE)

3RD NOVEMBER 2013
BARTS AND THE LONDON SCHOOL OF MEDICINE AND DENTISTRY, WHITECHAPEL, LONDON

Taught by surgeons, this 'Clinical Anatomy Trainer Level 1' course was intended to provide delegates with a sound understanding of applied clinical anatomy pertinent to senior medical students and foundation doctors. The course was predominantly delivered through surface anatomy demonstration as applied to trauma, assessment of nerve injuries, surgical incisions, & the anatomy encountered during common operative procedures. The interactive focus-group workshops also covered the fundamental principles of local and regional anaesthetics, essential concepts in wound healing, and an overview of sutures and suture materials. Successful completion of the course required the delegate obtaining 70% marks in the above areas, which were formally assessed in the form of spotters and viva-voce. It was intended that on completion of this course they will have sufficient knowledge & understanding to teach their juniors in a formal manner. Successful candidates were provided with a teaching certificate to validate this. From the 30 attendees, 63% attained sufficient marks in the assessment and achieved the competency to be awarded the certificate.

The delegates seem to have enjoyed and benefitted from the day, as reflected in the feedback in the subsequent pages.



COURSE PROGRAMME

0815 – 0830	Registration
0830 – 0845	Introduction to the course and format
0845 – 0910	Pre-Course Assessment
0910 - 0920	Discussion and Answers to Pre-Course Assessment
0920 - 0950	Brachial plexus and arm
0950 - 1010	Shoulder, scapula and rotator cuff
1010 - 1040	Cubital fossa, forearm, flexor retinaculum and hand
	1040 – 1100: Break for refreshments
1100 - 1120	Scalp and face
1120 - 1145	Neck
1145 - 1155	Thoracic wall
1155 - 1210	Mediastinum, Heart and Lungs
1210 - 1230	Vascular anatomy of thorax, head and neck and thorax
1230 - 1245	Diaphragm, back and Spinal Cord
	1245 – 1320: Lunch
1320 - 1340	Wound healing and sutures
1340 - 1350	Local anaesthetics
1350 - 1415	Transpyloric plane, anterior abdominal wall and inguinal region
1415 - 1440	Abdominal and pelvic anatomy
1440 - 1450	Lumbar and lumbosacral plexus
1450 - 1510	Femoral triangle, thigh, popliteal fossa
1510 - 1540	Lower leg, ankle and foot
1540 - 1610	Theory Evaluation
1610 - 1810	Individual viva [along with refreshments and feedback]
1810:	End of Course

ORGANISING COMMITTEE

Mr Kanay Lakhani

President - Barts and The London Anatomy Society
4th year medical student
iBSc Human Anatomy, Kings College London
General Secretary - National UG Conference for Clinical Anatomy [2013]



Mr Shehzad Kiani

Senior Committee Advisor

4th year medical student
iBScCellular and Molecular Medicine, Bristol University

Ex-President of BL Anatomy Society [2012-2013]

Vice Chair - National UG Conference for Clinical Anatomy [2013]



Mr Abdullatif Aydin

Events Coordinator
Final year medical student
iBSc Human Anatomy, Kings College London
Chair - National UG Conference for Clinical Anatomy [2013]



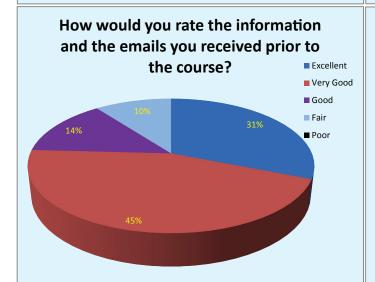
Miss Anum Pervez

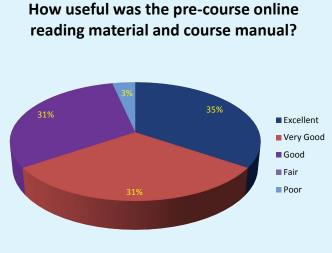
Senior Committee Advisor
Final year medical student
iBSc Human Anatomy, Kings College London
Ex-President of BL Anatomy Society [2011-2012]
Vice Chair - National UG Conference for Clinical Anatomy [2013]

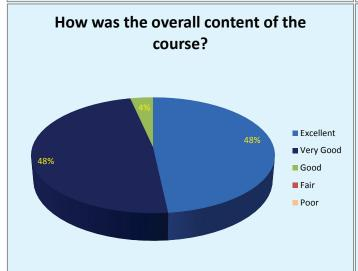


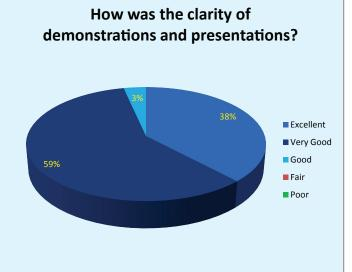


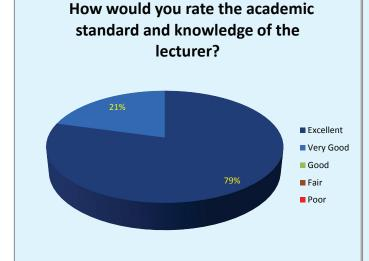


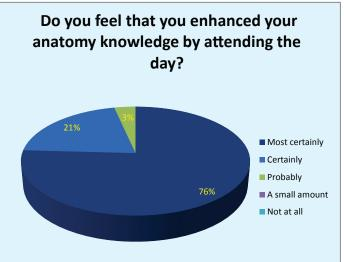




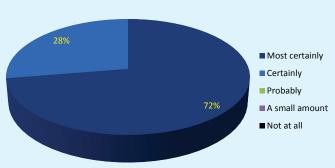




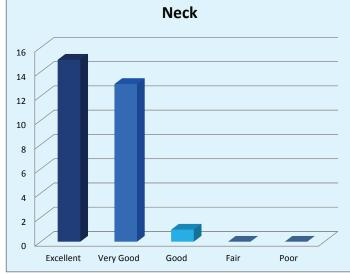


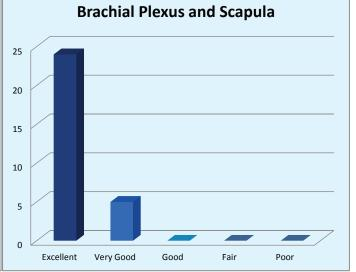


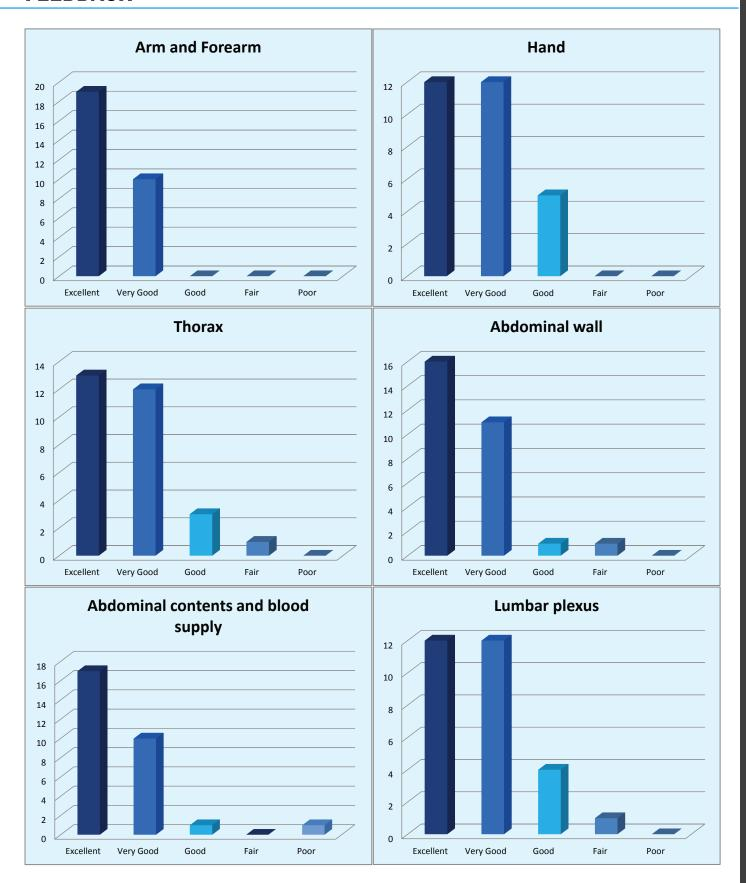


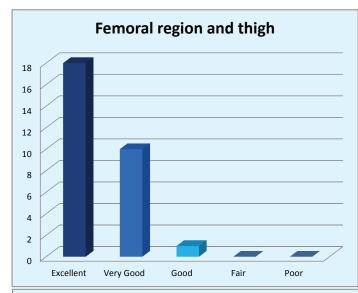


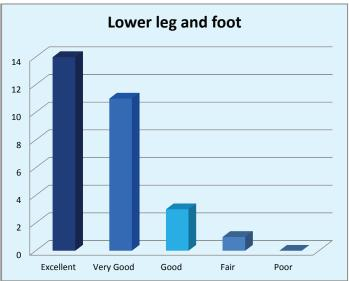


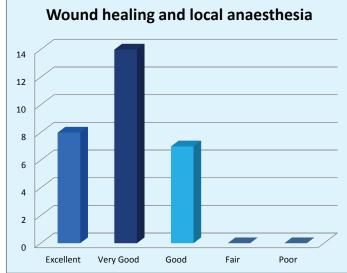




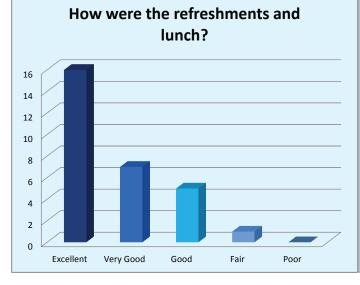


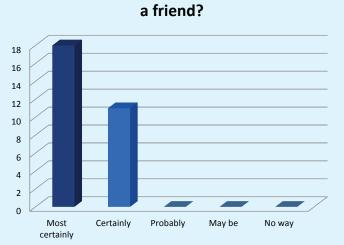




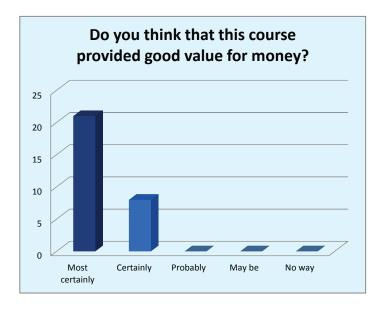


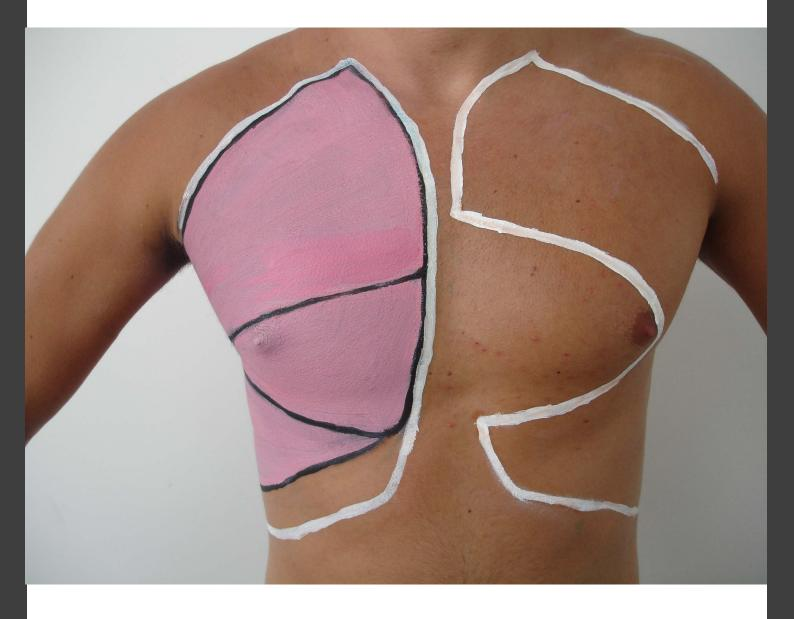






Would you recommend this course to





COMMENTS

The course was really well organized. The lecturer was very good.

Mr. Sheraz Yasin

4th Year Medical Student Barts and the London

Very good course and teaching.

Dr. Ahmad k . Abou-foul

John Radcliffe Hospital, Oxford

Overall the course was very useful. Good job by Doctors Academy. Thank you.

Miss. Don Bosco Cyntha Nishanthi

1st Year Medical Student Barts and the London

It was a good session, though I feel it would have been better if it was groups of about 10 per lecturer.

Alechi Nduka

The course was very useful it taught me more than the undergraduate curriculum.

Mr. Stuart Stokes

5th Year Medical Student University of Sheffield

Very good course. Excellent value for money. Available print outs of ppt presentations or comprehensive handouts would have improved the day. As would a few prosecutions to complement the surface anatomy. Would recommend.

Dr. Simon Tallowin

Foundation Year 2

Queen Elizabeth Medical Centre, Birmingham

Well organised, good use of a surface anatomy model, content was relevant to clinical practice

Dr .Oliver Hudson

1st Year Medical Student

Northern General Hospital, Sheffield

Very useful.

Mr. Prithvi Boyinapalli

5th Year Medical Student Barts and the London

Excellent content and teaching quality. Highly useful. Difficult assessment!

Mr. Dylan Angel

Foundation Year 1
Barts and the London

COMMENTS

Great course, very pertinent to studies and extremely useful/helpful!

Muhammad Hyder Junejo

Was well organised and the teaching was great. Would have been better to spread the course over a weekend as there is a lot of information.

Ernest Lakovlev

Brilliant course overall - pitched at a good level + covered a good amount of information. I don't think this course however should be made available to medical students - I think having some clinical experience is fundamental to understanding the concepts and relevance of anatomy and being able to apply it clinically. But overall a really useful and interesting day. It has given me a great understanding which will help with MRCS revision, being able to teach others at a basic level and most definitely on the wards. Thank you so much!

Dr. Sita Shah

Foundation Year 2 Royal Albert Edward Infirmary, Wigan

Very impressed.

Miss. Rachel Gallears 4th Year Medical Student

University of Liverpool

Very good. Well done.

Dr. Wilson Chan

Foundation Year 2
Princess Royal University Hospital, Orpington

Excellent course, would highly recommend.

Mr. Daniel Hay

4th Year Medical Student Imperial College London

Excellent course, I have never grasped anatomy properly until now. Great preparation for finals. Professor Enoch and the other trainees were friendly and approachable which made it very easy to ask questions.

Dr Sara Leddy

Foundation Year 2

I thoroughly enjoyed this course. The tutors were all very enjoyable. The lunch & snacks were excellent and I learnt a lot of anatomy. It is a very good way to teach what can be a very dry topic.

Ms. Rebecca Bradbury 5th Year Medical Student Barts and the London

COMMENTS

Excellent teaching.

Miss. Jankee Patel

4th Year Medical Student University of Liverpool

The course was very clear and informative. I learnt a lot and would recommend to my friends.

Miss. Thivya Thirukumar

5th Year Medical Student Barts and the London

Very well run course- very informative and relevant for clinical practice. However, it would have been better to have slightly more time to read and answer the questions in the assessment- maybe a pre-printed paper to allow people to work through the questions at their own pace within a given time frame?

Dr. Carina Crouch

University College London

Excellent course! Great for an anatomy-phobe like me!

Mrs. Katherine Jack

5th Year Medical Student Barts and the London

Very useful and appropriate for my stage

Mr. Bilal Gani Taib

5th Year Medical Student University of Liverpool

Very good! Enjoyable as I like anatomy and was a good overall cover, more useful for being quizzed in theatre than (my university's) finals.

Miss. Lucy Grant

5th Year Medical Student Newcastle University

Brilliant teaching; just a lot of information to take in in one day so may have been netter to be a two day course.

Miss. Hayley Sommerville

4th Year Medical Student University of Liverpool

Very good


Dr. Srividya Arya

Trust Grade Doctor Croydon University Hospital, Croydon









TRAINING THE CLINICAL ANATOMY TRAINER — LEVEL 1 (CERTIFIED COURSE)

3RD NOVEMBER 2013 Barts and the London School of Medicine and Dentistry, Whitechapel, London