

Training The Clinical Anatomy Trainer - Level 1

Taught by surgeons, this 'Clinical Anatomy Trainer Level 1' course is intended to provide delegates with a sound understanding of applied clinical anatomy pertinent to senior medical students and foundation doctors. The course is predominantly delivered through surface anatomy demonstration as applied to trauma, assessment of nerve injuries, surgical incisions, & the anatomy encountered during common operative procedures. As of today the Academy has run nine Training the Clinical Anatomy Trainer - Level 1 courses, of which the feedback from those held between the dates of October 2013-14 have been detailed for review in this summary document.

The course uses imaginative artwork to identify important surface anatomy landmarks pertinent to surgical procedures and trauma, complemented by traditional teaching and interactive focus-group workshops that cover the fundamental principles of local and regional anaesthetics, essential concepts in wound healing, and an overview of sutures & suture materials. Successful completion of the course requires the delegate to obtain 70% marks in the above areas, which is formally assessed in the form of spotters and viva-voce. It is intended that on completion of this course a delegate will have sufficient knowledge & understanding to teach their juniors in a formal manner, as successful candidates are provided with a teaching certificate to validate this.

Course Information

Course date: 15th December 2013

Venue: **Education Centre,**

Christie Hospital,

Manchester

Attendance: 15 Delegates

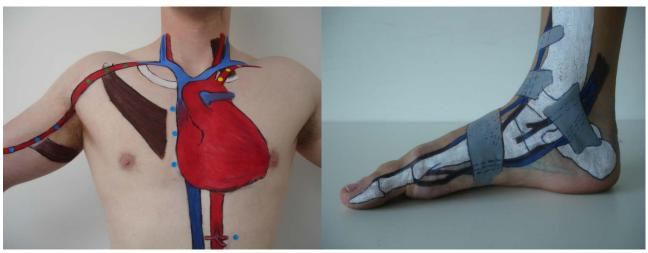
Aimed at: **Medical Students**

> FY1 FY2

Course fee: £25 Student

£45 Doctor





Course Programme

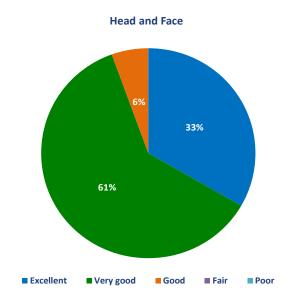
0815 - 0830	Registration
0830 - 0845	Introduction to the course & format
0845 - 0910	Pre-course assessment
0910 - 0920	Discussion & answers to pre-course assessment
0920 - 0950	Brachial plexus & arm
0950 - 1010	Shoulder, scapula & rotator cuff
1010 - 1040	Cubital fossa, forearm, flexor retinaculum & hand

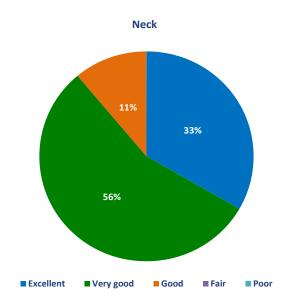
1040 - 1100	Break for Refreshments
1100 - 1120	Scalp & face
1120 - 1145	Neck
1145 - 1155	Thoracic wall
1155 - 1210	Mediastinum, heart, lungs & diaphragm
1210 - 1230	Vascular anatomy of thorax, head and neck and thorax
1230 - 1245	Diaphragm, back & spinal cord
1245 - 1320	Lunch

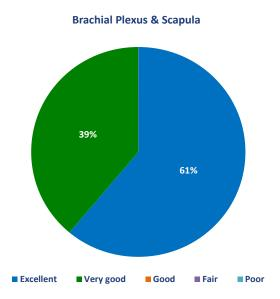
1320 - 1340	Wound healing & sutures
1340 - 1350	Local anaesthetics
1350 - 1415	Transpyloric plane, anterior abdominal wall & inguinal region
1415 - 1440	Abdominal & pelvic anatomy
1440 - 1450	Lumbar & lumbosacral plexus
1450 - 1510	Femoral triangle, thigh, popliteal fossa
1510 - 1540	Lower leg, ankle & foot
1540 - 1610	Theory evaluation
1610 - 1810	Individual viva (along with refreshments & feedback)

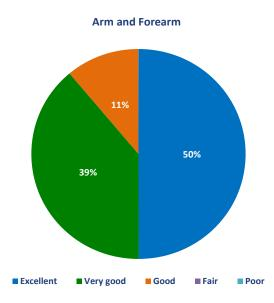
1900 End of Course

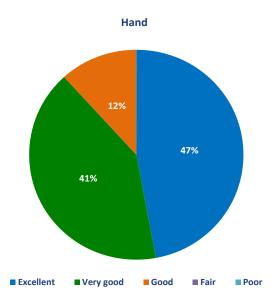
Please note, candidates that have their viva early will finish the course ahead of their colleagues.

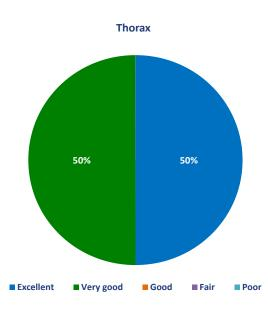


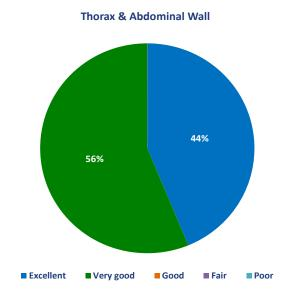


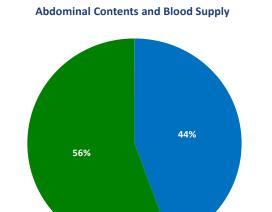












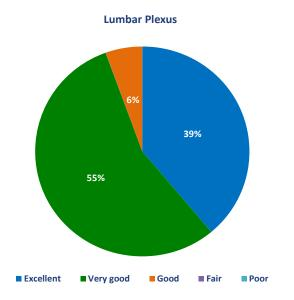
■ Good

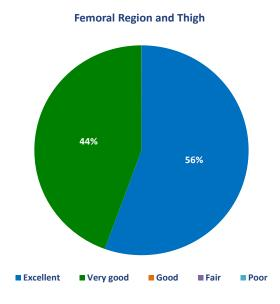
■ Poor

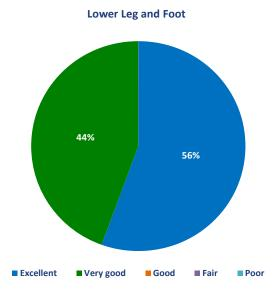
■ Fair

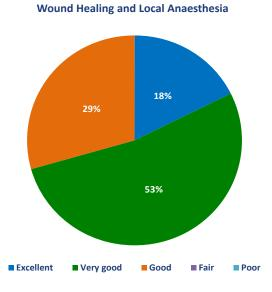
■ Excellent

■ Very good

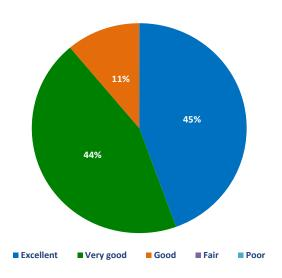




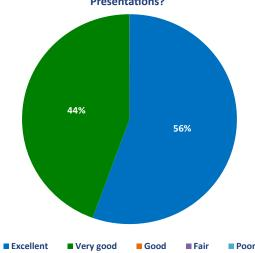




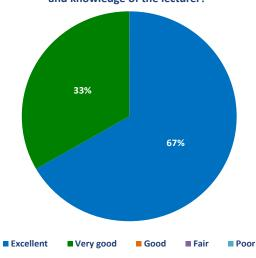




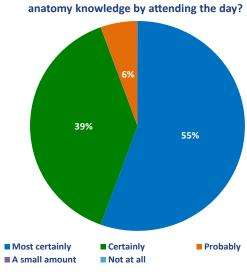
How was the Clarity of Demonstrations and Presentations?



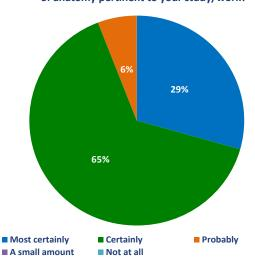
How would you rate the academic standard and knowledge of the lecturer?



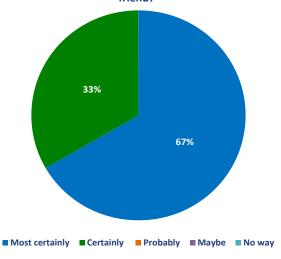
Do you feel that you enhanced your

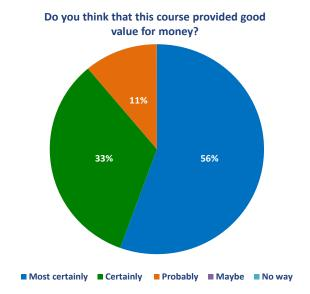


Did the course provide you with an overview of anatomy pertinent to your study/work?



Would you recommend this course to a friend?







Doctors Academy is an UK-based International Non-Profit Organisation comprising of doctors, dentists and scientists that undertakes a diverse range of educational activities globally. The aim of the Academy is to disseminate information and exchange medical knowledge between professionals from diverse backgrounds working in a variety of healthcare settings. This is achieved by the provision of a number of attendance courses, publishing house, online resources and international events/ competitions.

Courses (a selection):

Undergraduate:

- Final Year Medicine and Surgical Revision Courses
- Training the Clinical Anatomy Trainer
- Clinical Anatomy as Applied to Trauma and Emergency Medicine
- Surgical Anatomy of Important Operative Procedures
- Future Surgeons: Key Skills (RCSEd delivered)
- Structured Introduction to Surgical Skills

Postgraduate:

- MRCS Part A
- MRCEM Part A
- MRCS Part B OSCE
- DOHNS: Intensive Revision & OSCE
- Intercollegiate Basic Surgical Skills (RCSEd delivered)
- MRCP PACES Part 2
- FRCS (General Surgery) Exit Exam
- Cadaveric Ultrasound-Guided Musculoskeletal Intervention Course
- Ultrasound-Assisted Botulinum Toxin Injection for Neuromuscular Disorders
- Live Advanced Laparoscopic Colorectal Course



Forthcoming key events:

- International Medical Summer School Manchester, 1st - 5th August 2016
- International Academic and Research Conference Manchester, 6th August 2016
- World University Anatomy Challenge Manchester, 5th August 2016

Publications



publications.doctorsacademy.org

World Journal of Medical Education & Research

Peer-reviewed academic journal with ISSN.

No fee to view, read and download articles No subscription charges No submission fees No manuscript processing fee No publishing fee No cost to read, write or publish!

wjmer.co.uk

Online Revision Resources

DoctorExams consists of 1000s of questions with detailed explanations in MCQ, EMQ, SBA and SAQ formats. Questions are written by the Doctors Academy group of experienced clinicians and clinical academics, with mock exams and feedback on performance included to aid a candidate's focused revision of topics. Based on past exams, these questions are carefully crafted to suit the requirements of undergraduate students & postgraduate trainees undertaking relevant speciality exams.

Resources for:

- Medical Students

- General Surgery Exams

- Dental Students

- Plastic Surgery Exams

- International Entrance Exams

- DOHNS Exams

- MRCS Exams

www.doctorexams.co.uk

www.doctorsacademy.org