

Training The Clinical Anatomy Trainer - Level 1

The aim of this 'Training the Clinical Anatomy Trainer - Level 1' course, which was taught by surgeons, was to provide delegates with a sound understanding of applied clinical anatomy pertinent to senior medical students and foundation doctors. The course was predominantly delivered through surface anatomy demonstration as applied to trauma, assessment of nerve injuries, surgical incisions, and the anatomy encountered during common operative procedures.

The course used imaginative artwork to identify important surface anatomy landmarks pertinent to surgical procedures and trauma. This was complemented by traditional teaching and interactive focus-group workshops which covered the fundamental principles of local and regional anaesthetics, essential concepts in wound healing, and an overview of sutures and suture materials. In order to successfully complete the course, delegates were required to obtain a mark of 70% in the above areas after being formally assessed in the form of spotters and viva-voce. It is hoped that, on completion of this course, delegates gained sufficient knowledge and understanding to teach their juniors in a formal manner. Furthermore, successful candidates were provided with a teaching certificate to validate this.

Course Information

Course date: 14th February 2016

Venue: John Radcliffe Hospital,

Oxford University Hospital,

Oxford

Attendance: 18 Delegates

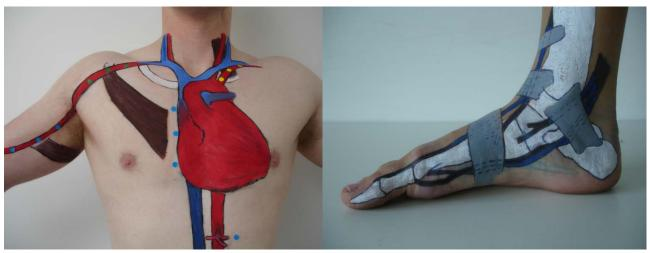
Aimed at: Medical Students

FY1 FY2

Course fee: £30 Student

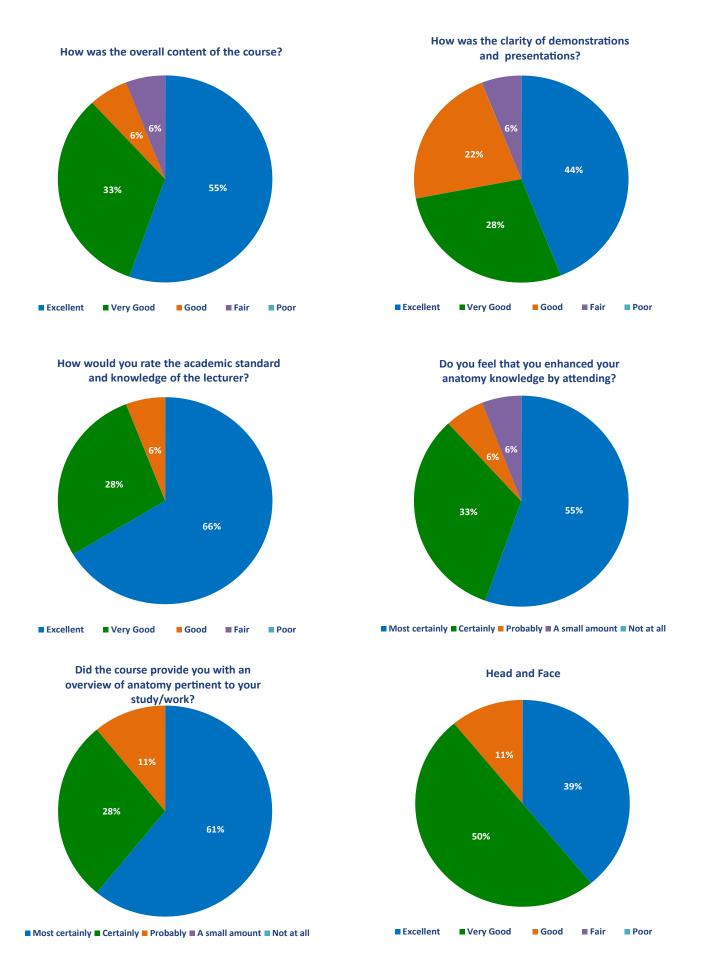
£55 Doctor

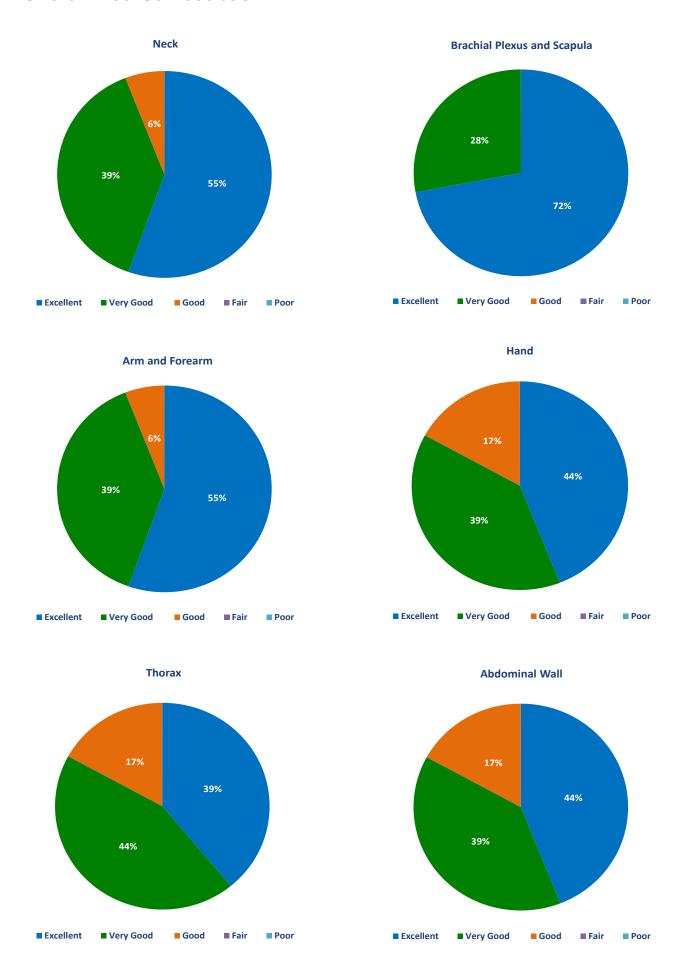


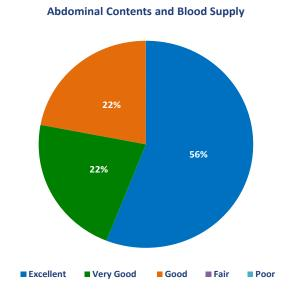


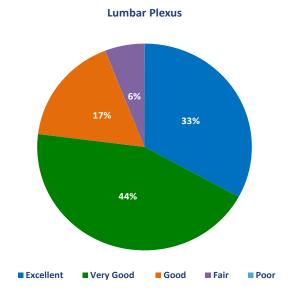
Course Programme

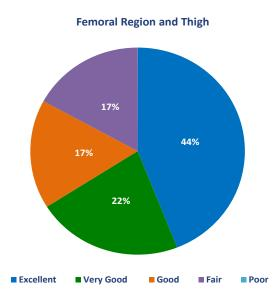
0830 - 0840	Registration
0840 - 0850	Introduction to the course and format
0850 - 0920	Pre-Course Assessment (formative)
0920 - 1030	Upper Limb (Brachial Plexus, Arm, Shoulder, Scapula, Rotator Cuff Cubital Fossa, Forearm)
1030 - 1110	Scalp, Head, Face and Neck
1110 - 1130	Break for Refreshments
1130 - 1150	Lumbar and Lumbosacral Plexus
1150 - 1245	Lower Limb (Femoral Triangle, Thigh, Popliteal Fossa; Lower Leg, Ankle and Foot)
1245 - 1300	Wound Healing and Sutures; Local Anaesthetics
1330 - 1340	Lunch
1330 - 1340 1340 - 1410	Lunch Thoracic Wall, Mediastinum, Heart and Lungs
1340 - 1410	Thoracic Wall, Mediastinum, Heart and Lungs
1340 - 1410 1410 - 1430	Thoracic Wall, Mediastinum, Heart and Lungs Vascular Anatomy Diaphragm; Transpyloric Plane, Anterior Abdominal Wall and Inguinal Region;
1340 - 1410 1410 - 1430 1430 - 1540	Thoracic Wall, Mediastinum, Heart and Lungs Vascular Anatomy Diaphragm; Transpyloric Plane, Anterior Abdominal Wall and Inguinal Region; Abdominal and Pelvic Anatomy



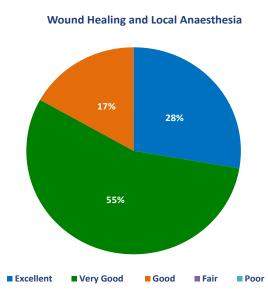


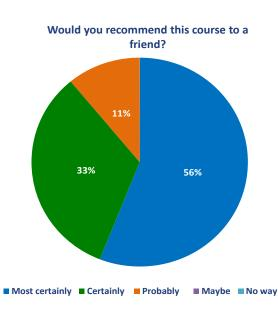


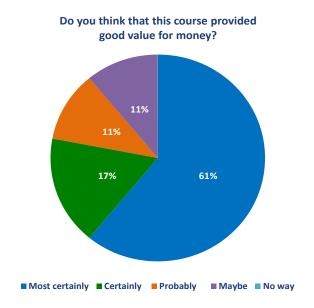












Individual Comments

Excellent course with knowledgeable tutors.
JK Queen's Hospital, Romford
Excellent course! Prof Enoch was fantastic.
NJ Basildon University Hospital, Basildon
This course was great! The teaching was excellent. The teaching was delivered at the appropriate pace.
TA John Radcliffe Hospital, Oxford
Fantastic course: very intense but I learned a huge amount over the weekend.
MW Royal Berkshire Hospital, Reading
Very knowledgeable tutors. Well organized and delivered.
IA Stoke Mandeville Hospital, Aylesbury
Very good course. I found the course useful and relevant to the exam preparation.
SK Lister Hospital, Stevenage
This was an excellent course. The facilitators were knowledgeable and enthusiastic. And the teaching was first class. I would recommend it highly to friends/colleagues and will definitely come back for other courses run by the Doctors Academy.
PC Royal Berkshire Hospital, Reading
Very good teaching. High standard of faculty. Relevant for exam preparation. Content of the course was excellent.
HS University of Oxford, Oxford
Excellent.
KE Victoria Barracks, Windsor

Individual Comments

The overall day was fantastically organized. Thank you.

DR

University of Oxford, Oxford

The lecturer was excellent and delivered the contents of the course in an easy to understand and digest format. The event was well-organized, starting and finishing roughly on time. The clinical anatomy taught was very relevant to my studies.

AM

University of Oxford, Oxford

Excellent course. Very helpful. The course was very well organized, clear explanations, excellent material to help annotate during the day and has significantly helped my anatomy knowledge! Thank you.

HC

Wycombe Hospital, High Wycombe

Professional organization. Well-organized. Kept to time as much as possible. Speakers on the whole were confident and clear in delivery. Highly relevant as I go through med school and beyond into specialty training. Well worth attending.

AH

University of Birmingham

Very good course. I had not heard of Doctors Academy previously. Well organized. The demonstrations and surface anatomy sessions were helpful. I thought the teaching sessions were excellent. Very heavy in terms of info but great to cover everything in 2 days. Excellent value for money. Will be useful when revising for future exams.

LC

John Radcliffe Hospital, Oxford

Fantastic day. Excellent refreshments and very enthusiastic faculty. Ms Goh should be commended for her lovely teaching style.

TG

University of Liverpool



Doctors Academy is a UK-based International Non-Profit Organisation comprising of doctors, dentists and scientists that undertakes a diverse range of educational activities globally. The aim of the Academy is to disseminate information and exchange medical knowledge between professionals from diverse backgrounds working in a variety of healthcare settings. This is achieved by the provision of a number of attendance courses, publishing house, online resources and international events/ competitions.

Courses (a selection):

Undergraduate:

- Final Year Medicine and Surgical Revision Courses
- Training the Clinical Anatomy Trainer
- Clinical Anatomy as Applied to Trauma and Emergency Medicine
- Surgical Anatomy of Important Operative Procedures
- Future Surgeons: Key Skills (RCSEd delivered)
- Structured Introduction to Surgical Skills

Postgraduate:

- MRCS Part A
- MRCEM Part A
- MRCS Part B OSCE
- DOHNS: Intensive Revision & OSCE
- Intercollegiate Basic Surgical Skills (RCSEd delivered)
- MRCP PACES Part 2
- FRCS (General Surgery) Exit Exam
- Cadaveric Ultrasound-Guided Musculoskeletal Intervention Course
- Ultrasound-Assisted Botulinum Toxin Injection for Neuromuscular Disorders
- Live Advanced Laparoscopic Colorectal Course



Forthcoming key events:

- International Medical Summer School Manchester, 31st July to 4th August 2017
- International Academic and Research Conference Manchester, 5th August 2017
- World University Anatomy Challenge Manchester, 4th August 2017

Publications



publications.doctorsacademy.org

World Journal of Medical Education & Research

Peer-reviewed academic journal with ISSN.

No fee to view, read and download articles No subscription charges No submission fees No manuscript processing fee No publishing fee No cost to read, write or publish!

wjmer.co.uk

Online Revision Resources

DoctorExams consists of 1000s of questions with detailed explanations in MCQ, EMQ, SBA and SAQ formats. Questions are written by the Doctors Academy group of experienced clinicians and clinical academics, with mock exams and feedback on performance included to aid a candidate's focused revision of topics. Based on past exams, these questions are carefully crafted to suit the requirements of undergraduate students & postgraduate trainees undertaking relevant speciality exams.

Resources for:

- Medical Students

- General Surgery Exams

- Dental Students

- Plastic Surgery Exams

- International Entrance Exams

- DOHNS Exams

- MRCS Exams

www.doctorexams.co.uk

www.doctorsacademy.org