

Training The Clinical Anatomy Trainer - Level 1

The aim of this 'Training the Clinical Anatomy Trainer - Level 1' course, which was taught by surgeons, was to provide delegates with a sound understanding of applied clinical anatomy pertinent to senior medical students and foundation doctors. The course was predominantly delivered through surface anatomy demonstration as applied to trauma, assessment of nerve injuries, surgical incisions, and the anatomy encountered during common operative procedures.

The course used imaginative artwork to identify important surface anatomy landmarks pertinent to surgical procedures and trauma. This was complemented by traditional teaching and interactive focus-group workshops which covered the fundamental principles of local and regional anaesthetics, essential concepts in wound healing, and an overview of sutures and suture materials. In order to successfully complete the course, delegates were required to obtain a mark of 70% in the above areas after being formally assessed in the form of spotters and viva-voce. It is hoped that, on completion of this course, delegates gained sufficient knowledge and understanding to teach their juniors in a formal manner. Furthermore, successful candidates were provided with a teaching certificate to validate this.

Course Information

Course date: 13th March 2016

Venue: Chancellor's Building,

University of Edinburgh

Attendance: 30 Delegates

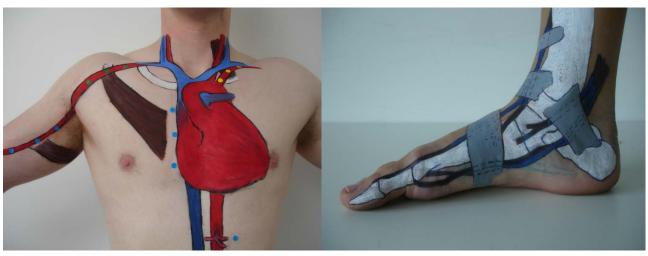
Aimed at: Medical Students

FY1 FY2

Course fee: £30 Student

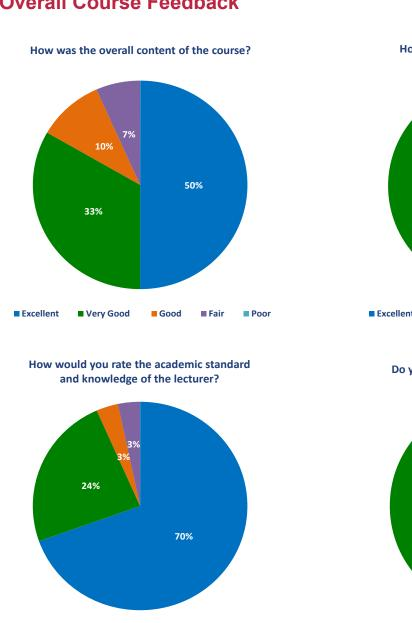
£55 Doctor

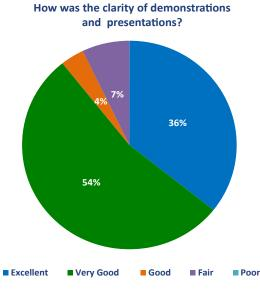


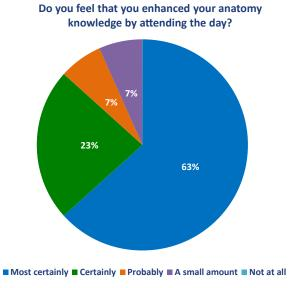


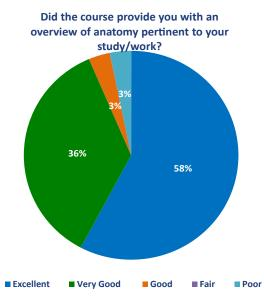
Course Programme

0830 - 0840	Registration
0840 - 0850	Introduction to the course and format
0850 - 0920	Pre-Course Assessment (formative)
0920 - 1030	Upper Limb (Brachial Plexus, Arm, Shoulder, Scapula, Rotator Cuff Cubital Fossa, Forearm)
1030 - 1110	Scalp, Head, Face and Neck
1110 - 1130	Break for Refreshments
1130 - 1150	Lumbar and Lumbosacral Plexus
1150 - 1245	Lower Limb (Femoral Triangle, Thigh, Popliteal Fossa; Lower Leg, Ankle and Foot)
1245 - 1300	Wound Healing and Sutures; Local Anaesthetics
1330 - 1340	Lunch
1330 - 1340 1340 - 1410	Lunch Thoracic Wall, Mediastinum, Heart and Lungs
1340 - 1410	Thoracic Wall, Mediastinum, Heart and Lungs
1340 - 1410 1410 - 1430	Thoracic Wall, Mediastinum, Heart and Lungs Vascular Anatomy Diaphragm; Transpyloric Plane, Anterior Abdominal Wall and Inguinal Region;
1340 - 1410 1410 - 1430 1430 - 1540	Thoracic Wall, Mediastinum, Heart and Lungs Vascular Anatomy Diaphragm; Transpyloric Plane, Anterior Abdominal Wall and Inguinal Region; Abdominal and Pelvic Anatomy









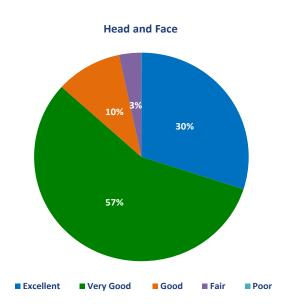
■ Good

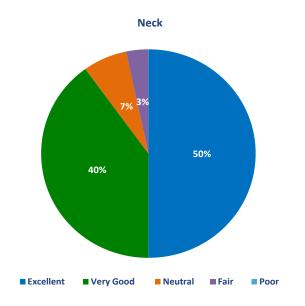
■ Fair

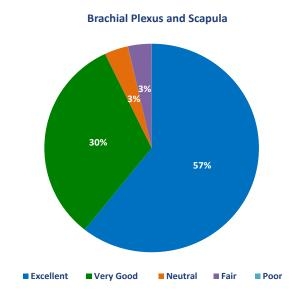
■ Poor

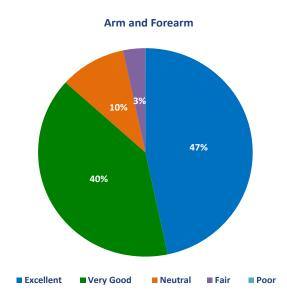
■ Excellent

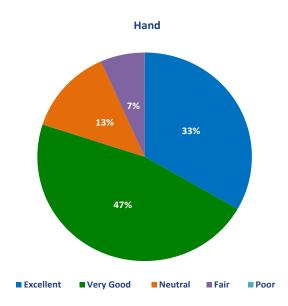
■ Very Good

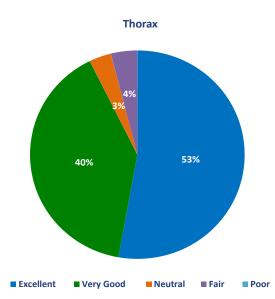


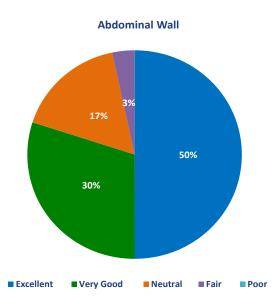


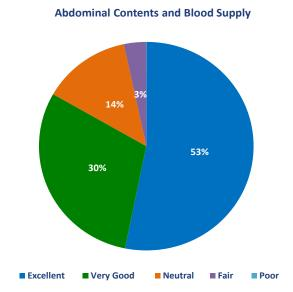


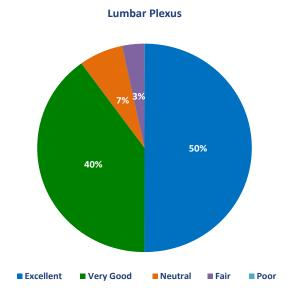


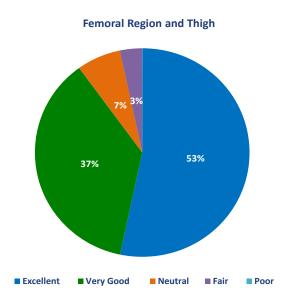


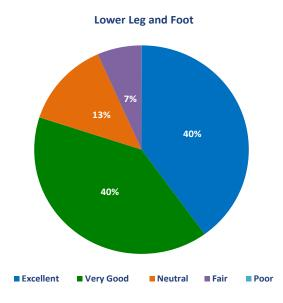


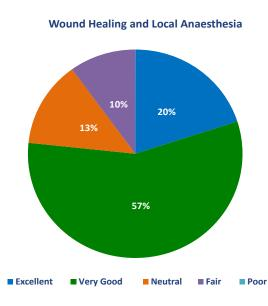


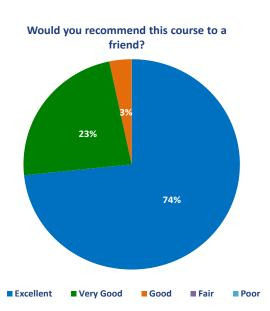


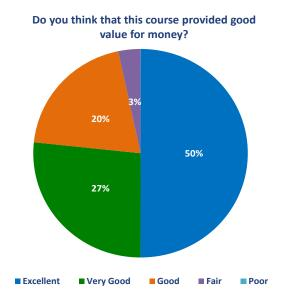












Individual Comments

A very well delivered, formative course.		
AD University of St Andrews, United Kingdom		
Overall an excellent course with a good clinical emphasis.		
SM University of Edinburgh, United Kingdom		
Very good as always. A very high standard of teaching.		
MV Dumfries and Galloway Royal Infirmary, Dumfries, United Kingdom		
The lecturers were very good.		
FK University of Edinburgh, United Kingdom		
Very professional but approachable, very candidate orientated. Very relevant to my work and required knowledge base.		
OM Aberdeen Royal Infirmary, Aberdeen, United Kingdom		
Good course.		
ET University of Edinburgh, United Kingdom		
It was a well designed course with good presentation of information.		
JY University of Glasgow, United Kindgom		
Good.		
SE University of Edinburgh, United Kingdom Pre-course materials were good. Lecturer was very enthusiastic.		
SF University of Edinburgh, United Kingdom		

Individual Comments



YC

Individual Comments

Great.	
	NN University of Edinburgh, United Kingdom
Excellent revision.	CA
	University of Edinburgh
Very good.	IM University of Edinburgh, United Kingdom
Good and relevant.	
	LS University of Edinburgh, United Kingdom
The content of the course and the tutors' knowledge was very pre-course materials were of a very high standard. The couknowledge and will help in my clinical studies.	
	CM University of Edinburgh, United Kingdom
Good.	
	KE University of Edinburgh, United Kingdom
It was well organized and the content was well aimed for m	nedical students.
	TA University of Edinburgh, United Kingdom



Doctors Academy is an UK-based International Non-Profit Organisation comprising of doctors, dentists and scientists that undertakes a diverse range of educational activities globally. The aim of the Academy is to disseminate information and exchange medical knowledge between professionals from diverse backgrounds working in a variety of healthcare settings. This is achieved by the provision of a number of attendance courses, publishing house, online resources and international events/ competitions.

Courses (a selection):

Undergraduate:

- Final Year Medicine and Surgical Revision Courses
- Training the Clinical Anatomy Trainer
- Clinical Anatomy as Applied to Trauma and Emergency Medicine
- Surgical Anatomy of Important Operative Procedures
- Future Surgeons: Key Skills (RCSEd delivered)
- Structured Introduction to Surgical Skills

Postgraduate:

- MRCS Part A
- MRCEM Part A
- MRCS Part B OSCE
- DOHNS: Intensive Revision & OSCE
- Intercollegiate Basic Surgical Skills (RCSEd delivered)
- MRCP PACES Part 2
- FRCS (General Surgery) Exit Exam
- Cadaveric Ultrasound-Guided Musculoskeletal Intervention Course
- Ultrasound-Assisted Botulinum Toxin Injection for Neuromuscular Disorders
- Live Advanced Laparoscopic Colorectal Course



Forthcoming key events:

- International Medical Summer School Manchester, 1st - 5th August 2016
- International Academic and Research Conference Manchester, 6th August 2016
- World University Anatomy Challenge Manchester, 5th August 2016

Publications



publications.doctorsacademy.org

World Journal of Medical Education & Research

Peer-reviewed academic journal with ISSN.

No fee to view, read and download articles No subscription charges No submission fees No manuscript processing fee No publishing fee No cost to read, write or publish!

wjmer.co.uk

Online Revision Resources

DoctorExams consists of 1000s of questions with detailed explanations in MCQ, EMQ, SBA and SAQ formats. Questions are written by the Doctors Academy group of experienced clinicians and clinical academics, with mock exams and feedback on performance included to aid a candidate's focused revision of topics. Based on past exams, these questions are carefully crafted to suit the requirements of undergraduate students & postgraduate trainees undertaking relevant speciality exams.

Resources for:

- Medical Students

- General Surgery Exams

- Dental Students

- Plastic Surgery Exams

- International Entrance Exams

- DOHNS Exams

- MRCS Exams

www.doctorexams.co.uk

www.doctorsacademy.org