

Training The Clinical Anatomy Trainer - Level 1

Taught by surgeons, this 'Clinical Anatomy Trainer Level 1' course is intended to provide delegates with a sound understanding of applied clinical anatomy pertinent to senior medical students and foundation doctors. The course is predominantly delivered through surface anatomy demonstration as applied to trauma, assessment of nerve injuries, surgical incisions, & the anatomy encountered during common operative procedures. As of today the Academy has run nine Training the Clinical Anatomy Trainer - Level 1 courses, of which the feedback from those held between the dates of October 2013-14 have been detailed for review in this summary document.

The course uses imaginative artwork to identify important surface anatomy landmarks pertinent to surgical procedures and trauma, complemented by traditional teaching and interactive focus-group workshops that cover the fundamental principles of local and regional anaesthetics, essential concepts in wound healing, and an overview of sutures & suture materials. Successful completion of the course requires the delegate to obtain 70% marks in the above areas, which is formally assessed in the form of spotters and viva-voce. It is intended that on completion of this course a delegate will have sufficient knowledge & understanding to teach their juniors in a formal manner, as successful candidates are provided with a teaching certificate to validate this.

Course Information

Course date: 30th November 2014

Venue: University of Aberdeen,

Aberdeen

Attendance: 20 Delegates

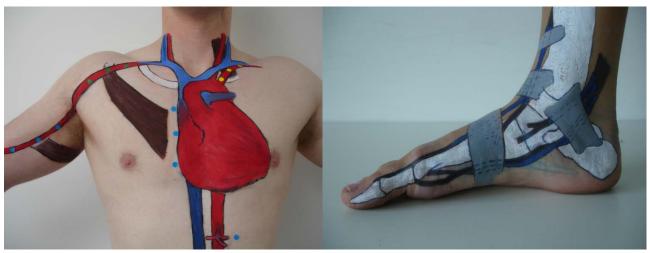
Aimed at: Medical Students

FY1 FY2

Course fee: £30 Student

£55 Doctor





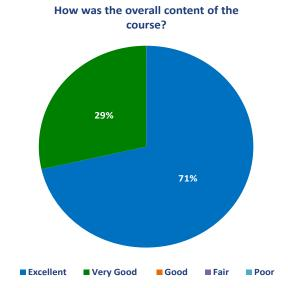
Course Programme

0815 - 0830	Registration
0830 - 0845	Introduction to the course and format
0845 - 0910	Pre-Course Assessment
0910 - 0920	Discussion and Answers to Pre-Course Assessment
0920 - 0950	Brachial plexus and arm
0950 - 1010	Shoulder, scapula and rotator cuff
1010 - 1040	Cubital fossa, forearm, flexor retinaculum and hand

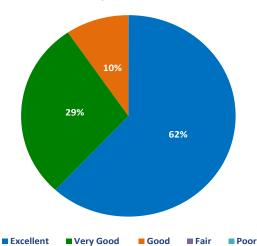
1040 - 1100	Break for refreshments
1100 - 1120	Scalp and face
1120 - 1145	Neck
1145 - 1155	Thoracic wall
1155 - 1210	Mediastinum, Heart and Lungs
1210 - 1230	Vascular anatomy of thorax, head and neck and thorax
1230 - 1245	Diaphragm, back and Spinal Cord
1245 - 1320	Lunch

Course Programme

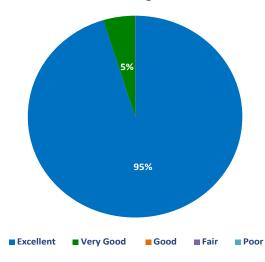
1320 - 1340	Wound healing and sutures
1340 - 1350	Local anaesthetics
1350 - 1415	Transpyloric plane, anterior abdominal wall and inguinal region
1415 - 1440	Abdominal and pelvic anatomy
1440 - 1450	Lumbar and lumbosacral plexus
1450 - 1510	Femoral triangle, thigh, popliteal fossa
1510 - 1540	Lower leg, ankle and foot
1540 - 1610	Theory Evaluation
1610 - 1810	Individual viva [along with refreshments and feedback]
1810	End of Course [candidates who have their viva early will finish the course ahead of their colleagues]



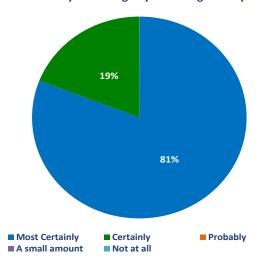




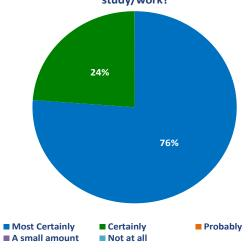
How would you rate the academic standard and knowledge of the lecturer?



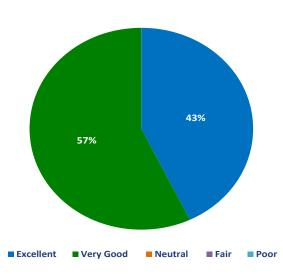
Do you feel that you enhanced your anatomy knowledge by attending the day?

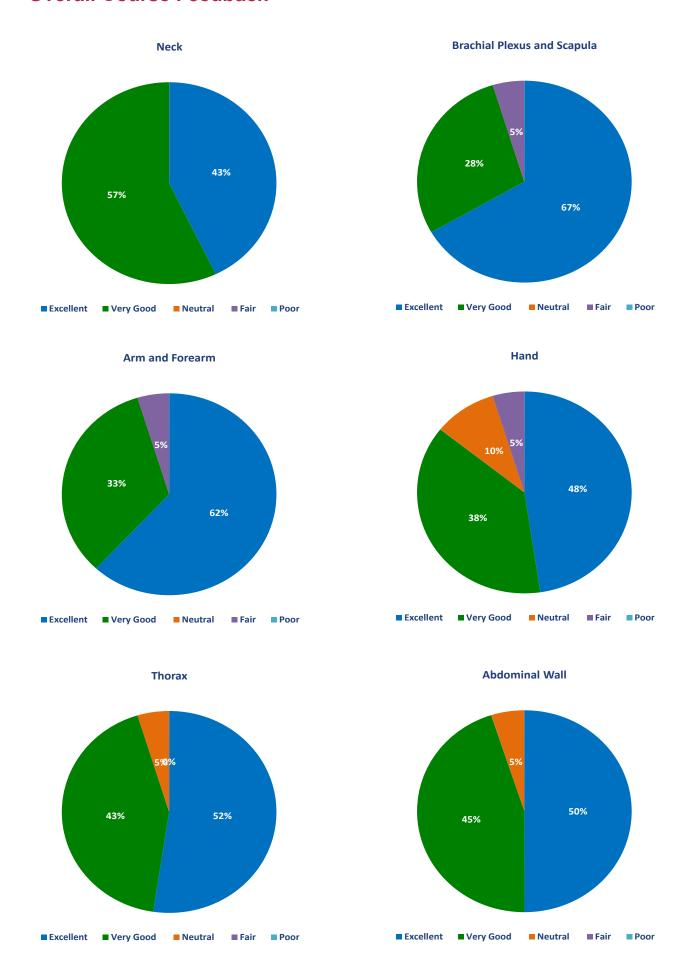


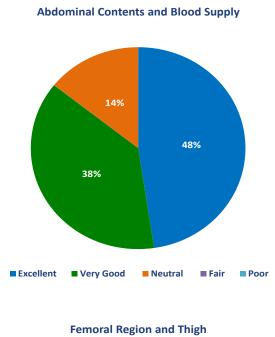
Did the course provide you with an overview of anatomy pertinent to your study/work?

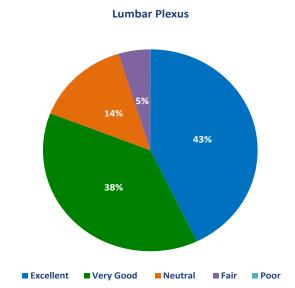


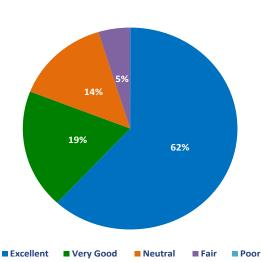
Head and Face

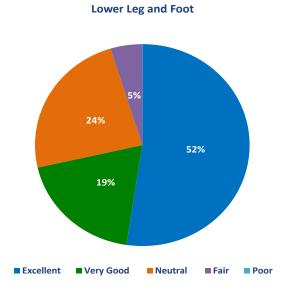


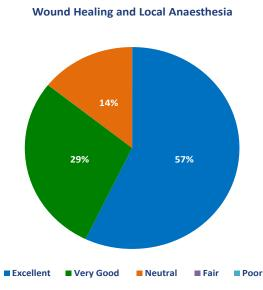




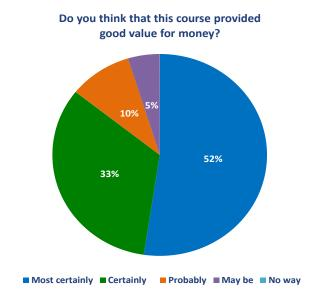












Individual Comments

I have learnt so much throughout the course! It was intense but was so useful!

MS

University of Aberdeen, United Kingdom

Excellent course. Informative and concise. Pre-course material was also very helpful.

AM

University of Aberdeen, United Kingdom

The course was intense but still well balanced in terms of information. I learnt a lot in the day in terms of how to remember things with pneumonic and general revision. It was interactive and geared away from a power point presentation which can be boring so I thought this was a good thing.

AP

University of Aberdeen, United Kingdom

It was a very long and intense day, but overall I think that it has helped a great deal with my anatomy knowledge and understanding.

RC

University of Aberdeen, United Kingdom

Well organised course with high quality teaching. Gives attendees confidence to teach others anatomy.

CG

University of Edinburgh, United Kingdom

Very intense but a great way to help revise.

MA

University of Aberdeen, United Kingdom

Very comprehensive intensive course with good demonstrations and illustrations to remember easily.

HT

University of Aberdeen, United Kingdom

Excellent.

MS

University of Aberdeen, United Kingdom

Very Good:)

YW

University of Aberdeen, United Kingdom

Individual Comments

Great.
JL University of Aberdeen, United Kingdom
Organisation was good, as were the teaching and presentation.
SJ University of Edinburgh, United Kingdom
Very good.
SD Dr Gray's Hospital, Elgin, United Kingdom
it was intense but well-taught within the time set out for it.
SC University of Aberdeen, United Kingdom
I thought this course was very well organised and very helpful to my studies. Thank you.
MA University of Aberdeen, United Kingdom
Very good.
JC University of Aberdeen, United Kingdom
It was a great summary of whole body anatomy, and was taught very well. The anatomy was very relevant and well condensed into the six hours of teaching. The whole day was well organised and well paced.
GG University of Aberdeen
Well organised.
ES University of Aberdeen, United Kingdom
Good revision course for year 3 anatomy exam.
NN University of Aberdeen, United Kingdom

Individual Comments

Really happy that I attended this course and I recommended it to my physician associate students colleagues. Very impressed that refreshments and lunch were offered as I did not expect this with the price of the course. Will like to attend this course again! Many thanks!

CC

University of Aberdeen, United Kingdom



Doctors Academy is an UK-based International Non-Profit Organisation comprising of doctors, dentists and scientists that undertakes a diverse range of educational activities globally. The aim of the Academy is to disseminate information and exchange medical knowledge between professionals from diverse backgrounds working in a variety of healthcare settings. This is achieved by the provision of a number of attendance courses, publishing house, online resources and international events/ competitions.

Courses (a selection):

Undergraduate:

- Final Year Medicine and Surgical Revision Courses
- Training the Clinical Anatomy Trainer
- Clinical Anatomy as Applied to Trauma and Emergency Medicine
- Surgical Anatomy of Important Operative Procedures
- Future Surgeons: Key Skills (RCSEd delivered)
- Structured Introduction to Surgical Skills

Postgraduate:

- MRCS Part A
- MRCEM Part A
- MRCS Part B OSCE
- DOHNS: Intensive Revision & OSCE
- Intercollegiate Basic Surgical Skills (RCSEd delivered)
- MRCP PACES Part 2
- FRCS (General Surgery) Exit Exam
- Cadaveric Ultrasound-Guided Musculoskeletal Intervention Course
- Ultrasound-Assisted Botulinum Toxin Injection for Neuromuscular Disorders
- Live Advanced Laparoscopic Colorectal Course



Forthcoming key events:

- International Medical Summer School Manchester, 1st - 5th August 2016
- International Academic and Research Conference Manchester, 6th August 2016
- World University Anatomy Challenge Manchester, 5th August 2016

Publications



publications.doctorsacademy.org

World Journal of Medical Education & Research

Peer-reviewed academic journal with ISSN.

No fee to view, read and download articles No subscription charges No submission fees No manuscript processing fee No publishing fee No cost to read, write or publish!

wjmer.co.uk

Online Revision Resources

DoctorExams consists of 1000s of questions with detailed explanations in MCQ, EMQ, SBA and SAQ formats. Questions are written by the Doctors Academy group of experienced clinicians and clinical academics, with mock exams and feedback on performance included to aid a candidate's focused revision of topics. Based on past exams, these questions are carefully crafted to suit the requirements of undergraduate students & postgraduate trainees undertaking relevant speciality exams.

Resources for:

- Medical Students

- General Surgery Exams

- Dental Students

- Plastic Surgery Exams

- International Entrance Exams

- DOHNS Exams

- MRCS Exams

www.doctorexams.co.uk

www.doctorsacademy.org