







### **Intercollegiate Basic Surgical Skills**

The Basic Surgical Skills course has been running since 1994, with the involvement of all four UK and Ireland Colleges of Surgeons, and is designed to teach the essential basic technical skills required of a surgeon, instilling good practice at the early stages of training.

Junior Trainees pursuing a career in surgery are expected to be able to perform a range of basic surgical skills prior to commencing specialty surgical training. These skills are not specifically covered during their foundation or core training placements.

The ethos of this Intercollegiate Basic Surgical Skills Course (BSSC) was to instil core surgical skills at the very start of a surgeon's training by teaching the correct basic technique.

Participants were introduced to the principles underpinning the various techniques with individual tuition and under the expert supervision of consultant surgeons. The participants were then assessed throughout the course and are issued with a certificate upon successful completion of the course.

The course was held over two days with a series of demonstrations and extensive hands on sessions. Techniques were practiced using a combination of prepared animal tissue, synthetic models and simulation.



#### Course Information

Course date: 7th - 8th March 2015

Venue: Education Centre,

Christie Hospital Manchester, UK

Attendance: 20 Delegates

Aimed at: FY1 (perquisite - 6 months in

a surgical training post), FY2,

ST1/CT1 & ST2/CT2.

Course fee: £585.00 Full Course Fee

£550.00 RCSEd Affiliate Member

#### **Learning Outcomes**

On completion of this course, participants will be able to:

- Demonstrate an appropriate procedure for 'gowning' and 'gloving' in accordance with recommended standards of practice.
- Tie a variety of reliable knots, including, surgical reef knots and the Aberdeen knot and tying at depth.
- Describe correct handling and use of surgical instruments.
- Suture a variety of tissues, including skin, bowel, vascular tissue and tendons effectively.
- Perform abscess drainage and contaminated wound debridement in accordance with the basic principles of wound management.
- Demonstrate safe fine tissue handling utilising small bowel, vascular and tendon models for basic anastomoses technique.
- Demonstrate an understanding of basic diathermic technique.
- Demonstrate effective management of ergonomic issues commonly encountered in endoscopic surgery.

# **Course Programme**

0830	Registration	
0900	Introduction	Mr Tandon
0910	Gowning and Gloving	Mr Tandon
0940	Handling Instruments	Mr Fisher
1015	Knots (1) - Reef Knot, Instrument Tie Assessment	Mr Tandon/Mr Gajanan
1100	Coffee Break	
1115	Knots (2) - Surgeons Knots, Tie at Depth Assessment	Mr Tandon/Mr Gajanan
1200	Suturing - Needle Manipulation and Driving, Interrupted, Sub-Cuticular, Vertical Mattress Assessment	Mr Anderson
1300	Lunch Break	
1300 1345	Lunch Break  Skin Lesions and LA Techniques - Skin Lesions, Sebaceous Cyst	Mr Fisher
	Skin Lesions and LA Techniques - Skin Lesions,	Mr Fisher Mr Gajanan
1345	Skin Lesions and LA Techniques - Skin Lesions, Sebaceous Cyst	
1345 1430	Skin Lesions and LA Techniques - Skin Lesions, Sebaceous Cyst  Fine Tissue Handling (1) - Tendon Repair, Assisted	
1345 1430 1515	Skin Lesions and LA Techniques - Skin Lesions, Sebaceous Cyst  Fine Tissue Handling (1) - Tendon Repair, Assisted  Coffee Break  Wound Management - Abscess Drainage, Debriding	Mr Gajanan

# **Course Programme**

0830	Registration	
0900	Skills Consolidation/ OSAT	Mr Fisher/ Mr Anderson/ Mr Tandon/ Mr Gajanan
1000	Abdominal Incision and Closure	Mr Anderson
1100	Haemostasis, Ligation in Continuity, Pedicle Ligation, Transfixion	Mr Fisher/ Mr Anderson
1145	Coffee Break	
1200	End to End Bowel Anastomosis - Interrupted, Instrument Tied Knots	Mr Anderson
1315	Lunch Break	
1400	Fine Tissue Handling (2) - Vein Patch Exercise, Assisted	Mr Tandon/ Mr Gajanan
1515	Introduction to Endoscopic Surgery	Mr Selvasekar/ Mr Gajanan
1530	Endoscopic Exercises - Visualisation Tasks, Various Scope Angles, Use of Coaxial Instruments, Manipulation of Non-Coaxial Instruments	All Faculty
1645	Question and Answer Session, Certification	Mr Tandon

### **Faculty List**

### Mr Roop Tandon, MBBS, FRCS

Surgical Skills Tutor – Royal College of Surgeons of Edinburgh

Formerly, Consultant Orthopaedic Surgeon, Wolverhampton Hospital

### Mr Chelliah Selvasekar, MBBS, MD, FRCS (Ed, Glas), FRCS Ed (Gen. Surg)

Consultant General, Laproscopic & Colorectal Surgeon

Christie Hospital, Manchester

### Mr Stuart Enoch, MB, PhD, MRCS (Eng & Edin)

Programme Director

**Doctors Academy Group** 

### Mr Kantappa Gajanan, MBBS, MS

Specialist Doctor in Plastic Surgery

The Christie, Manchester

### Dr Pip Fisher, MB ChB, BSc, MRCGP, DFFP, DRCOG, DTMH, MCommH, PGCertEd

Clinical Lecturer for Social Inclusion

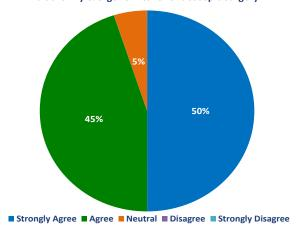
University of Manchester

### Mr Robert Anderson, MD, FRCS

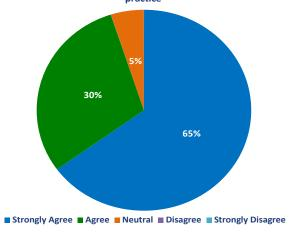
Consultant General Surgeon

Renacres Hospital

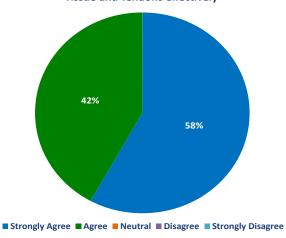
As a result of attending this course, I have improved in my ability to: Explain the principles of good practice in theatre etiquette, knot tying, suturing, haemostasis, anastomosis, surgical diathermy & ergonomics for endoscopic surgery



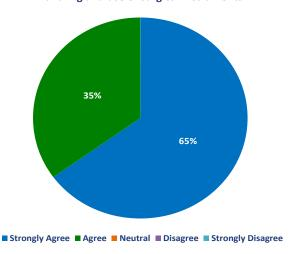
As a result of attending this course, I have improved in my ability to: Demonstrate an appropriate procedure for 'gowning' & 'gloving' in accordance with recommended standards of practice



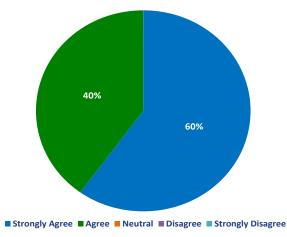
As a result of attending this course, I have improved in my ability to: Suture a variety of Tissues, including Skin, Bowel, Vascular Tissue and Tendons effectively



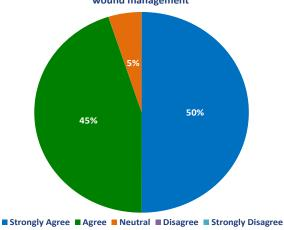
As a result of attending this course, I have improved in my ability to: Describe correct handling and use of surgical instruments



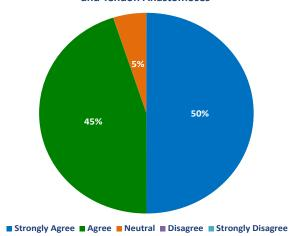
As a result of attending this course, I have improved in my ability to: Tie a variety of reliable Knots, including Surgical Reef Knots, the Aberdeen Knot & Tying at depth



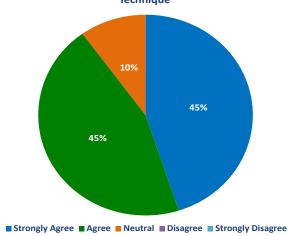
As a result of attending this course, I have improved in my ability to: Perform abscess drainage & contaminated wound debridement in accordance with the basic principles of wound management



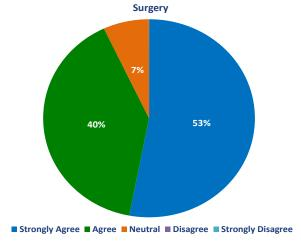
As a result of attending this course, I have improved in my ability to: Demonstrate basic techniques for small Bowel, Vascular and Tendon Anastomoses



As a result of attending this course, I have improved in my ability to: Demonstrate an understanding of basic Diathermic Technique

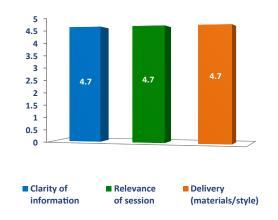


As a result of attending this course, I have improved in my ability to: Demonstrate effective management of Ergonomic Tissue commonly encountered with Endoscopic



Introduction





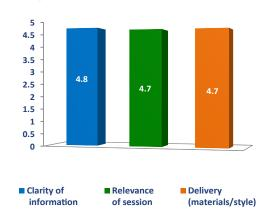
**Gowning and Gloving** 

#### **Handling Instruments**

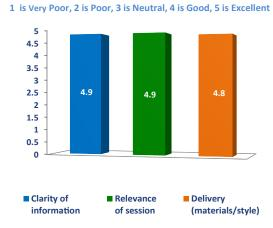




### 1 is Very Poor, 2 is Poor, 3 is Neutral, 4 is Good, 5 is Excellent

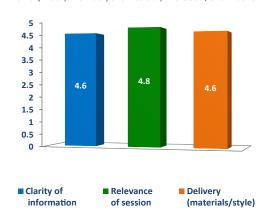


#### Knots (1) Reef knot, Instrument Tie



# Suturing Needle Manipulation & Driving, Interrupted, Sub-Cuticular, Vertical Mattress

#### 1 is Very Poor, 2 is Poor, 3 is Neutral, 4 is Good, 5 is Excellent



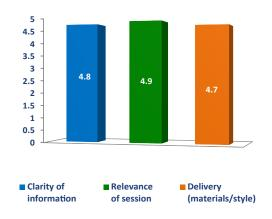
# Fine Tissue Handling (1) Tendon Repair, Assisted

#### 1 is Very Poor, 2 is Poor, 3 is Neutral, 4 is Good, 5 is Excellent



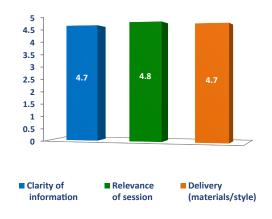
#### Knots (2) Surgeons Knot, tie at Depth

#### 1 is Very Poor, 2 is Poor, 3 is Neutral, 4 is Good, 5 is Excellent



#### Skin Lesions & LA Techniques - Skin Lesions, Subcutaneous Cysts

#### 1 is Very Poor, 2 is Poor, 3 is Neutral, 4 is Good, 5 is Excellent



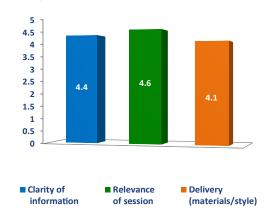
#### Wound Management - Abscess Drainage, Debriding Traumatic Wound

### 1 is Very Poor, 2 is Poor, 3 is Neutral, 4 is Good, 5 is Excellent



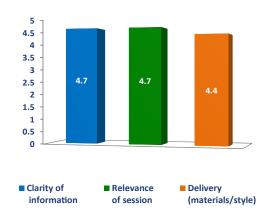
#### **Diathermy (Practical or Seminar)**

#### 1 is Very Poor, 2 is Poor, 3 is Neutral, 4 is Good, 5 is Excellent



#### **Abdominal Incision & Closure**

#### 1 is Very Poor, 2 is Poor, 3 is Neutral, 4 is Good, 5 is Excellent



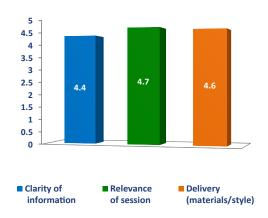
# End to End Bowel Anastomosis - Interrupted, Instrument Tied Knots

#### 1 is Very Poor, 2 is Poor, 3 is Neutral, 4 is Good, 5 is Excellent



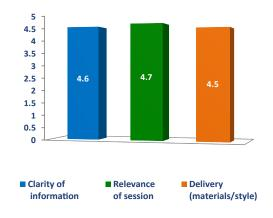
#### Skills Consolidation/OSAT

#### 1 is Very Poor, 2 is Poor, 3 is Neutral, 4 is Good, 5 is Excellent



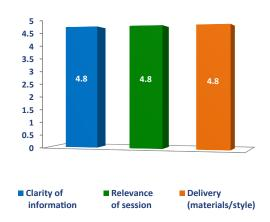
#### Haemostasis - Ligation in Continuity, Pedicle Ligation, Transfixion

#### 1 is Very Poor, 2 is Poor, 3 is Neutral, 4 is Good, 5 is Excellent



#### Fine Tissue Handling (2) Vein Patch Exercise, Assisted

#### 1 is Very Poor, 2 is Poor, 3 is Neutral, 4 is Good, 5 is Excellent



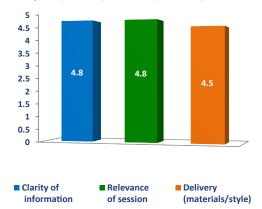
#### **Introduction to Endoscopic Surgery**

1 is Very Poor, 2 is Poor, 3 is Neutral, 4 is Good, 5 is Excellent

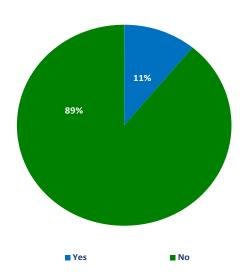


Endoscopic Exercises - Visualisation Tasks, various Scope Angles, use of Coaxial Instruments, Manipulation of non-Coaxial Instruments

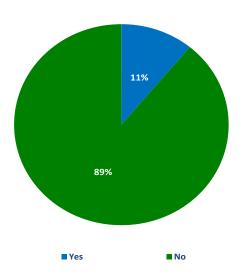
1 is Very Poor, 2 is Poor, 3 is Neutral, 4 is Good, 5 is Excellent



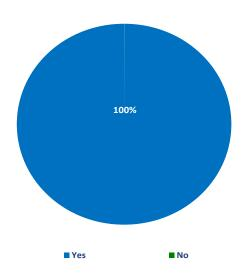
I am a Member/Fellow of RCSEd?



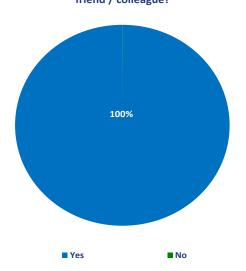
I am an Affiliate Member of RCSEd?

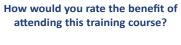


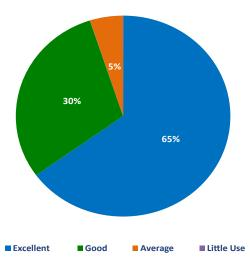
Did this Course meet your Expectations?



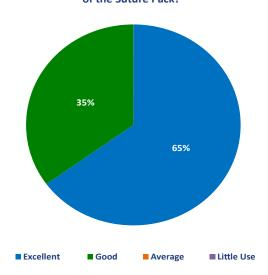
Would you recommend this course to a friend / colleague?



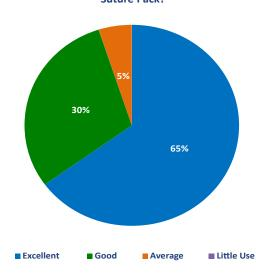




How would you rate the Overall Impression of the Suture Pack?



How would you rate the content of the Suture Pack?



Overall rating of the course

