

Clinical Anatomy and Operative Procedures as Applied to the Thorax & Abdomen

Feedback - October 2015

# Clinical Anatomy and Operative Procedures as Applied to the Thorax & Abdomen

Taught by surgeons, this highly interactive event featured focus-group workshops and individual demonstrations complemented by an overview of essential theoretical information on surgical anatomy. Delegates were taught the anatomy encountered in common procedures, the placement of incisions and the essential principles of surgery.

The sessions also included the anatomical basis in the assessment and management of patients that had been involved in trauma and emergencies. Some examples of the topics covered include: Stab/ gunshot wounds to the thorax and abdomen, chest drain insertion, oesophageal and bowel perforation, liver, kidney and spleen lacerations, abdominal aortic aneurysms and acute abdomen.

The workshops will use imaginative artwork in identifying important surface anatomy landmarks and the underlying structures on live human models.

# Operative anatomy pertinent to the following specialties will be covered:

- Cardiothoracic Surgery
- Vascular Surgery
- General Surgery
- Breast Surgery
- HepatoPancreato Biliary Surgery
- Upper Gastrointestinal Surgery
- Colorectal Surgery
- Transplant Surgery
- Urology

# Course InformationCourse date:31st October 2015Venue:Sir Alexander Fleming Building,<br/>South Kensington Campus,<br/>Imperial College, LondonAttendance:20 Delegates

Aimed at:	Medical Students
	Foundation Year Doctors

Faculty: Surgeons
Course fee: Student £8.50
Doctors £13.50

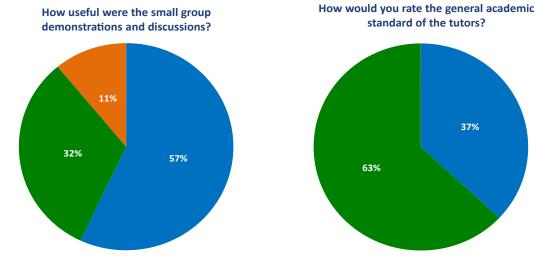


# Course Programme

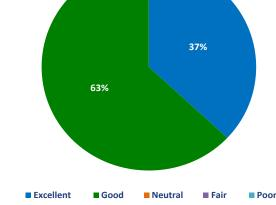
0900 - 0915	Registration
0915 - 0930	Welcome and Introduction
0930 - 1030	Session 1:
	General
	Colorectal
	Transplant
	Urology
	(Including emergencies)
1030 - 1100	Session 2:
	HepatoPancreato Biliary Surgery
	Upper GI Surgery
	(Including emergencies)

Break for refreshments
Session 3:
Cardiac Surgery
Thoracic Surgery
Breast Surgery
Session 4:
Vascular Surgery in:
Abdomen
Lower Limb
Neck and Upper Limb
(Including emergencies)
Summary, Feedback and End of Course

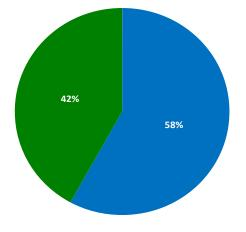
# **Overall Teaching Feedback**



■ Very useful ■ Useful ■ Neutral ■ Limited Usefulness ■ Useless

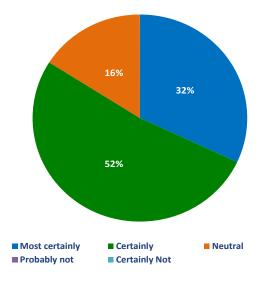


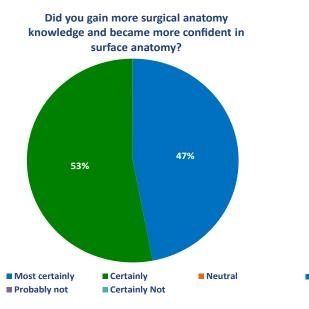




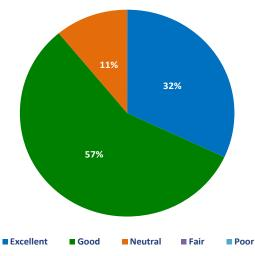
■ Very friendly ■ Friendly ■ Neutral ■ Indifferent ■ Unfriendly

Did the event achieve your objectives?

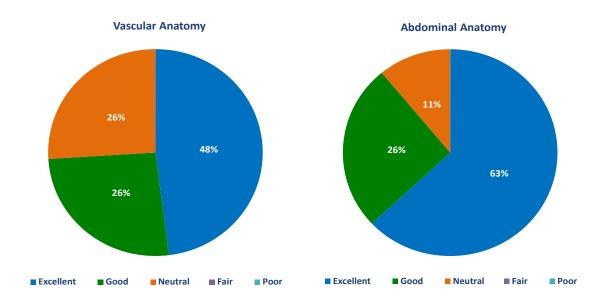




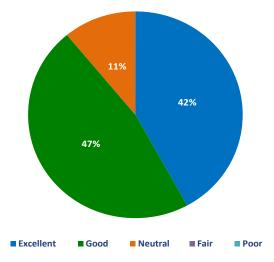
Heart and Lung



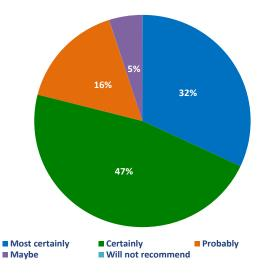
# **Overall Teaching Feedback**



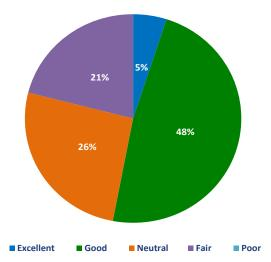




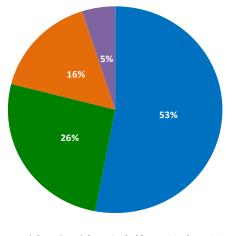




Breast Surgery







■ Most certainly ■ Certainly ■ Probably ■ Maybe ■ Not worth

## **Individual Comments**

The course was very well organised and the speakers are very expereinced in presenting their knowledge.

### ТС

### Barts and the London School of Medicine & Dentistry, UK

Well worth the journey from Nottingham to attend. Really helpful to be taught clinical anatomy for surgery by surgeons.

### TJ King's Mill Hospital, Sutton in Ashfield, UK

Time spent at this course was well worth it. Should this course be available again next year, I would most certainly attend the other components.

### LA St George's, University of London, UK

Very well organised course. Definitely worth the time. Surface anatomy was very good.

### AK

Barts and the London School of Medicine & Dentistry, UK

Fantastic overall. Really enjoyed the direct clinical application of anatomy.

RP

### Milton Keynes General Hospital, Milton Keynes, UK

The contents of the course were good and relevant. The presentations were clear. Will be recommending it to others preparing for the exam.

YR St George's, University of London, UK

Good organisation.

# NK

St George's, University of London, UK

Very good overall.

### EA

### Barts and the London School of Medicine & Dentistry, UK

Course was very good - hadn't done anatomy in over 4 years and it was a very good refresher, very well explained and very well organised.

NK University College London, UK

# **Individual Comments**

Everything was structured well, they managed to fit in so much teaching in such a short amount of time which was really impressive and we all learnt a lot from both sessions, the clinical educators were also very helpful.

### FR University of Leicester, UK

As a first year medical student, I saw the course very much as a means to gain a better understanding of clinical anatomy/an introduction to surface anatomy. The course was well presented and I think to have gained more from the course would have required me to have a greater knowledge of anatomy before I attended the course. I'm glad I attended the course as I enjoyed it and found it useful.

VJ

### Barts and the London School of Medicine & Dentistry, UK

Excellent impression, worth the time maybe a bit of improvement on organisation as there was reorganisation of chairs and room for small group sessions.

MH

### Barts and the London School of Medicine & Dentistry, UK

Very worth my time, thank you!

### RA Imperial College School of Medicine, UK

Very pleased to have attended the course. I thought it was an intelligent use of resources and time to get through a lot of anatomy at a pace that never felt rush. Congratulations.

FM

Wexham Park Hospital, Slough, UK



Doctors Academy is an UK-based International Non-Profit Organisation comprising of doctors, dentists and scientists that undertakes a diverse range of educational activities globally. The aim of the Academy is to disseminate information and exchange medical knowledge between professionals from diverse backgrounds working in a variety of healthcare settings. This is achieved by the provision of a number of attendance courses, publishing house, online resources and international events/ competitions.

### **Courses (a selection):**

### **Undergraduate:**

- Final Year Medicine and Surgical Revision Courses
- Training the Clinical Anatomy Trainer
- Clinical Anatomy as Applied to Trauma and Emergency Medicine
- Surgical Anatomy of Important Operative Procedures
- Future Surgeons: Key Skills (RCSEd delivered)
- Structured Introduction to Surgical Skills

### Postgraduate:

- MRCS Part A
- MRCEM Part A
- MRCS Part B OSCE
- DOHNS: Intensive Revision & OSCE
- Intercollegiate Basic Surgical Skills (RCSEd delivered)
- MRCP PACES Part 2
- FRCS (General Surgery) Exit Exam
- Cadaveric Ultrasound-Guided Musculoskeletal Intervention Course
- Ultrasound-Assisted Botulinum Toxin Injection for Neuromuscular Disorders
- Live Advanced Laparoscopic Colorectal Course



### Forthcoming key events:

- International Medical Summer School Manchester, 1<sup>st</sup> - 5<sup>th</sup> August 2016
- International Academic and Research Conference Manchester, 6<sup>th</sup> August 2016
- World University Anatomy Challenge Manchester, 5<sup>th</sup> August 2016

### **Publications**





### publications.doctorsacademy.org

### World Journal of Medical Education & Research



Peer-reviewed academic journal with ISSN.

No fee to view, read and download articles No subscription charges No submission fees No manuscript processing fee No publishing fee No cost to read, write or publish!

wjmer.co.uk

### **Online Revision Resources**

DoctorExams consists of 1000s of questions with detailed explanations in MCQ, EMQ, SBA and SAQ formats. Questions are written by the Doctors Academy group of experienced clinicians and clinical academics, with mock exams and feedback on performance included to aid a candidate's focused revision of topics. Based on past exams, these questions are carefully crafted to suit the requirements of undergraduate students & postgraduate trainees undertaking relevant speciality exams.

### **Resources for:**

- General Surgery Exams
- Dental Students

- Medical Students

- Plastic Surgery Exams

- DOHNS Exams

- International Entrance Exams
- MRCS Exams

### www.doctorexams.co.uk