

Feedback - January 2025

## The Christie Cadaveric Pelvic Exenteration Course

This highly focused and specialised hands-on cadaveric course covered the key steps and principles involved in pelvic exenteration procedures in colorectal surgery, gynecology, gynae-oncology and urology.

Taught and delivered by world experts in the field the course covered establishing the TME plane, identification and preservation of ureters, anterior and lateral mobilisation of the urinary bladder, incision through endopelvic fascia, management of dorsal vein complex, identification of side wall vasculature and sloping vessels, identification of obturator canal, extended lymphadenectomy, sacrectomy, ELAPE, omentoplasty, mesh reconstruction and flap reconstruction. In addition, the hands-on session included liver mobilisation and ablation, diaphragm peritoneal stripping, omentectomy (greater and lesser), cholecystectomy, splenectomy, salpingo opherectomy, bowel resections and pelvic peritonectomy.

#### **Course Information**

Venue: Manchester Surgical Skills and

Simulation Centre, Stopford Building, University of Manchester

Date: 28th January 2025 (Virtual)

31st January 2025

Attendance: 10 Delegates

Aimed at: Consultant Colorectal Surgeons;

Consultant Oncological Surgeons; Consultant Urological Surgeons;

Consultant Gynaecological

Surgeons;

Clinical Fellows in Colorectal, Gynaecological, Urological and

Oncological Surgery;

Senior Surgical Trainees with interest in Peritoneal Surface Malignancy and Cytoreductive

Surgery

Course Fee: £800.00



## Programme (28th January 2025)

## **Theory Component (Virtual) - Programme**

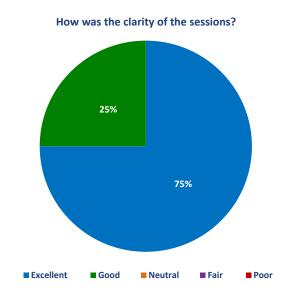
1830 - 1840	Introduction to the course
1840 - 1910	Pelvic anatomy
1910 - 1930	Pelvic Exenteration: Colorectal Principles
1930 - 1950	Pelvic Exenteration: Gynaecological Principles

1950 - 2000	Break
2000 - 2020	Pelvic Exenteration: Urological Principles
2020 - 2050	Cross-Sectional Imaging and Pre-operative Planning
2050 - 2100	Discussion and Close

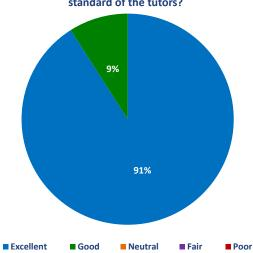
# Programme (31st January 2025)

Time	Session	Location	Facilitators
0845	Coffee and Registration	Seminar Room	All Faculty
0900	Introduction, Objective Setting, Workshop Plan	Seminar Room	Mr Selvasekar/ Mr Sutton
0930	Session 1: Soft tissue exenteration  • Establishing TME plane  • Ureterolysis  • Anterior and lateral mobilisation of bladder  • Incision through endopelvic fascia  • Management of dorsal vein complex	Skills Lab	All faculty
	Demonstration: Hysterectomy Demonstration: Management of dorsal vein complex		Mr Winter-Roach Mr Jeremy Oates
1200	Lunch	Sopford Building	All Faculty
1230	Session 2: Pelvic side wall  Identification of side wall vasculature and isolating vessels  Identification of obturator canal and sciatic nerve  Exposure of ischial spine  Lymphadenectomy  Close abdomen	Skills Lab	All faculty
	Demonstration: Pelvic side wall dissection Demonstration: External iliac vasculature		Mr Paul Sutton Mr Jonathan Ghosh
1400	Afternoon Tea	Seminar Room	All Faculty
1430	Session 3: Bony resections and perineal reconstruction  • Posterior entry into the pelvis  • Osteotomy and division of piriformis/levator  • V-Y reconstruction of perineum	Skills Lab	All faculty
	Demonstration: Prone sacrectomy Demonstration: Perineal reconstruction		Mr Jeremy Holland Mr Nigel Mabvuure
1600	MDT	Seminar Room	Ms Rachael Clifford Ms Rachel Connolly Dr Rohith Kochar
1645	Summary and questions	Seminar Room	Mr Selvasekar/ Mr Sutton
1700	Close	Seminar Room	All faculty

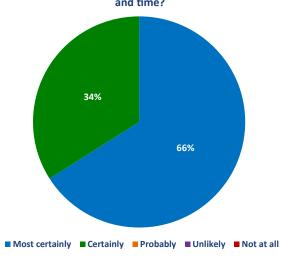
### **Overall Feedback**



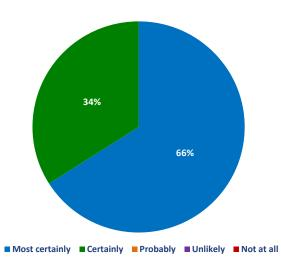




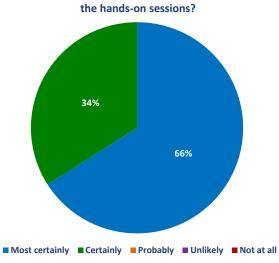
Did you have sufficient hands-on practice and time?



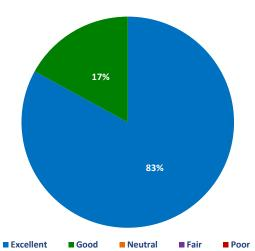
Was the tutor-delegate ratio sufficient?



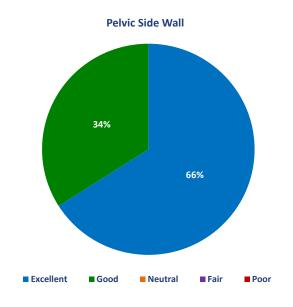
Did you have sufficient supervision during

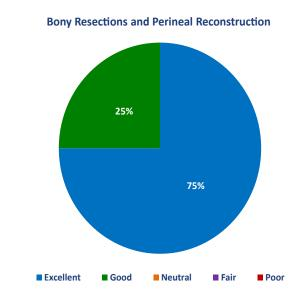


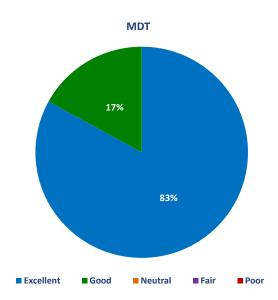
**Soft Tissue Exenteration** 

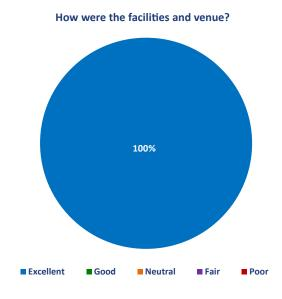


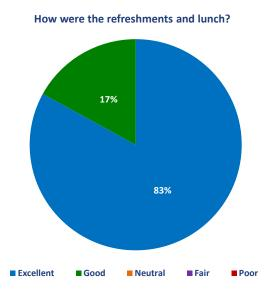
## **Overall Feedback**

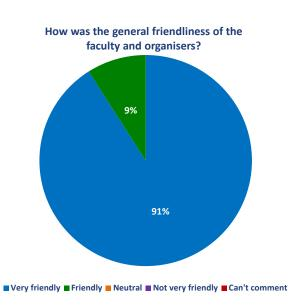




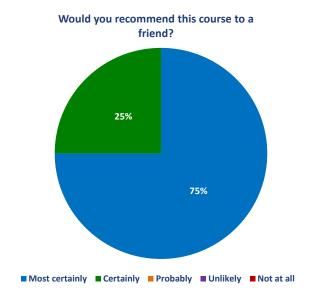


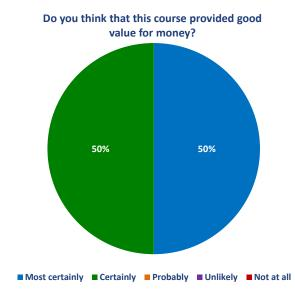


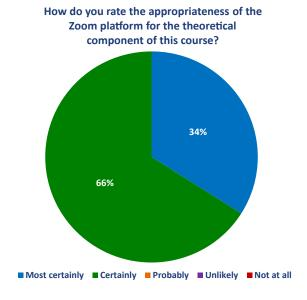




## **Overall Feedback**







## **Individual Comments**

Very good course, I would definitely recommend it.

PG

University Hospitals of Leicester NHS, UK

Excellent course overall. Content and tutors were excellent. Very valuable experience. Huge thank you to the organisers and all the course faculty.

CS

Royal Preston Hospital, Preston, UK

Very good, very relevant.

PA

Christie Hospital NHS, UK

Very informative and to the point, will definitely recommend it to others.

**AK** 

Royal Oldham Hospital, England, UK

The course was well-organised, with excellent teaching and clear presentations. The content was highly relevant to my career in gynecologic oncology, providing valuable insights and practical knowledge. Overall, it was an enriching and beneficial experience.

AK

Aberdeen Royal Infirmary, Aberdeen, UK

Great course with outstanding faculty and tissue.

NK

Southmead Hospital, Bristol, UK



Doctors Academy is a UK-based International Non-Profit Organisation comprising of doctors, dentists and scientists that undertakes a diverse range of educational activities globally. The aim of the Academy is to disseminate information and exchange medical knowledge between professionals from diverse backgrounds working in a variety of healthcare settings. This is achieved by the provision of a number of attendance courses, publishing house, online resources and international events / competitions.

#### Courses (a selection):

#### **Undergraduate:**

- Final Year Medicine and Surgical Revision Courses
- Training the Clinical Anatomy Trainer
- Clinical Anatomy as Applied to Trauma and Emergency Medicine
- Surgical Anatomy of Important Operative Procedures
- Future Surgeons: Key Skills (RCSEd delivered)
- Structured Introduction to Surgical Skills

#### Postgraduate:

- MRCS Part A
- MRCEM Part A
- MRCS Part B OSCE
- DOHNS: Intensive Revision & OSCE
- Intercollegiate Basic Surgical Skills (RCSEd delivered)
- MRCP PACES Part 2
- FRCS (General Surgery) Exit Exam
- Cadaveric Ultrasound-Guided Musculoskeletal Intervention Course
- Ultrasound-Assisted Botulinum Toxin Injection for Neuromuscular Disorders
- Live Advanced Laparoscopic Colorectal Course



#### Forthcoming key events:

- International Medical Summer School
- International Academic and Research Conference
- World University Anatomy Challenge

#### **Publications**



#### publications.doctorsacademy.org

#### **World Journal of Medical Education & Research**



Peer-reviewed academic journal with ISSN.

No fee to view, read and download articles No subscription charges No submission fees No manuscript processing fee No publishing fee No cost to read, write or publish!

wjmer.co.uk

#### **Online Revision Resources**

DoctorExams consists of 1000s of questions with detailed explanations in MCQ, EMQ, SBA and SAQ formats. Questions are written by the Doctors Academy group of experienced clinicians and clinical academics, with mock exams and feedback on performance included to aid a candidate's focused revision of topics. Based on past exams, these questions are carefully crafted to suit the requirements of undergraduate students & postgraduate trainees undertaking relevant speciality exams.

#### Resources for:

- Medical Students

- General Surgery Exams

- Dental Students

- Plastic Surgery Exams

- International Entrance Exams

- DOHNS Exams

- MRCS Exams

www.doctorexams.co.uk

www.doctorsacademy.org