

Focused Communication Skills for DOHNS MRCS Part B (OSCE) / MRCS (ENT)

Feedback - May 2018

# Focused Communication Skills for DOHNS MRCS Part B (OSCE) / MRCS (ENT)

This half-day course allowed the delegate to prepare for the communication skills component of the DOHNS MRCS Part B (OSCE) / MRCS (ENT) examination in a focused and friendly setting. Each delegate received one-to-one tuition, enabling him or her to identify areas of weakness within this field and to improve upon these.

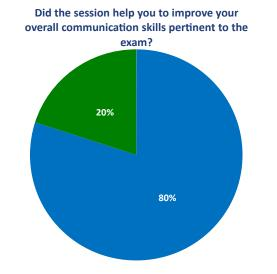
This one-to-one tuition was particularly relevant for those with limited experience in the UK hospital setting and for those who had not completed all of their training in the UK. It allowed the delegate to develop an insight into and to prepare for the communication skills that are tested in the examination, which are based on standard doctor-patient interaction within a clinical setting. This included information giving, information gathering, history taking, breaking bad news, and consent.

Delivered by surgeons and advanced linguistic specialists the teaching session focused more on the literary and linguistic aspects, British phrases, colloquial terminologies, mannerisms, and interpersonal skills - all within the context of the DOHNS exam.

Course Information		
Course date:	25 <sup>th</sup> and 27 <sup>th</sup> May 2018	
Venue:	Doctors Academy Centre, Cardiff, United Kingdom	
Attendance:	8 Delegates	
Aimed at:	Medical Students	
Course fee:	£150.00	

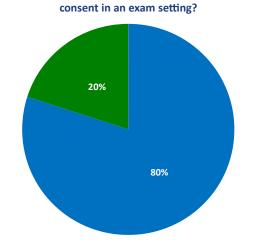


# **Overall Teaching Feedback**

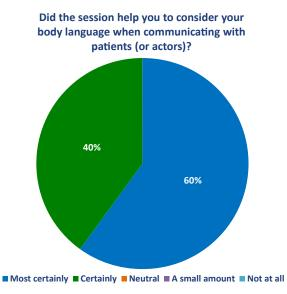


■ Most certainly ■ Certainly ■ Neutral ■ A small amount ■ Not at all

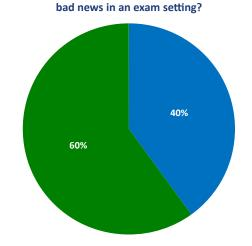
Do you now feel more confident in obtaining



■ Most certainly ■ Certainly ■ Neutral ■ A small amount ■ Not at all

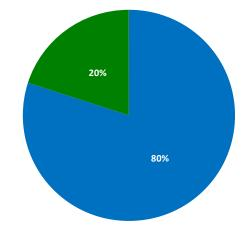


Do you now feel more confident in breaking



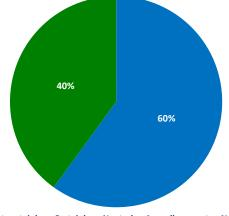
■ Most certainly ■ Certainly ■ Neutral ■ A small amount ■ Not at all

Do you now feel more confident in taking history in an exam setting?



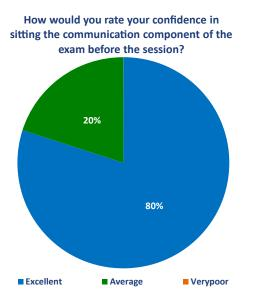
■ Most certainly ■ Certainly ■ Neutral ■ A small amount ■ Not at all

Did the session encourage you to use appropriate words and phrases when communicating with patients (or actors)?

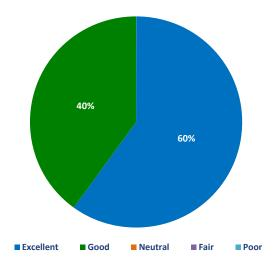


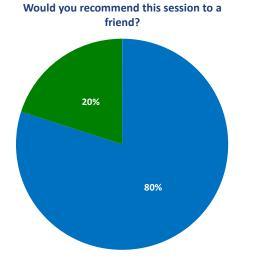
■ Most certainly ■ Certainly ■ Neutral ■ A small amount ■ Not at all

# **Overall Teaching Feedback**



How were the facilities and venue?





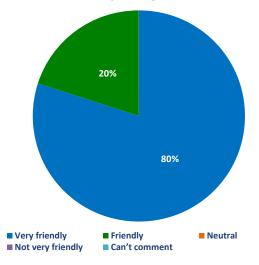
■ Most certainly ■ Certainly ■ Probably ■ Unlikely ■ Not at all

sitting the communication component of the exam after the session?

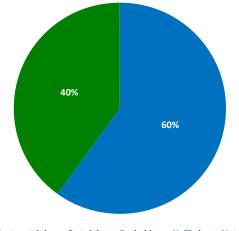
How would you rate your confidence in

Excellent Average Verypoor

How was the general friendliness of the faculty and organisers?



Do you think that this session provided good value for money?



■ Most certainly ■ Certainly ■ Probably ■ Unlikely ■ Not at all

# **Individual Comments**

Excellent, very helpful, I advise everyone to attend this course before sitting the exam.

## MA Sulaimaniyha teaching hospital

The programme organised by the Doctors Academy to train us in basic theory and practical skills for the exam were excellent. It was very well scheduled to cover all major problem areas. The teachers were very warm and friendly, highly encouraging in their attitude towards the students. The topics were very relevant to what is expected of us in the exam. Overall, it was a very fine and enlightening experience.

SK Deen Dayal Upadhyay Hospital, New Delhi

Very good.

MA MINISTRY OF HEALTH, JORDAN

Excellent.. must attend!

TA Royal Gwent Hospital, Newport



Doctors Academy is a UK-based International Non-Profit Organisation comprising of doctors, dentists and scientists that undertakes a diverse range of educational activities globally. The aim of the Academy is to disseminate information and exchange medical knowledge between professionals from diverse backgrounds working in a variety of healthcare settings. This is achieved by the provision of a number of attendance courses, publishing house, online resources and international events/ competitions.

## **Courses (a selection):**

#### **Undergraduate:**

- Final Year Medicine and Surgical Revision Courses
- Training the Clinical Anatomy Trainer
- Clinical Anatomy as Applied to Trauma and Emergency Medicine
- Surgical Anatomy of Important Operative Procedures
- Future Surgeons: Key Skills (RCSEd delivered)
- Structured Introduction to Surgical Skills

#### **Postgraduate:**

- MRCS Part A
- MRCEM Part A
- MRCS Part B OSCE
- DOHNS: Intensive Revision & OSCE
- Intercollegiate Basic Surgical Skills (RCSEd delivered)
- MRCP PACES Part 2
- FRCS (General Surgery) Exit Exam
- Cadaveric Ultrasound-Guided Musculoskeletal Intervention Course
- Ultrasound-Assisted Botulinum Toxin Injection for Neuromuscular Disorders
- Live Advanced Laparoscopic Colorectal Course



#### Forthcoming key events:

- International Medical Summer School Manchester, 6<sup>th</sup> to 10<sup>th</sup> August 2018
- International Academic and Research Conference Manchester, 11<sup>th</sup> August 2018
- World University Anatomy Challenge Manchester, 9<sup>th</sup> and 10<sup>th</sup> August 2018

### **Publications**





# publications.doctorsacademy.org

# World Journal of Medical Education & Research



Peer-reviewed academic journal with ISSN.

No fee to view, read and download articles No subscription charges No submission fees No manuscript processing fee No publishing fee No cost to read, write or publish!

wjmer.co.uk

# **Online Revision Resources**

DoctorExams consists of 1000s of questions with detailed explanations in MCQ, EMQ, SBA and SAQ formats. Questions are written by the Doctors Academy group of experienced clinicians and clinical academics, with mock exams and feedback on performance included to aid a candidate's focused revision of topics. Based on past exams, these questions are carefully crafted to suit the requirements of undergraduate students & postgraduate trainees undertaking relevant speciality exams.

#### **Resources for:**

- General Surgery Exams
- Dental Students

- Medical Students

- Plastic Surgery Exams

- DOHNS Exams

- International Entrance Exams
- MRCS Exams

#### www.doctorexams.co.uk