







Fundamental Principles of Microsurgical Anastomosis, Flap Designs and Tendon Repairs

This hybrid course discussed the fundamental principles of microsurgical anastomosis, flap designs and tendon repairs. The theoretical component of the course was delivered via Zoom on Tuesday 8th November 2022 (1800-2100 hours), and the practical component took place at the College of Physicians and Surgeons of Cardiff, Cardiff Bay on Saturday 12th November 2022 (0830-1800 hours).

Delegates used mounted simulators to practise the basics of microsurgery. They performed microsurgical repairs of nerves and vessels using animal models. They also performed local flaps and Z-plasty on animal models, as well as tendon repairs.

Course Information

Venue: Theoretical Component Held

via Zoom (8th Nov 2022) Practical Component Held at College of Physicians and Surgeons of Cardiff, Cardiff Bay

(12th Nov 2022)

Date: 8th November 2022

12th November 2022

Attendance: 8 Delegates

Aimed at: Core Surgical Trainees

(CT1 and CT2)

Specialty Trainees in Orthopaedic

Surgery (ST3)

Specialty Trainees in Plastic

Surgery (ST3) Trust Doctors Clinical Fellows

Non-Training Registrars in Plastic Surgery, Orthopaedic Surgery and Hand Surgery

Course Fee: £275.00



Programme

Theory Session - 8th November 2022 (1800 – 2030 hours)

Virtual Session Over Zoom

1800 - 1805	Introduction
1805 – 1820	Reconstructive Ladder and Key Principles in Reconstructive Surgery
1820 - 1845	Principles and Techniques in Z-plasty
1845 - 1910	Key Principles in Designing Local Flaps
1910 - 1935	Key Principles in Flexor Tendon
1935 - 2000	Key Principles in Extensor Tendon Repair
2000 - 2030	Indications for Microsurgery and Key Principles in Replant Surgery
2030	End of Theory Session

Practical Session - 12th November 2022 (0845 – 1720 hours)

Doctors Academy Institute and College of Physicians and Surgeons of Cardiff, Cardiff Bay

GROUP 1

0845 – 0900	Introduction to Practical Sessions
0900 – 0950	Practical – Z Plasty
0950 - 1040	Practical - Local Flaps

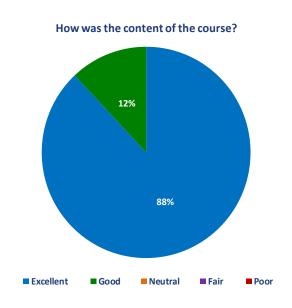
1040 - 1100	Break for Refreshments
1100 - 1150	Practical - Flexor Tendon Repairs
1150 - 1240	Practical – Extensor Tendon Repairs
1240 - 1320	Lunch

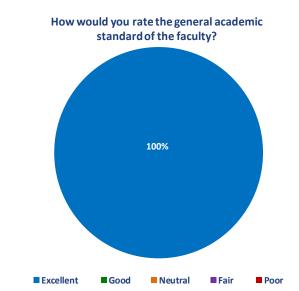
www.d	octorsacad	emv.ora
-------	------------	---------

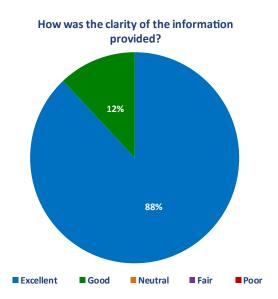
Programme

1320 - 1340	Setting-up Micro Instruments
1340 – 1410	Practice on Glove
1410 – 1520	Practical - Nerve Repair
1520 - 1540	Break for Refreshments
1540 - 1710	Practical – Vessel Repair (Artery and Vein)
1710 – 1720	Summary and End of Course
GROUP 2	
0845 – 0900	Introduction to Practical Sessions
0900 - 0920	Setting-up Micro Instruments
0920 - 0950	Practice on Glove
0950 - 1100	Practical - Nerve Repair
0950 - 1100 1100 - 1120	Practical - Nerve Repair Break for Refreshments
1100 - 1120	Break for Refreshments
1100 - 1120 1120 - 1250	Break for Refreshments Practical – Vessel Repair (Artery and Vein)
1100 - 1120 1120 - 1250 1250 - 1330	Break for Refreshments Practical – Vessel Repair (Artery and Vein) Lunch
1100 - 1120 1120 - 1250 1250 - 1330 1330 - 1420	Break for Refreshments Practical – Vessel Repair (Artery and Vein) Lunch Practical – Z Plasty
1100 - 1120 1120 - 1250 1250 - 1330 1330 - 1420 1420 - 1510	Break for Refreshments Practical – Vessel Repair (Artery and Vein) Lunch Practical – Z Plasty Practical - Local Flaps
1100 - 1120 1120 - 1250 1250 - 1330 1330 - 1420 1420 - 1510 1510 - 1520	Break for Refreshments Practical – Vessel Repair (Artery and Vein) Lunch Practical – Z Plasty Practical - Local Flaps Break for Refreshments
1100 - 1120 1120 - 1250 1250 - 1330 1330 - 1420 1420 - 1510 1510 - 1520 1520 - 1610	Break for Refreshments Practical – Vessel Repair (Artery and Vein) Lunch Practical – Z Plasty Practical - Local Flaps Break for Refreshments Practical - Flexor Tendon Repairs

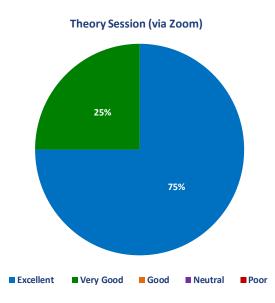
Overall Feedback

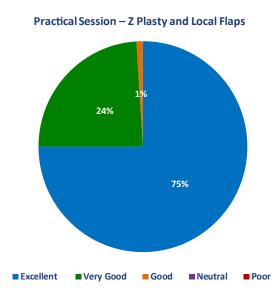




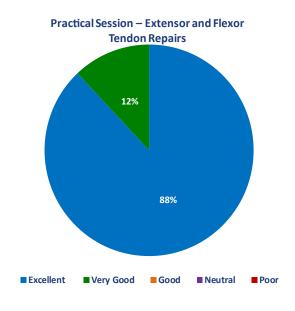


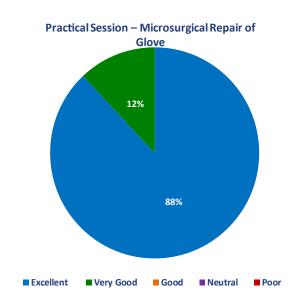


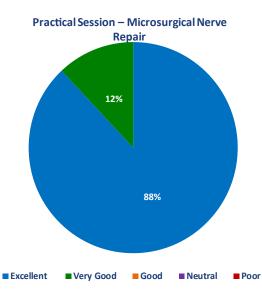


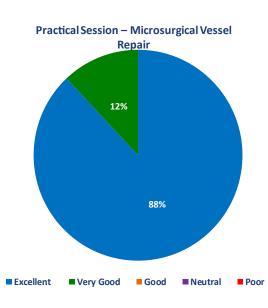


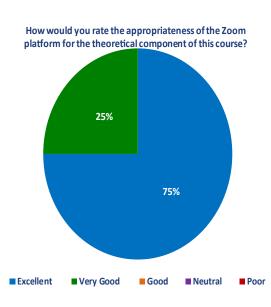
Overall Feedback

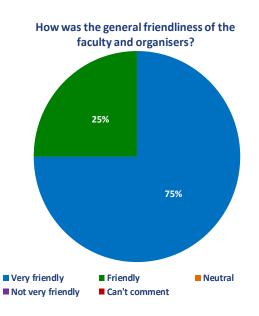




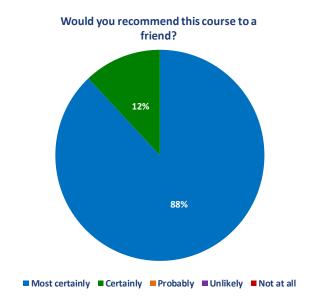


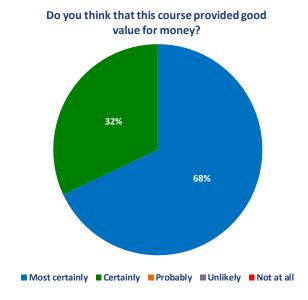






Overall Feedback





Individual Comments

Excellent teaching as always. I feel like my confidence has increased and that these were the tips and tricks to micro that I needed to perform in my day to day practice.

CK

Excellent.

MK

Queen Elizabeth hospital, Birmingham, UK

Got enough time for hands on practice, good support from faculty.

AL

North Bristol Trust, UK

Very good.

MA

Withybush General Hospital, Wales, UK

Very good teaching especially the practical sessions are very helpful.

ML

Queen Elizabeth Hospital, Birmingham, UK

Great course, engaging and comprehensive. Thanks!

RF

Royal Stoke University Hospital, Stoke-on-Trent, UK



Doctors Academy is a UK-based International Non-Profit Organisation comprising of doctors, dentists and scientists that undertakes a diverse range of educational activities globally. The aim of the Academy is to disseminate information and exchange medical knowledge between professionals from diverse backgrounds working in a variety of healthcare settings. This is achieved by the provision of a number of attendance courses, publishing house, online resources and international events / competitions.

Courses (a selection):

Undergraduate:

- Final Year Medicine and Surgical Revision Courses
- Training the Clinical Anatomy Trainer
- Clinical Anatomy as Applied to Trauma and Emergency Medicine
- Surgical Anatomy of Important Operative Procedures
- Future Surgeons: Key Skills (RCSEd delivered)
- Structured Introduction to Surgical Skills

Postgraduate:

- MRCS Part A
- MRCEM Part A
- MRCS Part B OSCE
- DOHNS: Intensive Revision & OSCE
- Intercollegiate Basic Surgical Skills (RCSEd delivered)
- MRCP PACES Part 2
- FRCS (General Surgery) Exit Exam
- Cadaveric Ultrasound-Guided Musculoskeletal Intervention Course
- Ultrasound-Assisted Botulinum Toxin Injection for Neuromuscular Disorders
- Live Advanced Laparoscopic Colorectal Course



Forthcoming key events:

- International Medical Summer School
- International Academic and Research Conference
- World University Anatomy Challenge

Publications



publications.doctorsacademy.org

World Journal of Medical Education & Research



Peer-reviewed academic journal with ISSN.

No fee to view, read and download articles No subscription charges No submission fees No manuscript processing fee No publishing fee No cost to read, write or publish!

wjmer.co.uk

Online Revision Resources

DoctorExams consists of 1000s of questions with detailed explanations in MCQ, EMQ, SBA and SAQ formats. Questions are written by the Doctors Academy group of experienced clinicians and clinical academics, with mock exams and feedback on performance included to aid a candidate's focused revision of topics. Based on past exams, these questions are carefully crafted to suit the requirements of undergraduate students & postgraduate trainees undertaking relevant speciality exams.

Resources for:

- Medical Students

- General Surgery Exams

- Dental Students

- Plastic Surgery Exams

- International Entrance Exams

- DOHNS Exams

- MRCS Exams

www.doctorexams.co.uk

www.doctorsacademy.org