





# The Royal College of Surgeons of Edinburgh Future Surgeons: Key Skills

This one day Consultant-led course is specifically aimed at providing junior doctors with the intention of pursuing a career in surgery with a structured programme to learn basic surgical skills and techniques; through the introduction of safe basic surgical techniques that are common to all surgical practices.

### Features & Highlights:

- Tutored and supervised by Consultant surgeons from various disciplines.
- Practical course with a high tutor-to-participant ratio.
- Delivered using a series of tutor demonstrations and hands-on sessions where participants work on animal tissue.
- An official course of The Royal College of Surgeons of Edinburgh specifically aimed at junior doctors intending to pursue a career in surgery.
- Certificate for portfolio from The Royal College of Surgeons of Edinburgh and Doctors Academy.

#### **Course Information**

Course date: 6th April 2013

Venue: Education Centre

The Christie Hospital Manchester, UK

Attendance: 15 Delegates

Aimed at: Junior doctors interested in

pursing a career in surgery.

**Senior Medical Students also** 

welcome.

Course fee: £75.00

Run in partnership with:





#### **Learning Outcomes:**

- Demonstrate safe practice when gowning and gloving.
- Handle commonly used surgical instruments in a safe and effective manner.
- Create secure 'Reef' and 'Surgeons' knots.
- Pick up and safely drive a needle through tissue with accurate bite placement.
- Perform an interrupted suture close to a wound.
- Demonstrate the steps for excising a skin lesion under local anaesthesia.
- Excise a subcutaneous cyst.
- · Drain a superficial abscess.
- Perform the steps to debride a traumatic wound.
- · Perform basic techniques used for endoscopy.
- · Explain the principles of using safe diathermy.

## **Course Programme**

08:30	Registration		
08:50	Introduction	Seminar Room	Mr C Selvasekar/ Mr K Gajanan
09:00	Gowning and Gloving	Wet lab (demo & practice)	Mr R Tandon
09:40	Handling Instruments	Wet lab (demo & practice)	Mr G Hooper
10:15	<ul><li>Knot-tying (1)</li><li>Reef knot</li><li>Instrument tie</li></ul>	Wet lab (demo & practice)	Mr R Tandon

11:00 - 11:15	Refreshment Break			
11:15	<ul><li>Knot-tying (2)</li><li>Surgeon knot</li><li>Tie at depth)</li></ul>	Wet lab (demo & practice)	Mr R Tandon	
12:00	Suturing  • Needle Manipulation  • Interrupted Sutures  • Sub-cuticular absorbable sutures  • Assisting  • Continuous suture	Wet lab (demo & practice)	Mr Anderson/ Mr R Tandon/ Mr K Gajanan	

13:00 - 13:40	Lunch Break			
13:40	LA Techniques, Skin Lesions & Wound Management  • Skin lesions  • Cyst removal  • Abscess drainage & excision  • Debridement	Wet lab (demo & practice)	Mr G Hooper	
14:40	Diathermy	Wet lab (Lecture/Practice)	Mr G Hooper	
15:10	Laparoscopy Skills  • Hand-eye co-ordination  • Polo mints exercise  • Sugar cubes exercise	Wet lab (Structured practice)	Mr C Selvasekar	
16:10	Question and answer session	Seminar room	ALL	
16:30	Feedback and close			

### **Faculty**

### Mr Roop Tandon, MBBS, FRCS

Course Convenor Retired Consultant Orthopaedic Surgeon, Wolverhampton Hospital Surgical Tutor - RCS Edinburgh

### Mr Chelliah Selvasekar, MBBS, MD, FRCS (Ed, Glas), FRCS Ed (Gen. Surg)

Course Facilitator and Local Coordinator
Consultant General, Laparoscopic & Colorectal Surgeon
Christie NHS Foundation Trust, Manchester

### Mr Geoffrey Hooper, MB ChB, MMSc, MD, FRCS, FRCSEd (Orth)

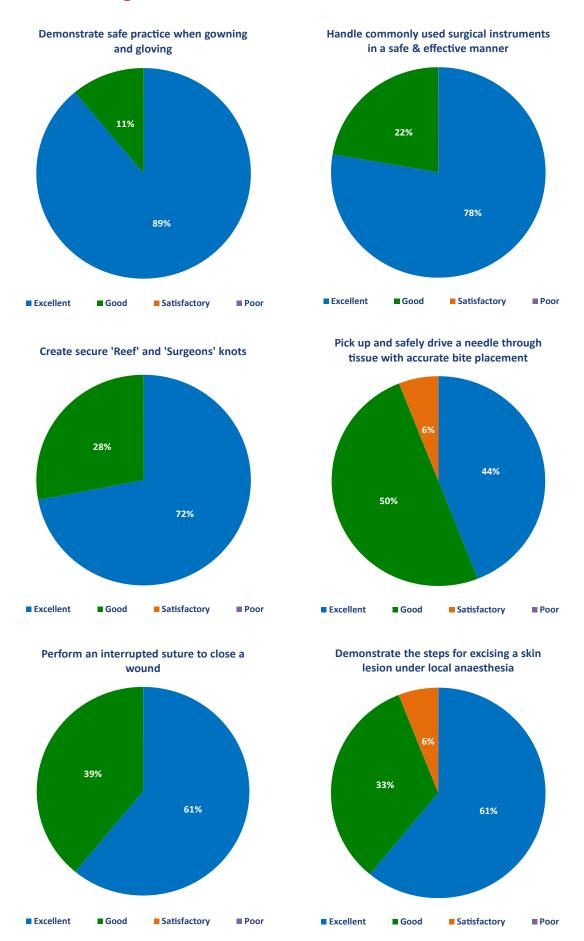
Retired Consultant Orthopaedic Surgeon, St. John's Hospital, Livingston Surgical Tutor - RCS Edinburgh

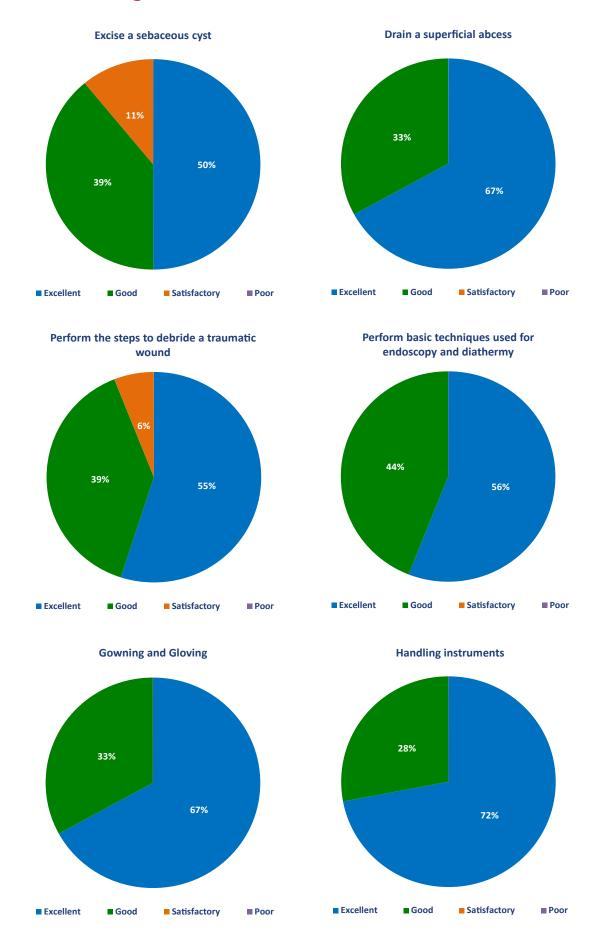
### Mr Jeyaram Srinivasan, MBBS, DNB, FRCS Ed., FRCS Ed. (Plast)

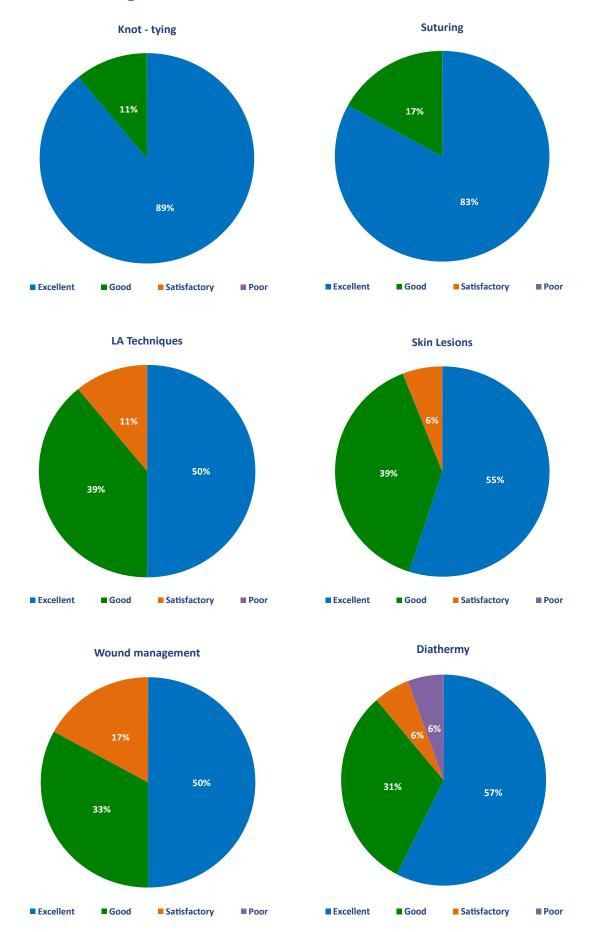
Consultant Plastic, Reconstructive & Hand Surgeon Lancashire Teaching Hospitals, Preston

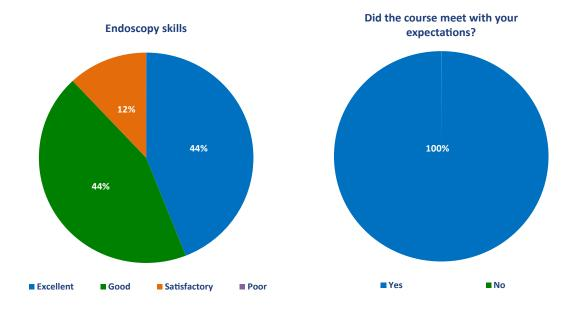
### Mr Marius Paraoan, MD, FRCS (Gen. Surg)

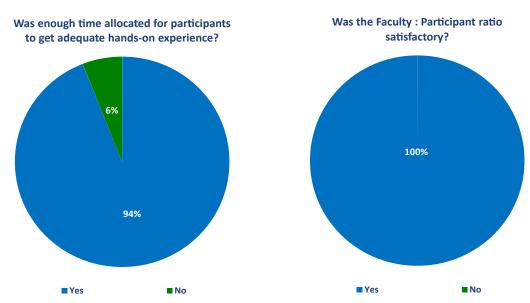
Consultant General and Colorectal Surgeon Wrightington, Wigan and Leigh NHS Foundation Trust

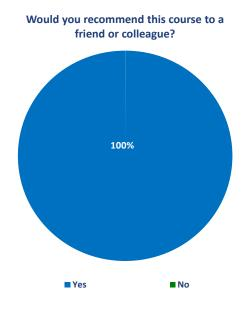












### **Individual Comments**

The teaching was dazzling. The preparation was perfect. The welcoming atmosphere.

The way of teaching is very nice. Very cooperative junior staff.

Suturing with someone observing. Diathermy. Gowning and Gloving

Gowning and Gloving. Knot – tying. Wound management and LA Techniques.

The time taken and demonstration of knot – tying. Good student-teacher ratio.

Individual help tailored to participants needs. Very creative with animal tissues. Very relevant for medical students and foundation doctors.

Knot-tying. Practice. Suturing.

Faculty was very helpful. Good progress through skills in a sensible order. Good equipment and use of real tissue.

Focus on basic and fundamental skills. Giving confidence to do some basic skills. Experienced surgeons there to give assistance.

Step by step approach/progression of skills. Good range of activities. Good facilitators.

The ratio was great. Great, experienced teachers available.

Good teacher/student ratio. Well equipped.

Knot – tying. Gowning and Gloving although surgical hands-on video could have been showed.

I liked the emphasis on basic introductory aspects of surgery (eg., Gowning and Gloving) and the detail into which was taught. Having material to have a hands-on experience. Learning how to handle instruments properly.

Faculty: participant ratio was excellent. Given hands-on experience on everything.

One to one teaching. Pinpoint our weakness and our mistakes, giving useful advice. Demonstration of the procedure and real wounds to practice on and safety measures well explained. Teaching and explaining each step of an operation.

The tutor:participant ratio was good, there was always someone on hand to ask. The knot-tying section was excellent. The materials were very creative and provided excellent 'likeness to the realthing'.



Doctors Academy is an UK-based International Non-Profit Organisation comprising of doctors, dentists and scientists that undertakes a diverse range of educational activities globally. The aim of the Academy is to disseminate information and exchange medical knowledge between professionals from diverse backgrounds working in a variety of healthcare settings. This is achieved by the provision of a number of attendance courses, publishing house, online resources and international events/ competitions.

### Courses (a selection):

### **Undergraduate:**

- Final Year Medicine and Surgical Revision Courses
- Training the Clinical Anatomy Trainer
- Clinical Anatomy as Applied to Trauma and Emergency Medicine
- Surgical Anatomy of Important Operative Procedures
- Future Surgeons: Key Skills (RCSEd delivered)
- Structured Introduction to Surgical Skills

### Postgraduate:

- MRCS Part A
- MRCEM Part A
- MRCS Part B OSCE
- DOHNS: Intensive Revision & OSCE
- Intercollegiate Basic Surgical Skills (RCSEd delivered)
- MRCP PACES Part 2
- FRCS (General Surgery) Exit Exam
- Cadaveric Ultrasound-Guided Musculoskeletal Intervention Course
- Ultrasound-Assisted Botulinum Toxin Injection for Neuromuscular Disorders
- Live Advanced Laparoscopic Colorectal Course



### Forthcoming key events:

- International Medical Summer School Manchester, 1<sup>st</sup> - 5<sup>th</sup> August 2016
- International Academic and Research Conference Manchester, 6th August 2016
- World University Anatomy Challenge Manchester, 5<sup>th</sup> August 2016

#### **Publications**



publications.doctorsacademy.org

### **World Journal of Medical Education & Research**

Peer-reviewed academic journal with ISSN.

No fee to view, read and download articles No subscription charges No submission fees No manuscript processing fee No publishing fee No cost to read, write or publish!

wjmer.co.uk

#### **Online Revision Resources**

DoctorExams consists of 1000s of questions with detailed explanations in MCQ, EMQ, SBA and SAQ formats. Questions are written by the Doctors Academy group of experienced clinicians and clinical academics, with mock exams and feedback on performance included to aid a candidate's focused revision of topics. Based on past exams, these questions are carefully crafted to suit the requirements of undergraduate students & postgraduate trainees undertaking relevant speciality exams.

#### Resources for:

- Medical Students

- General Surgery Exams

- Dental Students

- Plastic Surgery Exams

- International Entrance Exams

- DOHNS Exams

- MRCS Exams

www.doctorexams.co.uk

www.doctorsacademy.org