













## Oxford Orthopaedic Trauma Skills Course 2018

This one-day course was aimed at Foundation Year Doctors and Core Trainees wth an interest in improving their skills in orthopaedic trauma.

### **Learning Objectives**

- o To understand the principles of a trauma call
- o To understand how to perform a tendon repair
- o To understand the concept of external fixators
- o To understand how to prepare for core surgical interviews
- o To understand how to apply an ankle plate
- o To understand how to apply a tendon repair
- o To understand how to prepare for ST3 interviews

#### **Course Information**

Course date: 13th January 2018

Venue: Kadoorie Centre, John Radcliffe

Hospital, Headington.

Attendance: 26 Delegates

Aimed at: Foundation Year Doctors

Core Trainees. Senior medical

students

Course fee: Free

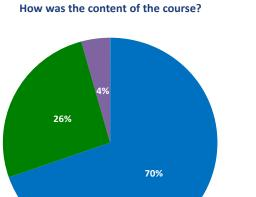


# **Course Programme**

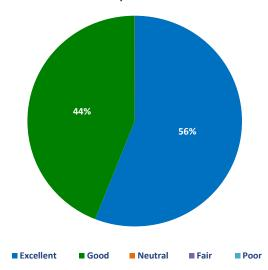
0830 - 0900	Registration
0900 - 0910	Introduction
0915 - 0930	Lecture: Common orthopaedic scenarios – J Pegrum
0935 - 1010	Invited speakers: Oxford Trauma society Mr. Aziz Esat ASIT Mr John Mason

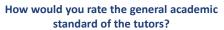
Oxford Trauma society Mr. Aziz Esat
ASIT Mr John Mason
Coffee
Tendon repair
Ankle Plate Fixation
Coffee
DHS
External fixators
Lunch
Casting
Portfolio clinic
Lecture: Trauma scenarios – J.Pegrum
Lecture: How I got into orthopaedics: CST 1 , ST3 – M Vella-Baldacchino, N Rupani

1700 - 1715 Conclusion Feedback Course evaluation









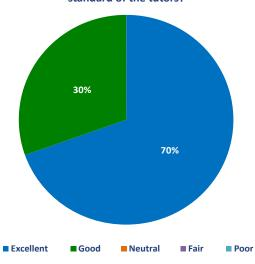
Neutral

■ Fair

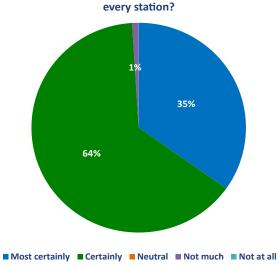
■ Poor

■ Good

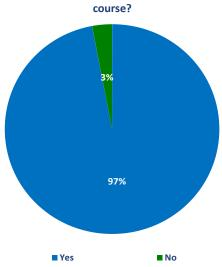
■ Excellent



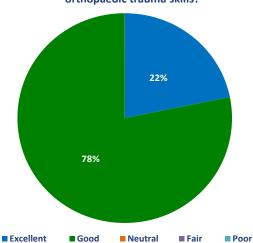
Did you get sufficient time to practice in

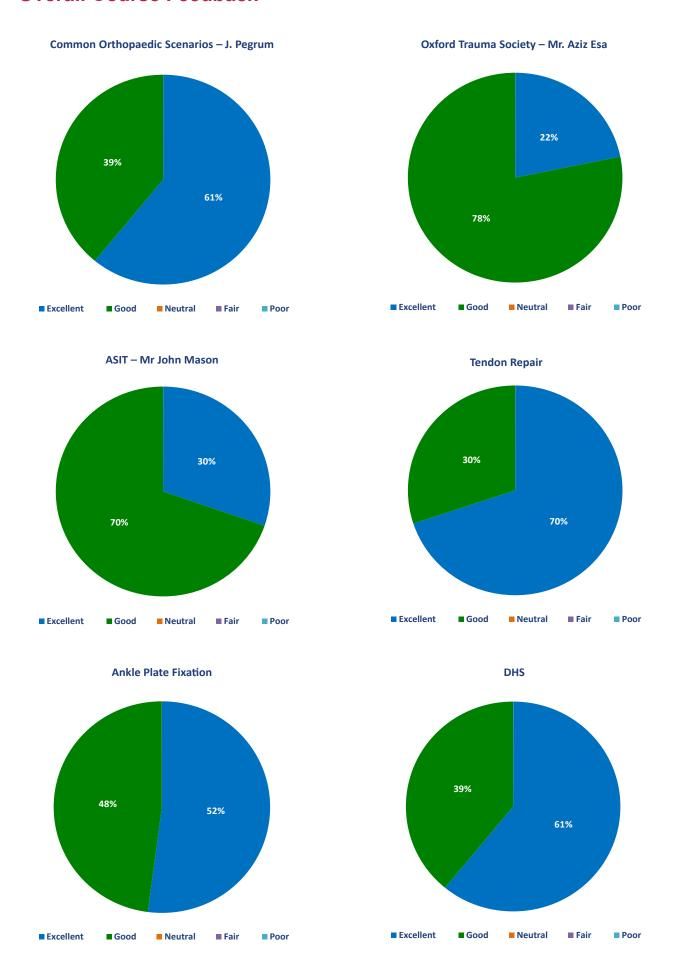


Have you achieved your goals for this



After attending this course how would you grade your current knowledge in orthopaedic trauma skills?





■ Excellent

■ Good

■ Neutral

**■** Fair

■ Poor



■ Excellent

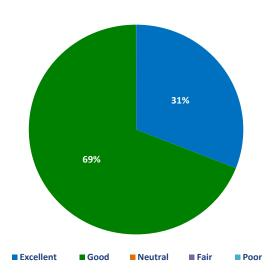
**■** Good

■ Neutral

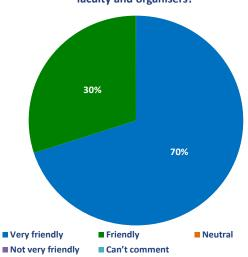
■ Fair

■ Poor

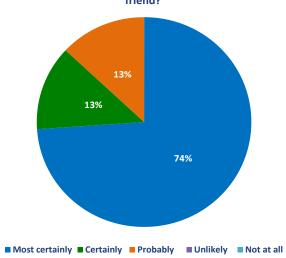




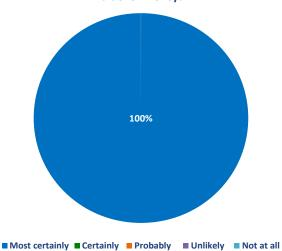
# How was the general friendliness of the faculty and organisers?



# Would you recommend this course to a friend?



# Do you think that this course provided good value for money?



# **Individual Comments**

This course was very well run and of good quality in terms of teaching, presentation and relevance.
JD Norfolk and Norwich University Hospital, Norwich
Excellent.
MC Worthing Hospital, Worthing
Excellent course. I would recommend to others.
XL John Radcliffe Hospital, Oxford
Excellently put together programme. Thoroughly useful and enjoyed.
SB Milton Keynes General Hospital, Milton Keynes
Excellent.
SM St Peter's Hospital, Chertsey
Very good.
RP Stoke Mandeville Hospital, Aylesbury
Very useful course to provide a space to learn and practice safely. Also had the opportunity to get advice from senior colleagues regarding making the best out of applications and orthopaedic careers.
AR Milton Keynes General Hospital, Milton Keynes
Excellent.
MV Addenbrooke's Hospital, Cambridge
Excellent course, really useful guidance for foundation year doctors as we look at applying for CST. Lectures were very interesting as well.
DW Milton Keynes General Hospital, Milton Keynes

## **Individual Comments**

Very good day, skills sessions were tailored to stage of participants.

LC

Stoke Mandeville Hospital, Aylesbury

Very good.

JN

Wexham Park Hospital, Slough

Exceeded expectations - a great course.

AR

Royal Berkshire Hospital, Reading



Doctors Academy is a UK-based International Non-Profit Organisation comprising of doctors, dentists and scientists that undertakes a diverse range of educational activities globally. The aim of the Academy is to disseminate information and exchange medical knowledge between professionals from diverse backgrounds working in a variety of healthcare settings. This is achieved by the provision of a number of attendance courses, publishing house, online resources and international events/ competitions.

### Courses (a selection):

### **Undergraduate:**

- Final Year Medicine and Surgical Revision Courses
- Training the Clinical Anatomy Trainer
- Clinical Anatomy as Applied to Trauma and Emergency Medicine
- Surgical Anatomy of Important Operative Procedures
- Future Surgeons: Key Skills (RCSEd delivered)
- Structured Introduction to Surgical Skills

### Postgraduate:

- MRCS Part A
- MRCEM Part A
- MRCS Part B OSCE
- DOHNS: Intensive Revision & OSCE
- Intercollegiate Basic Surgical Skills (RCSEd delivered)
- MRCP PACES Part 2
- FRCS (General Surgery) Exit Exam
- Cadaveric Ultrasound-Guided Musculoskeletal Intervention Course
- Ultrasound-Assisted Botulinum Toxin Injection for Neuromuscular Disorders
- Live Advanced Laparoscopic Colorectal Course



### Forthcoming key events:

- International Medical Summer School Manchester, 6<sup>th</sup> to 10<sup>th</sup> August 2018
- International Academic and Research Conference Manchester, 11th August 2018
- World University Anatomy Challenge Manchester, 9th and 10th August 2018

### **Publications**



### publications.doctorsacademy.org

### **World Journal of Medical Education & Research**

Peer-reviewed academic journal with ISSN.

No fee to view, read and download articles No subscription charges No submission fees No manuscript processing fee No publishing fee

No cost to read, write or publish! wimer.co.uk

### **Online Revision Resources**

DoctorExams consists of 1000s of questions with detailed explanations in MCQ, EMQ, SBA and SAQ formats. Questions are written by the Doctors Academy group of experienced clinicians and clinical academics, with mock exams and feedback on performance included to aid a candidate's focused revision of topics. Based on past exams, these questions are carefully crafted to suit the requirements of undergraduate students & postgraduate trainees undertaking relevant speciality exams.

#### Resources for:

- Medical Students

- General Surgery Exams

- Dental Students

- Plastic Surgery Exams

- International Entrance Exams

- DOHNS Exams

- MRCS Exams

www.doctorexams.co.uk

www.doctorsacademy.org