

2nd Vascular Ultrasound Skills Course for Surgical Trainees

This one-day interactive course aimed to enhance the attendee's knowledge and clinical skills related to vascular ultrasound pertinent to day-to-day clinical practice. The morning session consisted of interactive discussions, whilst the afternoon session comprised of five practical stations during which the attendee gained valuable hands-on experience in ultrasound techniques that will be applicable in a clinical setting.

The attendee had opportunity to practise ultrasound skills on patients (simulated or real),as well as to visualise the normal vascular anatomy.

Course Information

Venue: Royal Stoke University Hospital,

Stoke-on-Trent

Date: 19th February 2022

Attendance: 16 Delegates

Aimed at: FY2; FY3; CT1; CT2; ST3; ST4;

Trust Grade Doctors; Non-Training Registrars

Course Fee: £125.00



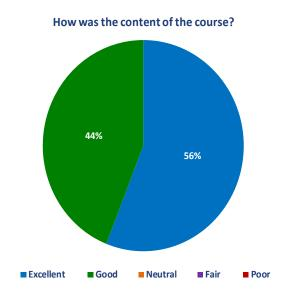
Programme

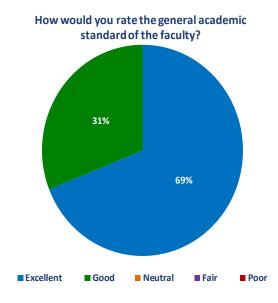
0915 – 0930	Registration
0930 – 0945	Welcome
0945 – 1045	The Physics Behind What You See and Hear Ms Sarah Minshull
1045 – 1115	Veins - What I Need to Look for as a Vascular Surgeon
	Mr Matt Popplewell

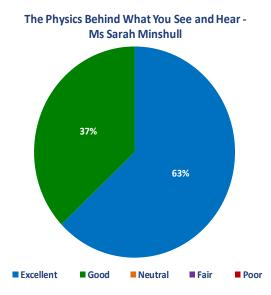
1115 – 1130	Refreshment Break
1130 – 1200	Basic Arteriovenous Assessment for AV Fistula Creation Mr Andrew Schiro
1200 – 1300	Understanding Arterial Doppler/Duplex for Surgical Trainees Dr Norman Qayyum

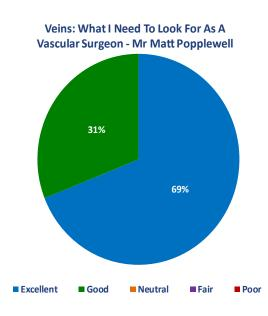
1300 – 1345	Lunch
1345 – 1645	Demonstration and Hands-On Skills - Basic Doppler/ABPI - Venous Ultrasound - Arterial Ultrasound - AVF Assessment
1645 – 1700	- Venous Mapping Q&A Session and Close

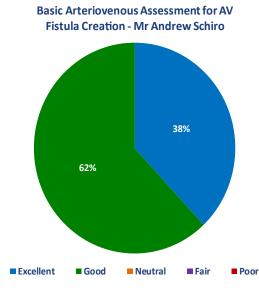
Overall Feedback

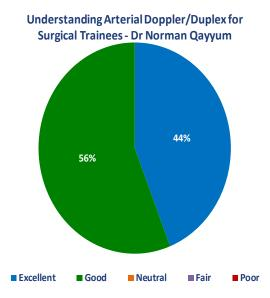








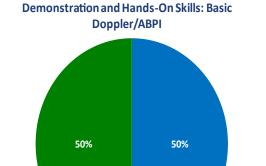




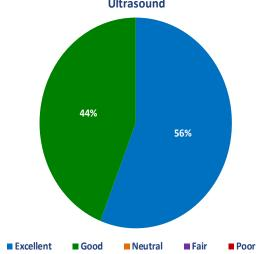
Overall Feedback

■ Excellent

■ Good





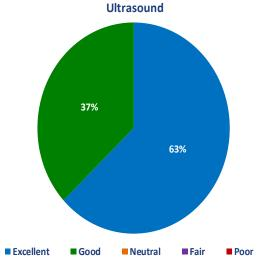




Neutral

■ Fair

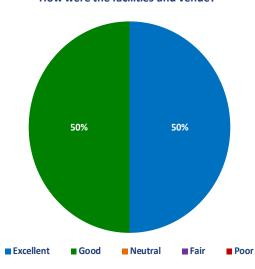
Poor



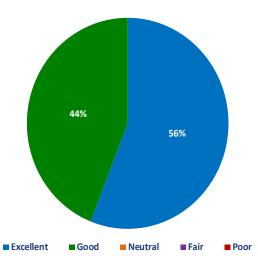
 ${\bf Demonstration}\, {\bf and}\, {\bf Hands\text{-}On}\, {\bf Skills:}\, {\bf AVF}$



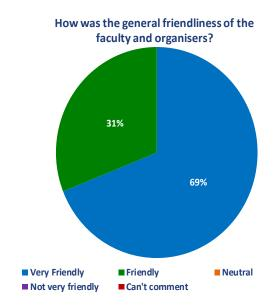
How were the facilities and venue?



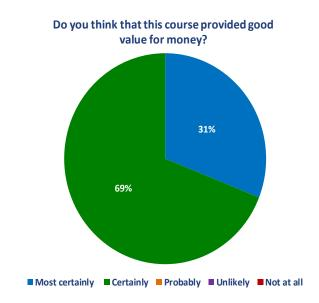
How were the refreshments and lunch?



Overall Feedback







Individual Comments

Very relevant and concise, good hands on exposure and a very tasty lunch. Well run course, logical in its order with good facilities.

ER

Princess Royal Hospital, Orpington, United Kingdom

The course was very well organised, the faculty were very friendly, and the content was really useful. I really enjoyed the course, thank you so much.

TW

University Hospitals Coventry and Warwickshire, Coventry, United Kingdom

Relevant as a foundation doctor, more confident and excited to put the skills into practice.

DG

Royal Albert Edward Infirmary, Wigan, United Kingdom

The course was very well managed and with good content. I was expecting some hands-on US-guided cannulation.

AD

Birmingham Heartlands Hospital, Birmingham, United Kingdom

It was well organised, and of good structure. I enjoyed the day and learnt loads. Thank you.

NK

UHNM. United Kingdom

Very good course for surgeons - aimed at correct level.

EM

University Hospital of Wales, Wales, United Kingdom

Wonderful course.

BA

Queen Elizabeth hospital Birmingham, Birmingham, United Kingdom

well organised, afternoon workshops especially good.

ES

Bristol Royal Infirmary, Bristol, United Kingdom

Good experience.

BA

Queen Elizabeth hospital Birmingham, Birmingham, United Kingdom

www.doctorsacademy.org



Doctors Academy is a UK-based International Non-Profit Organisation comprising of doctors, dentists and scientists that undertakes a diverse range of educational activities globally. The aim of the Academy is to disseminate information and exchange medical knowledge between professionals from diverse backgrounds working in a variety of healthcare settings. This is achieved by the provision of a number of attendance courses, publishing house, online resources and international events / competitions.

Courses (a selection):

Undergraduate:

- Final Year Medicine and Surgical Revision Courses
- Training the Clinical Anatomy Trainer
- Clinical Anatomy as Applied to Trauma and Emergency Medicine
- Surgical Anatomy of Important Operative Procedures
- Future Surgeons: Key Skills (RCSEd delivered)
- Structured Introduction to Surgical Skills

Postgraduate:

- MRCS Part A
- MRCEM Part A
- MRCS Part B OSCE
- DOHNS: Intensive Revision & OSCE
- Intercollegiate Basic Surgical Skills (RCSEd delivered)
- MRCP PACES Part 2
- FRCS (General Surgery) Exit Exam
- Cadaveric Ultrasound-Guided Musculoskeletal Intervention Course
- Ultrasound-Assisted Botulinum Toxin Injection for Neuromuscular Disorders
- Live Advanced Laparoscopic Colorectal Course



Forthcoming key events:

- International Medical Summer School
- International Academic and Research Conference
- World University Anatomy Challenge

Publications



publications.doctorsacademy.org

World Journal of Medical Education & Research

Peer-reviewed academic journal with ISSN.

No fee to view, read and download articles No subscription charges No submission fees No manuscript processing fee No publishing fee No cost to read, write or publish!

wjmer.co.uk

Online Revision Resources

DoctorExams consists of 1000s of questions with detailed explanations in MCQ, EMQ, SBA and SAQ formats. Questions are written by the Doctors Academy group of experienced clinicians and clinical academics, with mock exams and feedback on performance included to aid a candidate's focused revision of topics. Based on past exams, these questions are carefully crafted to suit the requirements of undergraduate students & postgraduate trainees undertaking relevant speciality exams.

Resources for:

- Medical Students

- General Surgery Exams

- Dental Students

- Plastic Surgery Exams

- International Entrance Exams

- DOHNS Exams

- MRCS Exams

www.doctorexams.co.uk

www.doctorsacademy.org